







**Evaluation of Driver Education in South Dakota** 

# Study SD2009-03 Final Report

Prepared by The Government Research Bureau The University of South Dakota 414 East Clark Street Vermillion, SD 57069

# **DISCLAIMER**

The contents of this report, funded in part through grant(s) from the Federal Highway Administration, reflect the views of the authors who are responsible for the facts and accuracy of the data presented herein. The contents do not necessarily reflect the official views or policies of the South Dakota Department of Transportation, the State Transportation Commission or the Federal Highway Administration. This report does not constitute a standard, specification or regulation.

The South Dakota Department of Transportation provides services without regard to race, color, gender, religion, national origin, age or disability, according to the provisions contained in SDCL 20-13, Title VI of the Civil Rights Act of 1964, the Rehabilitation Act of 1973, as amended, the Americans With Disabilities Act of 1990, Executive Order 12898, Federal Actions to Address Environmental Justice in Minority Populations, and Low-Income Populations, 1994. Any person who has questions concerning this policy or who believes he or she has been discriminated against should contact the Department's Civil Rights Office at 605.773.3540.

# **ACKNOWLEDGEMENTS**

This work was performed under the supervision of the SD2009-03 Technical Panel:

Lee Axdahl	SDDPS Highway Safety
Paul Bachand	SD Office of Attorney General
Julie Bolding	SDDOT Office of the Secretary
James Carpenter.	SDDPS Highway Safety
John Foster	SDDOT Office of Research
Deedra Geisinger	SD Department of Education
Diane Hall	SD Safety Council

Barb Hemmelman.	SD Department of Health
Pam Hoepfer	SD Department of Education
David Huft	SDDOT Office of Research
Eric Majeres	Volunteers of America
David Renli	Sioux Empire Safety Village
Hal Rumpca	SDDOT Office of Research
Jane SchrankS	D Department of Public Safety

# TECHNICAL REPORT STANDARD TITLE PAGE

1. Report No. SD2009-03-F	2. Government Accession No.	3. Recipient's Catalog No.	
4. Title and Subtitle		5. Report Date	
Evaluation of Driver Education i	in South Dakota	04/30/2011	
		6. Performing Organization Code	
7. Author(s)		8. Performing Organization Report No.	
Rich Braunstein, Shane A. Nord	yke, Nicholas Benson and		
Douglas Peterson			
9. Performing Organization Name and Address	S	10. Work Unit No.	
Government Research Bureau	HRZ903		
University of South Dakota	1112,03		
414 East Clark Street		11. Contract or Grant No.	
Vermillion, SD 57069		311082	
12. Sponsoring Agency Name and Address		13. Type of Report and Period Covered	
South Dakota Department of Transportation		Final Report	
Office of Research	07/202009 - 04/30/2011		
700 East Broadway Avenue		14. Sponsoring Agency Code	
Pierre, SD 57501-2586			
15 Supplementary Notes	_		

Supplementary Notes

An executive summary is published separately as SD2009-03-X.

16. Abstrac

Currently, South Dakota ranks 47<sup>th</sup> in per capita deaths associated with young driver crashes, of all states in the nation. This research was done to evaluate the current status and effectiveness of driver education and licensing programs generally and, where possible, in South Dakota specifically.

The research evaluated best practices from American states in the areas of driver education and licensing. The research also analyzed original survey data, South Dakota driver history data and national crash statistics to further assess the effectiveness of these programs in the State.

Findings show support for a relationship between driver education, graduated driver licensing and young driver safety. Specifically, a significant and negative correlation was observed between young driver per capita crash rates and state regulation of driver education and licensing programs, where crash rates increased as state requirements decreased. Means tests conducted for the research corroborate these findings, offering further evidence of a significant difference in the driving histories of young drivers who had a record of completing driver education course work and those without such records.

The research identified national driver education best practices. Recommendations include statewide implementation of standardized driver education course curriculum, establishment of measures to monitor student, instructor and course performance, as well as implementation of a rigorous performance evaluation program designed to facilitate the scientific administration of all young driver safety programs in the State.

, <u>, , , , , , , , , , , , , , , , , , </u>				
17. Keywords driver education, graduated driver license		18. Distribution Statement No restrictions. This document is available to		
system, young driver safety, crash rates		the public from the sponsoring agency.		
19. Security Classification (of this report)	20. Security Classifica	ation (of this page)	21. No. of Pages	22. Price
Unclassified	Unclassified		153	

# **TABLE OF CONTENTS**

DISCLA	IMER	II
ACKNO	WLEDGEMENTS	II
TECHN	ICAL REPORT STANDARD TITLE PAGE	III
TABLE	OF CONTENTS	V
LIST O	F TABLES	VII
LIST O	F FIGURES	VII
	OF ACRONYMS	
	EXECUTIVE SUMMARY	
1.1 1.2 1.3 1.4 1.5 1. 1. 1. 1. 1. 2.0	DRIVER EDUCATION AND LICENSING PROGRAM EFFECTIVENESS  NATIONAL BEST PRACTICES IN DRIVER EDUCATION AND LICENSING PROGRAMS  ANALYSIS OF SOUTH DAKOTA DRIVER EDUCATION PROGRAMMING  SOUTH DAKOTA DRIVER EDUCATION PROGRAM HISTORY 1950s-1980s  RECOMMENDATIONS  5.1 Standardize driver education experience of all young drivers in South Dakota  5.2 Increase certification requirements for driver education instructors in South Dakota  5.3 Increase minimum age requirements for permitting, intermediate licensing and full South driver licenses  5.4 Increase restrictions for intermediate and full South Dakota driver licenses  5.5 Create an interagency task force  5.6 Support development of the former South Dakota Driver Education Association  5.7 Regularly evaluate driver education and licensing programs  PROBLEM DESCRIPTION  RESEARCH OBJECTIVES.  DESCRIBE AND COMPARE DRIVER EDUCATION PROGRAMS	122
3.2 3.3 3.4	RECOMMEND CURRICULUM AND INSTRUCTOR CERTIFICATION REQUIREMENTS	6 6
4.0	TASK DESCRIPTIONS	7
4.1 4.2 4.3 4.4 4.5 4.6 4.7 4.8 4.9 4.10 4.11	MEET WITH TECHNICAL PANEL IDENTIFY PERFORMANCE MEASURES REVIEW AND SUMMARIZE EXISTING RESEARCH CONDUCT WEB-BASED SURVEY DOCUMENT AND COMPARE TEACHER CERTIFICATION REQUIREMENTS COMPARE SOUTH DAKOTA WITH NATIONAL BEST PRACTICES MEET WITH TECHNICAL PANEL DEVELOP IMPLEMENTATION PLAN ESTABLISH BASELINE MEASURES PREPARE FINAL REPORT MAKE EXECUTIVE PRESENTATION FINDINGS AND CONCLUSIONS	
5. 5. 5.	OBJECTIVE ONE: DESCRIBE AND COMPARE DRIVER EDUCATION PROGRAMS	10 19 32 33

	5.3.1 New Curriculum Costs	34
	5.3.2 Data Collection and Analysis	35
5.4	OBJECTIVE FOUR: DEVELOP A METHODOLOGY AND DEFINE PERFORMANCE MEASURES	35
5.5	SUMMARY OF CONCLUSIONS	37
6.0	RECOMMENDATIONS	39
6.1	STANDARDIZE THE DRIVER EDUCATION EXPERIENCE OF ALL YOUNG DRIVERS IN SOUTH DAKOT	`A39
6.2	INCREASE CERTIFICATION REQUIREMENTS FOR DRIVER EDUCATION INSTRUCTORS IN SOUTH DA	
6.3	INCREASE MINIMUM AGE REQUIREMENTS FOR PERMITTING, INTERMEDIATE LICENSING AND FUL	
	DAKOTA DRIVER LICENSES	40
6.4	INCREASE RESTRICTIONS FOR INTERMEDIATE AND FULL SOUTH DAKOTA DRIVER LICENSES	40
6.5	CREATE AN INTERAGENCY TASK FORCE	
6.6	SUPPORT DEVELOPMENT OF THE FORMER SOUTH DAKOTA DRIVER EDUCATION ASSOCIATION	41
6.7	REGULARLY EVALUATE DRIVER EDUCATION AND LICENSING PROGRAMS	41
7.0	RESEARCH BENEFITS	44
8.0	REFERENCES	45
APPEN	IDIX A: STATE LICENSING PROVISIONS	47
APPEN	DIX B: STATE DRIVER EDUCATION REQUIREMENTS	51
APPEN	DIX C: STATE DRIVER EDUCATION TEACHER CERTIFICATION	54
APPEN	DIX D: DRIVER EDUCATION INSTRUCTOR SURVEY	57
APPEN	DIX E: DRIVER EDUCATION ADMINISTRATOR SURVEY	63
APPEN	DIX F: YOUNG DRIVER SURVEY	67
APPEN	DIX G: DRIVER EDUCATION INSTRUCTOR SURVEY RESULTS	80
APPEN	DIX H: DRIVER EDUCATION ADMINISTRATOR SURVEY RESULTS	112
APPEN	IDIX I: YOUNG DRIVER SURVEY RESULTS	124

# **LIST OF TABLES**

Table 5-1: GRB Driver History Codes	11
Table 5-2: Group Differences in Young Driver Infraction Histories	13
Table 5-3: Correlations between State Requirements for Driver Education and Per Capita Young	
Driver Fatalities	15
Table 5-4: Outcomes and Provisions for Sample States	17
Table 5-5: Observed Best Practices Nationwide	
Гable 5-6: South Dakota Driver Education and Licensing Concerns	20
Table 5-7: Did the instructor participate in training beyond certification?	21
Table 5-8: South Dakota Driver Education Instructor Open Ended Response Summary Points	22
Table 5-9: Instructor Survey Open-End Responses	
Table 5-10: Curriculum Materials Used by Instructors Surveyed	25
Table 5-11: South Dakota Driver Education Administrator Survey Summary Points	26
Table 5-12: Young Driver Course Recall Items	29
Table 5-13: Years Since Driver Education Was Taken by Hazards of Cell Phone Use	30
Table 5-14: Impact of Experience on Respondent Driving Ability	31
Гable 5-15: South Dakota Driver Education Program History	33
Table 5-16: Recommended Aggregate Measures to be Reported for Young Drivers	36
LIST OF FIGURES	
Figure 5-1: Individual Driver History Distribution	12
Figure 5-2: Last Time Teaching	
Figure 5-3: Years of Teaching Driver Education	21
Figure 5-4 Cost of Driver Education to Individual Students	24
Figure 5-5: Administrator Role in Curriculum Oversight	27
Figure 5-6: Age at Time of Driver Education	28
Figure 5-7: Seriousness Rating by Young Drivers	29

# **TABLE OF ACRONYMS**

Acronym	Definition
ADTSEA	American Driver and Traffic Safety Education Association
BIA	Bureau of Indian Affairs
BIT	Bureau of Information and Telecommunication
DETF	Driver Education Task Force
FARS	Fatal Accident Reporting System
GDL	Graduated Driver Licensing
NHTSA	National Highway Transportation Safety Administration
NIDB	National Institute of Driver Behavior
NSC	National Safety Council
SDDOE	South Dakota Department of Education
SDDOH	South Dakota Department of Health
SDDPS	South Dakota Department of Public Safety
SDDOT	South Dakota Department of Transportation
SDDEA	South Dakota Driver Education Association
SDDLP	South Dakota Driver Licensing Program
SDSC	South Dakota Safety Council
VMT	Vehicle Miles Traveled

# 1.0 EXECUTIVE SUMMARY

This final report addresses the following objectives established in this report titled; "SD2009-03, EVALUATION OF DRIVER EDUCATION IN SOUTH DAKOTA." The research objectives for this project included:

- Describe driver education programs in South Dakota and compare them to best practices in the United States.
- Recommend a driver education curriculum, and instructor certification requirement updates in consideration of best available practices and specific South Dakota needs.
- Identify resources needed to establish and maintain the recommended driver education curriculum and determine the costs and benefits.
- Develop a methodology and define baseline measures for ongoing effectiveness of driver education programs in South Dakota.

To address these objectives, the research completed each of the following tasks:

- Meet with Technical Panel
- Identify Performance Measures
- Review and Summarize Existing Research
- Conduct Web-based Survey
- Document and Compare Teacher Certification Requirements
- Compare South Dakota with National Best Practices
- Analyze South Dakota Crash Records
- Meet with Technical Panel
- Develop Implementation Plan
- Establish Baseline Measures
- Prepare Final Report
- Make Executive Presentation

Specific findings from the research were presented in four sections, tracking each of the research objectives identified for this project. In most instances, it was necessary to break down the main findings sections into subsections to provide maximum detail and readability to the report. In what follows in this executive summary, we present concise summaries to share what was learned in each of our research areas. Summaries of our recommendations are also provided in this summary to make clear the path the researchers believe should be followed to advance South Dakota driver education and licensing practices and improve statewide performance in the young driver safety area.

#### 1.1 Driver Education and Licensing Program Effectiveness

Although the existing research literature does not support the conclusion that driver education activities are an effective means to improve driver safety, we identified a number of areas where the relationship between state driver education and licensing practices were significantly correlated with state crash rates. In particular, we found that the more restrictive a state's licensing procedures were (e.g., higher age required for licensing, more restrictions for intermediate licenses, and stages for graduated licenses) the better their crash rate ranking was. The same was true for driver education practices, where more explicit requirements for driver education programs were correlated with lower crash rates. Further, our research on South Dakota driver histories shows evidence of a positive relationship between driver safety and the successful completion of driver education in the state. More rigorous evaluation is needed to determine whether these initial observations are reliable. To this end,

future research should utilize random assignment of students, map program objectives and components, and engage in planned performance measurement and standardized data collection. Still, the research done here indicated that both driver education and licensing practices can make a difference in the driving record of young drivers in South Dakota.

# 1.2 National Best Practices in Driver Education and Licensing Programs

The current research indicates there has been considerable improvement in the young driver safety area throughout the nation. In particular, advances have been made in driver education curriculum development and the integration of that curriculum into the licensing process in states throughout the US, and (more specifically) in those states that are demographically similar to South Dakota. Additional, considerable advances have been observed in the area of program evaluation beyond those achieved in driver education and licensing approaches.

At the center of potential reforms is the effort to standardize driver education experiences, including the adoption of a statewide curriculum and testing/evaluation instruments. It was also shown that time discounts, where young drivers are offered incentives to take driver education to reduce wait time for licensing and/or early removal of licensing restrictions, are not effective means to improve driver safety. The research literature has shown that delaying young driver access to permits, intermediate and full licenses are negatively correlated with young driver crash rates. Here, a negative correlation means that as age requirements for licensing increase, crash rates decrease.

# 1.3 Analysis of South Dakota Driver Education Programming

The current research demonstrated that South Dakota is doing poorly in terms of per capita young driver crash rates. In this area, South Dakota has the third worst state record for young driver fatalities and fatalities resulting from young driver crashes. Moreover, it was determined that South Dakota has the fewest intermediate licensing provisions and least regulation and oversight of state driver education programs in the nation.

In surveys of driver education instructors and administrators, there was broad support for increasing state oversight and standardization of driver education programs. Both instructors and administrators feel greater access to instructor and student training are needed to improve program outcomes and that greater standardization is similarly needed in the State.

The sample young driver survey conducted for this research showed that although a large majority of young drivers took driver education seriously, most felt that personal and parental instructions were stronger influences on driving behavior than either in-car or classroom activities overseen by driver education instructors.

# 1.4 South Dakota Driver Education Program History 1950s-1980s

Although it was observed that the state of South Dakota currently has little formal engagement in the planning and oversight of driver education programs, the State does have a rich history of engagement in this area. Previous decades experienced state publication of driver education curriculum, standard evaluation methods, and yearly skills trainings for driver education instructors and students.

## 1.5 Recommendations

# 1.5.1 Standardize driver education experience of all young drivers in South Dakota

Our research showed that states requiring driver education have lower crash rates than states that do not require driver education for young drivers. Therefore, we start by recommending that collaborating agencies, in concert with legislative and executive leaders in South Dakota, seek legislation requiring driver education for all young drivers under the age of 18. Further, we recommend that the South Dakota Department of Transportation (SDDOT), the South Dakota Department of Education (SDDOE) and the South Dakota Safety Council (SDSC) administrators work together to adopt a

standardized, nationally recognized curriculum and end-of-course student, instructor, and course evaluations. We believe various interests in the state can be met by adopting the American Driver and Traffic Safety Education Association (ADTSEA) curriculum. In our opinion this would be the best choice because the ADTSEA curriculum can be adapted by driver education instructors who teach outside of the public education system to comply with National Safety Council driver education course requirements. Further, we recommend that the state invite ADTSEA trainers to come to South Dakota to assist with implementation training and technical assistance for driver education instructors and that these training sessions be counted for continuing education credit for certification, as needed.

# 1.5.2 Increase certification requirements for driver education instructors in South Dakota

We recommend that administrators from collaborating agencies/organizations work together to increase the certification requirements for driver education instructors. We believe that three credits of continuing education should be earned for every five years of certification. This will increase the likelihood that driver education instructors in the state of South Dakota have contemporary knowledge and training in the selected curriculum, including curriculum changes that have been advanced by the American Driver and Traffic Safety Education Association (ADTSEA) or other standardized curriculum selected.

# 1.5.3 Increase minimum age requirements for permitting, intermediate licensing and full South Dakota driver licenses

We recommend that SDDOT seek legislation, in concert with legislative and executive leaders in South Dakota, to increase the minimum age at which a young driver can acquire a permit, intermediate and full license. Our research shows that appropriate ages for these driving privileges should be 15 years for a permit, 15 years and 6 months for an intermediate license and 17 for a full license.

#### 1.5.4 Increase restrictions for intermediate and full South Dakota driver licenses

We recommend that SDDOT seek legislation, in concert with legislative and executive leaders in South Dakota, to increase the number of restrictions under South Dakota's intermediate licensing, or GDL system. The additional restrictions on the intermediate license include prohibiting intermediate license holders from driving with more than one teen passenger who is not a family member. We also recommend that South Dakota's intermediate license prohibit the use of cell phones and any texting or communication devices other than those needed for the safe operation of a motor vehicle. Lastly, we recommend that South Dakota's full license prohibit the use of any texting devices during the period of full licensure in the state. This does not include the use of cell phones during full licensing, but would restrict drivers from using the texting features of their cell phones while operating a motor vehicle in the state.

# 1.5.5 Create an interagency task force

We recommend that administrators from collaborating agencies/organizations work together in forming an interagency task force to support ongoing driver education and safety programs. This ongoing task force, referred to here as the Driver Education Task Force (DETF), is essential to the successful attainment of goals laid out in the next two recommendations. For example, it is expected that the DETF could play an important role in the creation of a private association for driver education instructors and for facilitating the data collection and dissemination needs to monitor the effectiveness of driver education programs.

#### 1.5.6 Support development of the former South Dakota Driver Education Association

We recommend that the DETF provide financial and administrative support for the rebuilding of the South Dakota Driver Education Association (SDDEA). SDDEA was once quite active in providing coordination and information exchange benefits to programs that likely improved young driver safety

in the state. We feel strongly that ongoing collaborations between instructors and public agencies will improve information sharing and help develop and implement best practices over time.

# 1.5.7 Regularly evaluate driver education and licensing programs

We recommend that DETF support a long term data management platform for uploading, downloading, and analyzing data for ongoing performance evaluation. DETF should become the repository of data on whether individuals completed driver education, the type of driver education completed, the provider of driver education course work, detailed licensing data, driver history data, crash data, and accident severity data. More generally, DETF should facilitate access to the full range of information associated with young driver safety in the state.

This approach will facilitate effective program evaluation, which requires that data be consistently collected and analyzed in the same manner over time and throughout the state. This is essential to the scientific management of the programs we have recommended here. Without a rigorous approach to ongoing program evaluation, it will not be possible to properly administer driver education or licensing to produce substantial improvements in the state of South Dakota's young driver safety record.

# 2.0 PROBLEM DESCRIPTION

In 2008, 6.1 percent of all South Dakota licensed drivers were between the ages of 14 and 18. They represented 13.0 percent of all drivers involved in crashes and 12.2 percent of drivers involved in fatal crashes. Currently, South Dakota ranks 47<sup>th</sup> in per capita deaths associated with young driver crashes, representing the third worst performance of any state in the nation. It is incumbent upon the state to identify opportunities to reduce the number and severity of young driver crashes.

For some time, the state has been engaged in the study of the causes of motor vehicle crashes. A 2003 South Dakota Department of Transportation (SDDOT) research study, SD2003-15 "Factors Contributing to South Dakota Crash and Fatality Rates" identified "young drivers" as one of six areas that South Dakota should focus on to reduce traffic crashes and fatalities.

The focus on young drivers necessarily brought the current research to ask how driver education is provided in the state. A distinct problem in the South Dakota context is that the state has little means of analyzing the efficacy of current driver education courses. The state does not specify or monitor the driver education curricula offered by the various school districts or private providers. Similarly, the state currently does not evaluate the effectiveness of the driver education programs; therefore performance measures are not uniformly available for program evaluation.

Research was needed to evaluate the status and effectiveness of driver education programs in South Dakota to examine whether graduates of the programs have higher or lower crash and traffic citation rates compared with youth who do not take driver education. Moreover, performance measures must be identified in order for the state to engage in evidence-based administration of programs aimed at improving young driver safety.

April 2011

# 3.0 RESEARCH OBJECTIVES

# 3.1 Describe and compare driver education programs

Describe driver education programs in South Dakota and compare them to best practices in the United States.

Our approach to meet this objective was first to understand what current provisions for driver education exist in South Dakota. We were interested to learn about formal requirements for taking driver education, resources delivered by state and local governments, and outcome measures of existing South Dakota driver education programs. We then expanded our research to include similar information gathering from all 50 states.

In addition to descriptive information on driver education programs, we also reviewed practitioner and academic research to learn more about the goals, approaches, and outcomes of driver education throughout the nation.

We were able to compare South Dakota's current approach to delivering driver education with the best practices observed in other state contexts. We were also able to better understand the relationship between driver education and driver licensing as influences on young driver crash statistics. After a careful review of the potential impact of driver education, we believe that best practices compel a careful review of the contribution licensing procedures can have on young driver crash statistics. Therefore, we expanded this objective to include graduated driver licensing (GDL) approaches.

#### 3.2 Recommend curriculum and instructor certification requirements

Recommend a driver education curriculum, and instructor certification requirement updates in consideration of best available practices and specific South Dakota needs.

Noting best practices across the United States, we were able to identify several areas for probable improvement in young driver safety within South Dakota. These include driver education curriculum and instructor certification, in addition to GDL approaches such as enhanced driver limitations during a restricted license period. Additional recommendations were advanced in the areas of performance evaluation and inter-agency collaboration.

#### 3.3 Identify needed resources

Identify resources needed to establish and maintain the recommended driver education curriculum and determine the costs and benefits.

To the extent possible, we identified costs in implementing a standardized statewide curriculum. We also estimated the cost of improving data collection regarding driver education providers, certification for instructors, course evaluations, student performance, and driver history outcome measures (crash and infraction records).

More difficult was the task of estimating the cost to families, industry, and individuals of altering driver licensing provisions. An accurate assessment of costs in these areas fell outside the scope of this research, but could be added to future research evaluating young driver safety program performance.

#### 3.4 Develop assessment methodology and baseline measures

Develop a methodology and define baseline measures for assessing the ongoing effectiveness of driver education programs in South Dakota.

Our approach was to identify measures consistent with established metrics found in the research literature from educational psychology, highway safety, and private industry research (e.g., AAA and insurance industry). To support this effort we sought to develop a research protocol for gathering baseline program measures and for conducting long-term data gathering for continued evaluation efforts.

# 4.0 TASK DESCRIPTIONS

#### 4.1 Meet with Technical Panel

Meet with the project's technical panel to review the project scope and work plan and make any necessary modifications.

The consultant met with the Technical Panel for SDDOT2009-03 in August 2009 to discuss the project scope and work plan for this study; clarify project questions; and acquire initial direction to begin work on the project.

Meetings were also held with the Technical Panel in October of 2009.

# 4.2 Identify Performance Measures

Recommend performance measures and identify data sources that can be used to evaluate the effectiveness and potential changes to driver education and driver education teacher certification programs in South Dakota and meet with the technical panel to demonstrate the measures and obtain their approval.

Conduct specific literature review focused on performance measurement in driver education and teacher certification. Consult with technical panel experts to identify additional measures not engaged in the literature review.

# 4.3 Review and Summarize Existing Research

Review and summarize existing research concerning driver education programs and driver education teacher certification programs nationwide and use the performance measures identified in task two to recommend the most cost programs and curriculum.

The consultant reviewed all accessible practitioner and academic research literature concerning driver education and graduated licensing programs to assess their effectiveness. Graduated driver licensing procedures where included because of the common practice of associating licensing with completion of specific driver education curriculum requirements throughout the nation and, specifically, within South Dakota.

#### 4.4 Conduct Web-based Survey

In cooperation with the technical panel, the SDDOE, the SDPS, the South Dakota Safety Council, and the SDDOT, develop and implement a Web-based survey instrument that can be used to determine driver education curricula, costs, number of students taught, locations where it is taught, and other questions necessary to ascertain the status of driver education in South Dakota.

The consultant developed three separate Web-based surveys for this project.

The first surveyed young drivers. The sample for this survey included all USD and SDSU students who held a residence hall contract with either institution. The goal was to target current young drivers to examine their experience with driver education and their overall driver history.

The second surveyed driver education instructors. The sample for this survey included all known driver education instructors in South Dakota. Instructor information for this survey was acquired from the South Dakota Department of Education (SDDOE), the South Dakota Safety Council (SDSC) and the Bureau of Indian Affairs (BIA) office in Aberdeen, South Dakota.

The third surveyed driver education program administrators. The sample for this survey included all South Dakota school district superintendents and all South Dakota high school principals. Information was also gathered on administrators from SDSC and BIA to identify a broader range of program administrators in the State.

#### 4.5 Document and Compare Teacher Certification Requirements

Use the approved performance measures and compare the teacher certification requirements for driver education instructors sanctioned by the State and the National Safety Council with the most effective national driver education teacher certification programs and recommend cost effective alternatives that can be implemented in South Dakota.

A full assessment of state and national certification requirement was conducted, including the private sector represented by the National Safety Council. For comparative state analysis, we coded the type of instructor certification requirements on a five-point scale to include in correlations with state young driver crash and crash fatalities statistics acquired from the NHTSA. More detailed comparisons were made between South Dakota and the National Safety Council to provide additional insight into the range of options and optimal conditions for driver instructor teacher certification.

## 4.6 Compare South Dakota with National Best Practices

Use the approved performance measures and compare current driver education requirements in South Dakota with national best practices and other cost effective alternatives and recommend program, legislative, and other changes that can be implemented in South Dakota. The recommendations need to be supported by estimated costs, benefits, resources, timeframes, and potential funding sources.

Research findings and public policies were reviewed to identify best practices from comparable state contexts for potential application in South Dakota This task included the analysis of National Highway Transportation Safety Administration (NHTSA) and South Dakota Department of Public Safety (SDDPS) crash data to better understand the overall context of costs associated with state driver education and licensing practices., The consultant gathered data on state crash and fatality rates, driver education curriculum requirements, driver education teacher certification requirements, and licensing provisions in each of the 50 states. Correlation analysis was used to examine relationships between state education and licensing practices and NHTSA crash statistics. In addition, South Dakota counties were ranked for the instances of per capita crashes from SDDPS data, including ranks of overall crashes, overall fatalities, alcohol-related crashes, and fatalities resulting from alcohol-related crashes. These observations were added to our review of research studies to give a more complete understanding of the young driver safety context in the United States.

#### 4.7 Meet with Technical Panel

Meet with the technical panel and the SDPS Roadway Safety Committee to review and approve the recommendations.

The consultant met with the Technical Panel for SDDOT2009-03 several times in 2010 to discuss preliminary findings and to solicit feedback from Technical Panel members in attendance.

Meetings were held with the Technical Panel in January, March and April of 2010 to make periodic updates and to solicit feedback from the Technical Panel on specific elements of the project.

#### 4.8 Develop Implementation Plan

Develop a plan to implement the recommendations that includes costs, resources, timeframes, and partners and meet with the technical panel to obtain its approval.

Implementation plans are included as part of the research objectives and recommendations elements of this project. Considerable thought was put into effective strategies for implementation, each of which requires collaboration between South Dakota Department of Transportation, South Dakota Department of Education, South Dakota Department of Public Safety, the South Dakota Department of Health, and the South Dakota Safety Council.

Timeframes for implementation are difficult to identify for this project, as most recommendations require specific action from multiple agency commitments that will likely take over a year to develop and are based largely on political considerations beyond the scope of this project. We anticipate the

first year of this effort will focus on the development of an interagency task force and multi-year strategic plan for the task force. In future years, efforts are expected to deliver improved performance measurement capacity and policy reforms designed to reduce the number of young driver fatalities, accidents and infractions.

#### 4.9 Establish Baseline Measures

Establish and document baseline measures for assessing the ongoing effectiveness of driver education programs in South Dakota.

A large portion of the literature review of practical and academic research provided an excellent set of baseline measures for this study. Additional measures to those currently collected in South Dakota were recommended for this task.

In cooperation with the SDPS, a query of crash records was developed that allowed monitoring and analysis of fatal and injury crashes involving 14-18 year old drivers with and without driver education during the period 2006-08. The records included citations issued, young passengers, nighttime driving, safety restraints, alcohol violations, and other data necessary to measure the effectiveness of South Dakota's driver education and GDL programs.

The consultant worked with SDDPS Licensing Program to acquire appropriate data for evaluation. Data was analyzed using independent samples t-tests to examine group differences in driver history for those who had a record of completing driver education and those who did not.

# 4.10 Prepare Final Report

Upon review and approval of the recommendations and implementation plan by the Technical Panel, prepare a final report and executive summary of the research methodology, findings, conclusions, and recommendations.

After receiving detailed feedback and recommendations from the Technical Panel, the GRB crafted a final version of this project report.

#### 4.11 Make Executive Presentation

Make an executive presentation to the SDDOT Research Review Board at the conclusion of the project.

The GRB team made an executive presentation to the SDDOT Research Review Board on April 13, 2010. More presentations, as requested, can be delivered by the GRB to facilitate action planning and policy changes called for in the recommendations section of this report.

# 5.0 FINDINGS AND CONCLUSIONS

# 5.1 Objective One: Describe and Compare Driver Education Programs

# 5.1.1 Driver Education and Licensing Program Effectiveness

There is certainly a mixed record of research on the question of whether driver education programming is effective at creating safer drivers. Early evaluations of driver education programs produced somewhat negative findings, suggesting that young driver education programs are not effective in improving fatality or crash incident rates. (Robertson, 1988; Mayhew et al., 1998; Vernick et al. 1999; Clinton & Lonero, 2006; Mayhew, 2007; Bingham, 2008). From the landmark Dekalb study (Stock, et.al., 1983) to more recent work by Christie (2001), several studies have concluded that no evidence exists to demonstrate that students who complete driver education have fewer crashes or violations than their counterparts who did not take a driver education course (NHSTA, 2009; Vernick, et. al., 1999). Evaluations of post-license driver education programs have largely found similar results (Ker, et. al., 2005; Michael, 2004). In this context, a review of 24 programs, involving more than 300,000 drivers, indicated no evidence that post-license education programs are effective in preventing injuries or crashes (Ker, et. al., 2005).

While reviews of driver education programs for young drivers have been somewhat negative (e.g., Mayhew & Simpson, 1996; Vernick et al., 1999), the existing research does not support the conclusion that all driver education activities are ineffective in improving driver safety. Individual studies have shown driver education to be effective (Christensen, 1994) and there are also numerous methodological concerns for the way many studies have been designed. Some of the challenges to effective research in this area are the lack of valid and reliable program evaluation data and selection bias in sampling procedures where population data is not available. In short, there remains a need for future research that utilizes accepted methods, including random assignment of students and confirmation that students who successfully complete driver education courses have attained program objectives.

Looking at the effectiveness question through a South Dakota lens, there is some indication that important differences exist between those who completed driver education and those who did not. Analysis of data for young drivers up to 24 years old from the South Dakota Driver Licensing Program (SDDLP) provided an important initial insight into the relationship between completing driver education coursework and driver behavior.

A qualifier is needed, however. Unfortunately, records for the successful completion of driver education coursework in South Dakota are limited to individuals who sought an exemption from the State's written driver license exam. The data does not include a valid measure of individuals who completed driver education. In South Dakota, young drivers are offered an exemption if they complete driver education from an SDDOE certified instructor at a South Dakota high school and earn a score of 80 or better on the final course exam. The SDDLP data does not include a record for those who took driver education with a private provider or who did not seek the exemption after successfully completing a course from a state-certified instructor. This limitation in the State's data is reflective of a more general problem we experienced in evaluating driver education and licensing programs in South Dakota. In this report, remedies for incomplete data collection and management are addressed in Section 6.7.

<sup>&</sup>lt;sup>1</sup> In South Dakota, young drivers are offered an exemption if they complete driver education from an SDDOE certified instructor at the SD High School, and earn a score of 80 or better on the final course exam.

<sup>&</sup>lt;sup>2</sup> Additional analysis of the number and percentage of South Dakota young drivers taking driver education is presented in Section 5.1.3 of this report.

Still, the existing SDDLP data provides a good initial look at the effectiveness question. With this data, we were able to compare the driver histories for current young drivers in South Dakota. We were most interested in the group differences for those who took driver education and those who did not. Our expectation was that drivers with a record of completing a driver education course would have better driver histories than those who did not have a record. We should keep in mind that there are likely many individuals in the SDDLP data who are treated as not having completed a driver education course who actually did complete one. Again, this is because the only measure of course completion is the exam exemption data in the SDDLP records. In this context, any differences observed between groups are actually greater than they will appear from this analysis.

The SDDLP data acquired for this research contained driver history data on individuals 24 years old or younger in July 2010. In all, the SDDLP data contained information on 119,690 individual drivers. The variables from the SDDLP data used to analyze driver history included 'driver\_history\_codes,' 'infraction\_accident\_code' and 'accident\_severity.' These variables captured information on whether a driver had one or more infractions on their driving record, the type of infraction or infractions they were cited for, whether the drivers had an accident(s) on their record and the severity of accidents recorded. Though the dataset contained a ranking of the severity of accidents, the severity of infractions was coded by the GRB research team from the number of points assigned to infractions by SDDPS and a review of all non-point generating infractions, such as speeding (SD History Code=SPD) and violation of a restricted license (SD History Code=VRL).

**Table 5-1: GRB Driver History Codes** 

Type of Infraction or Accident	Assigned Value
No Record of Infraction or Accident	0
Minor Infraction	1
Infraction	2
Serious Infraction	3
Minor Accident	4
Accident with Potential Physical Harm	5
Serious Accident with Incapacitating Harm and/or Death	6

Source: SDDPS Licensing Program

With incident and severity measures, the GRB research team was able to create a summary measure of all driver histories from the SDDLP data. This was done by first creating a 7-point driver history scale to rank each incident or, by implication, the absence of an incident (see Table 5-1 above for a list of the assigned values). Once each incident in the dataset was coded, an individual's incident scores were summed to arrive at one value for each driver.

The lowest total incident score in the dataset was zero. Actually, this was also the most frequent score, which is reassuring in that 43.4 percent of young drivers in the dataset had no infraction or accident histories. The highest infraction score was 128. Thankfully, that score was an outlier and had little impact on the distribution. The next highest score was an 89. At that point, numbers begin their path down toward zero. Overall, the mean score was a 4.22, which shows that average case was reasonably low. Clearly, the average score was not the median value. It was far closer to the mode, which was zero. The histogram below shows that with a single tail, the distribution of cases has an expected curve without any flair ups toward the higher end of the distribution (see Figure 5-1). 95.1 percent of cases were within two standard deviations from the mean.

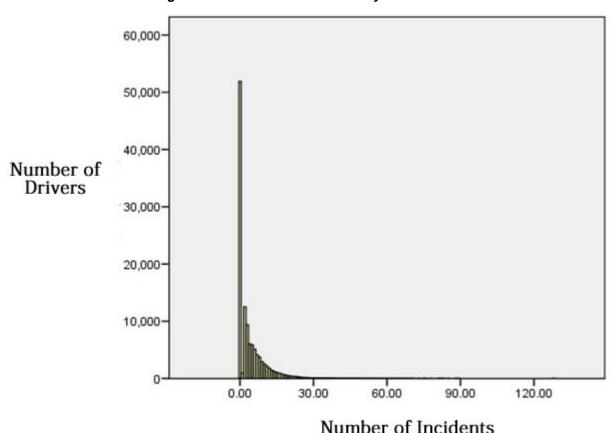


Figure 5-1: Individual Driver History Distribution

Source: SDDPS Licensing Program

Our analysis of group differences between those who had a record of completing driver education and those who did not clearly showed that those who were known to have completed driver education had safer driver behavior histories (see Table 5-2 below). The results from an independent samples means test demonstrate that drivers with records of completing a driver education course had lower overall scores than those without confirmed completion of a driver education course. Again, a lower average driver history score relates to fewer incidents and lower severity scores for infractions and accidents. Put differently, the lower an individual's score is the better the driver safety record is for that individual.

The greatest mean difference resulted where respondents had at least one accident, suggesting that driver education did impact driver safety. This was less the case for respondents with no accidents and at least one infraction. Although the mean difference was smaller for cases without accidents, it is important to note that individuals with a record of completing driver education had lower infraction values than those who did not have a record of completing driver education. Although the SDDLP data does not provide a complete measure of who has taken driver education in the state, this analysis suggests that in South Dakota, driver education is positively related to driver safety. While this may contradict some of the research findings about the effectiveness of driver education programming in the United States, we feel the record of research in this area needs to be supported with more rigorous studies than we have seen to-date.

Table 5-2: Group Differences in Young Driver Infraction Histories

		N	Mean Score	Mean Difference
All Drivers	No record of driver education	80722	4.57	- 1.08**
All Dilvers	Completed driver education	38968	3.49	- 1.06
Drivers with at Least One Accident	No record of driver education	13237	11.36	- 2.35**
	Completed driver education	5482	9.01	- 2.33
Drivers with No	No record of driver education	34619	6.31	0.22**
Accidents and at Least One Infraction	Completed driver education	14462	5.99	- 0.32**

Source: SDDPS Licensing Program

Although graduated driver licensing programs (GDL) were not a focus of this study, the record of research on licensing programs has been clearer. Repeated studies of GDL programs have found them to be effective in reducing crash rates, traffic violations, and fatalities. Pre and post evaluations of Iowa's GDL program, which included a control group, found that the program was effective in reducing crash rates for 14, 16, and 17-year-old drivers. A similar evaluation of New York GDL program found that 16-year-old drivers experienced a significant reduction in serious injuries and fatality rates, but there was no statistically significant difference for 17-year-olds (Zhu, Chu, and Li, 2009).

Since its current GDL program went into effect in 2002, Texas has seen the number of 16- to 19-year-old drivers involved in fatal crashes decline by 32.9 percent (Hedlund, et.al., 2006). This is more than double the decline experienced in other American states employing GDL systems. The nation as a whole has seen an average decline of 15.9 percent since 2002, which shows the clear potential for GDL programs to have a positive impact on driver safety. One of the reasons that GDL has been effective at reducing fatalities is the inclusion of protective restrictions against activities identified as putting young drivers at the most risk. Foss and Goodwin of the Highway Safety Research Center recommend that restrictions prohibiting multiple teen passengers and night driving during intermediate licensing stages effectively reduce crash rates (2003). Other intermediate provisions that have been adopted include driving with family members only, prohibited night driving and cell phone use.

One caution that has been raised about GDL systems is their use of time discounts for meeting certain program requirements. In some graduated licensing systems (including South Dakota's), states have allowed students a "time discount" for completing driver education with the assumption that what they are learning in the education program will provide the same value that extra time under the restrictions of the graduated program would (Mayhew, et.al., 1998). However, this assumption has been shown to be erroneous. The National Safety Council (NSC) does not endorse time discounts for completed initial training. According to the research, time discounts are to be discouraged for successful

<sup>\*</sup> statistically significant at .05 level (2-tailed) \*\* statistically significant at .01 level (2-tailed)

completion of driver education courses. It is also recommended that driver education programs be designed so they are multi-phased and harmonize with the multi-stages of graduated licensing (Mayhew et.al., 1998). Only recently have we begun to see these findings implemented in state driver licensing systems. In 2006 the state of Michigan successfully integrated driver education and driver licensing and the research community is eager to learn what it produces in the way of measurable effects.

# 5.1.2 National Best Practices in Driver Education and Licensing Programs

There is a broad consensus in the research literature that program standardization, where instructors and administrators adopt consistent instruction and evaluation tools, is essential to properly administer driver education programs. No matter what specific content or methods are adopted in an individual state, driver education programs ought to have standardized monitoring, evaluation, auditing and oversight procedures to ensure that every driver education and training program uses a curriculum with written goals and objectives (NHTSA, 2009).

Standardization is also a prerequisite for identifying how students with different cognitive abilities and self-regulation processes interact with instructional approaches (Snow, 1989, 1994; Corno et al., 2002). Ongoing assessment of standardized data provides the opportunity to identify students and programs not achieving established learning objectives. The data proves indispensable in efforts to develop appropriate responses for poor performance as well.

As such, standardization exists as the first and perhaps most fundamental best practice when considering improvements to a state's driver education program. There are, of course, several other examples of how states have progressed in the young driver safety area, including both driver education and graduated licensing systems.

Idaho developed a "pre-driver education" course that addresses driver attitude and behavior issues. This course focuses on group discussions and exercises that emphasize the seriousness of car crashes and the habits that cause them (Street, 2007). Oregon worked with the National Institute of Driver Behavior (NIDB) and American Driver and Traffic Safety Education Association (ADTSEA) to develop a comprehensive risk prevention curriculum. Similar efforts have been undertaken in Montana as well.

As noted above, Texas initiated a thoughtful and effective GDL approach, and introduced Teens in the Driver Seat, a grassroots peer-to-peer program, in 2003. From 2002-2007, Texas experienced a reduction of 32.9 percent in 16- to 19-year-old driver fatalities.

Perhaps the most innovative, and integrated, approach we reviewed was Michigan's segmented approach to its driver education curriculum. This approach integrated driver education and GDL provisions with the second segment of the driver education curriculum implemented after a driving experience is gained. Because this is a relatively new program we do not know its effect on driver safety. Conceptually, we were impressed with its unique and thoughtful provision of a progressive learning approach. The progressive approach, where students make progress toward desired ends in specific and designed stages, is also employed by the National Safety Council (NSC). NSC does not endorse time discounts for completed initial training. In short, the Michigan and NSC approach rests on the belief that young drivers' first exposure to a driver education curriculum should not be their last.

To study national best practices more systematically than the above discussion of anecdotes allows, we gathered a range of data on state crash and fatality rates, driver education curriculum requirements, driver education teacher certification requirements, and licensing provisions in each of the 50 states and the District of Columbia. A series of tables with all state data is offered in Appendix A: State Licensing Provisions. Those tables share several important details of state driver education curriculum requirements, driver education teacher certification requirements, and a state's permitting and licensing requirements.

Several of these state-level factors were correlated with per capita young driver fatal crash rates provided by NHTSA for 2005-2007. The correlation analysis allowed us to examine the relationship between state regulatory measures and the outcome measure of young driver fatalities. Each of the correlations between related state provisions and young driver fatal crash rates were statistically significant and in the expected negative direction. In the following paragraph, we describe what it means for a correlation to be statistically significant and also how to interpret the values of a negative correlation.

To begin, the fact that the correlation between the variables 'minimum permit age' and 'per capita young driver fatal crash rate' was significant means that our observations were not likely the result of chance. The statistical significance of a correlation demonstrates that the findings resulted from a relationship between the variables under study and not some unforeseen factor. The fact that the correlation was negative simply states that the values for the two variables changed in different directions. Here, the values for 'minimum permit age' were going up while the values for 'per capita young driver crash rate' were going down. Put in context, this means that high minimum permit age requirements for young drivers are associated with lower young driver fatal crash rates. Similarly, a negative correlation between the 'number of licensing restrictions on young drivers' and 'per capita young driver fatal crash rate' means that as the number of licensing restrictions goes up we should expect the number of young driver fatal crash rates to go down. Of course, a correlation does not establish a causal relationship between the two variables under study, but it does inform our expectations and, moreover, how the two factors are related. It may be that direct changes in permitting age or licensing restrictions will cause changes in young driver fatal crash rates, but we cannot conclude this from correlation analysis alone.

Table 5-3 below shows that in several regulation areas for young driver safety (minimum permit and intermediate licensing ages, driver education requirements, number of restrictions on intermediate licenses held by young drivers) there are significant and negative correlations between these types of regulations and per capital young driver crash rates. The observed association of the regulations and crash rates challenge us to consider how policy reform might impact the safety of young drivers across the nation. Although the correlation between per capita young driver fatal crashes and the requirements for driver education in each state was the weakest (See Table 5-3), the significance and direction of each correlation suggests that more stringent requirements for driver education may indeed lead to improvements in young driver safety.

Table 5-3: Correlations between State Requirements for Driver Education and Per Capita Young Driver Fatalities.

	Minimum Permit Age	Minimum Intermediate License Age	Minimum Full License Age	Number of Licensing Restrictions on Young Drivers	Type of Driver Education Required	
Per Capita Young Driver Fatal Crashes	552**	539**	392**	472**	288*	
Source: National Highway Traffic Safety Administration (2008)						

\* statistically significant at .05 level (2-tailed) \*\* statistically significant at .01 level (2-tailed)

The moderate to high correlations observed in Table 5-3 show that a substantial amount of variation in young driver crash rank was related to variation in driver education and licensing measures. In other words, when per capita crash rates and types of regulations throughout the nation vary (e.g., from high to low per capita crash rates or from high to low minimum permit age), these factors vary in similar ways. The expected results from these observations are that a change in one would likely bring about a

15

change in the other, though correlation itself is not a measure of causation. We believe the uniform significance, substantial values, and negative direction of these correlations point to a clear relationship between state policies and young driver fatalities. One thing we know for sure is that where state regulations were more substantial, young driver related crash fatalities were lower.

To drill a bit deeper into these relationships, we established a sample of states to compare with South Dakota. The states were chosen for their population and regional demographics, and how the state performed in overall driver safety. In short, we wanted to include states that were like South Dakota in our sample, but we did not want to include poorly performing states as our overall goal in this area of the research was to consider best practices.

The goal was to examine what these states were doing to advance performance in the driver education and licensing areas to assess best practices. For a state to be included in the sample the following criteria had to be met: (1) The state was either a neighbor of South Dakota or has a population density similar to South Dakota,<sup>3</sup> (2) had a minimum licensing age of greater than or equal to 17 and (3) had a 2007 Fatal Accident Reporting System (FARS) fatality rate of no less than 80 percent of the national rate.<sup>4</sup> The logic behind this sampling procedure assumed that we were interested to compare best practices in states that (1) were demographically and regionally similar to South Dakota, (2) had conservative licensing provisions given our observations of the correlation between licensing provisions and young driver safety and (3) were strong performers in the base outcome measure of driver safety—fatality rates per vehicle mile traveled (VMT).

The states in the resulting sample were South Dakota, Iowa, Kansas, Maine, Minnesota, Montana, North Dakota, Nebraska, New Mexico and Wyoming. Of these states, only one (Minnesota) was at the top of the FARS fatality rate indicator. Minnesota ranked within the top 10 of the FARS 50 state ranking. Minnesota, Maine and Nebraska were all within the top 25 of the FARS national ranking, with the remaining states in the sample falling in the bottom ½ of the FARS fatality by VMT national rank. South Dakota was near the bottom of the scale in terms of state FARS fatality rank. Montana was the only state in the sample to do worse than South Dakota in terms of fatality rank.

South Dakota and Wyoming were the only sample states that did not require driver education training as part of the licensing provisions. These states also maintained the shortest permit holding times among the sample of comparable states. While both South Dakota and Wyoming offer incentives for taking driver education, in the form of an exemption for the state written driver test for young drivers who completed driver education, neither state required it. Moreover, South Dakota and Wyoming had the lowest NHSTA young driver fatality rank of all sample states indicating the two states have high young driver and more general fatality rates. While we do not have specific insights into the effect of requiring driver education, it is clear that the sample states with the poor young driver fatality ranks do not require driver education. Each of the other states in the sample either required it for all new drivers or for young drivers under 18 (Minnesota) or under 16 (Montana).

16

<sup>&</sup>lt;sup>3</sup> The United States Census Bureau defines population density as "people per square mile." South Dakota's has a population density of 10.7.

<sup>&</sup>lt;sup>4</sup> Determined by driver fatalities per 100 million vehicle miles traveled (VMT),

Table 5-4: Outcomes and Provisions for Sample States

State	All Drivers Fatality Rate Per 100 million VMT	Young Driver Crash Fatality Rank	Minimum Permit Age	Minimum Permit Holding Time	Is Driver Education Required?	State Administered Driver Education Curriculum
Minnesota	0.89	12	15	6 months	Yes if under 18	Yes
Maine	1.22	27	15	6 months	Yes	Yes
Nebraska	1.32	39	15	None	Yes	Yes
Kansas	1.38	28	14	6 months	Yes	Yes
North Dakota	1.42	37	14	6 months	Yes	Unknown
Iowa	1.43	30	14	6 months	Yes	Yes
New Mexico	1.54	38	15	6 months	Yes	Unknown
Wyoming	1.60	49	15	10 days	no	Unknown
South Dakota	1.62	47	14	3 months (with DE)	No	No
Montana	2.45	42	14yr 6m	6 months	Yes if under 16	Yes

Source: National Highway Traffic Safety Administration (2008)

Similarly, the states with the lowest fatality rates per 100 million vehicle miles traveled and the best young driver fatal crash ranking adopted a state administered driver education course curriculum. In recent years, the American Driver and Traffic Safety Education Association (ADTSEA) driver education and in-car curriculum has been presented as a model for effective driver education courses and has been adopted in full or adapted in many states. Currently there are ADTSEA affiliate organizations using the curriculum in 26 states in the US and over a thousand members using its materials.<sup>5</sup> The reason for the wide-spread use of this curriculum can be found in the substance of its components and supporting materials. The current version of ADTSEA's curriculum packet includes 10 units of study involving about 45 hours of classroom instruction, lesson plans, written materials for each unit, discussion questions, and skill logs for tracking student progress, in-car guide and parent mentor home practice guide to help parents teach driving skills, four instructional DVDs, and series of examination forms. The comprehensive nature of this curriculum packet, its incorporation of material from some of the industry's best texts and the support ADTSEA offers to member organizations training instructors, make this curriculum an attractive option for the state. It is a well-developed and relatively low cost resource for state-wide or individual instructor use and can be supplemented with one of many commonly used textbooks. Examples of books that ADTSEA recommends for use with its curriculum include "Drive Right," tenth edition published by Prentice Hall, the ninth edition of "How to Drive" published by AAA and "Responsible Driving" 2006 edition published by Glenco/McGraw-Hill. It is recommended by ADTSEA that each classroom instructor receive and use a copy of the teacher's edition of one of the textbooks and that each student receive and use a copy of the textbook while in the driver education program. It is also recommended that each instructor and student driver have a copy of the South Dakota Driver Handbook for use in the program. As such, ADTSEA advises a combination of their curriculum, supplemental text books that have been mapped in the "resources" column of the curriculum and the state's driving guide.

<sup>5</sup> Information accessed on the ADTSEA website at http://www.adtsea.org/adtsea/100033.aspx (last accessed on November 9, 2010)

In terms of driver education teacher certification requirements, it seemed that practices were similar among our sample states. Typically, instructors were required to have certification and to complete nine credit hours of driver education instruction coursework. It was unclear from the information available whether recertification was required, though we expect that this should fall under best practices even if few or any of our sample states required recertification. A good model for this comes from the National Safety Council (NSC), which requires driver education instructors to complete a "train the trainers" module for each of the specific classes they will instruct. In this context, driver education instructor preparation is narrowly tailored to the area they will teach to young drivers. This specific match between instructor training and course content readiness ought to be considered among the best practice for all driver education programs. Train the Trainer courses are offered over the course of two days and are taught by an experienced instructor in the subject matter delivered (e.g., defensive driving, Alive at 25, etc.). Further, certified instructors are required to teach in this specific content area two sessions per year in order to maintain their certification to teach in this area.

Little variation exists in the sample states' approach to teacher training and certification. Still, the top four sample states in terms of FARS fatality rank (i.e., Minnesota, Maine, Nebraska and Kansas) distinguished themselves from other sample states by requiring driver education, specific driver education curriculum, longer minimum permit holding time (six months) and, with the exception of Kansas, the highest minimum permit age (15 years for Minnesota, Maine and Nebraska). These differences were obvious in our analysis. Together, the adoption of these four elements constitutes a strong baseline for best practices in driver education and licensing.

To review, the basic elements of best practices include requiring driver education, requiring a standardized driver education curriculum, requiring a minimum of six-month permit holding time prior to accessing a restricted or full license, and an older age requirement for acquiring driving privileges. Each of these elements was supported by the empirical facts considered in our analysis. There are other best practices that we did not have the opportunity to validate empirically. These practices include the scientific management of program data, program planning, and evaluation. Unfortunately, we do not have the information necessary to see how these elements are related to overall system performance, though it seems reasonable to advance the argument that they should certainly be included in any list of best practices in both driver education and licensing administration. Add to these the systematic effort in Michigan to integrate driver education and licensing provisions along with the narrowly tailored instructor training and certification approach of the NSC, and a clear set of best practices emerges. These approaches are presented together in Table 5-5 below.

**Table 5-5: Observed Best Practices Nationwide** 

- 1. Require driver education
- 2. Require standardized driver education curriculum
- 3. Require standardized driver education course evaluation by students
- 4. Require a minimum of six-month permit holding time prior to acquiring a restricted intermediate or unrestricted license
- 5. Minimum age of 17 for acquiring unrestricted driving privileges
- 6. Driver instructor training and certification narrowly tailored to course content instructor is responsible for
- 7. Integrated driver education and licensing procedures
- 8. Scientific management of program data
- 9. Evidence-based program planning and implementation
- 10. Rigorous program evaluation

# 5.1.3 Analysis of South Dakota Driver Education Programming

Our analysis of South Dakota Driver Education Programming begins with an assessment of how many students in the state take driver education and at what cost. Because the state of South Dakota does not maintain data on who took driver education in the state, we had to conduct a survey of school districts. To address these questions, we sampled each school district in the state, including public, private and tribal schools. The sample constituted 20 percent of all districts in the state, and was supplemented by the additions of the two largest districts, Sioux Falls and Rapid City, to ensure the appropriate regional and school size diversity.

The number of students per grade varied in the sample districts from a high of 1603 in the Sioux Falls School District to a low of 8 students per grade in Aberdeen Christian School District. In terms of regional diversity, the districts ended up reflecting the several areas of South Dakota quite well. There were between 3 and 7 districts in each of 6 represented regions of the state (central, east central, north central, west central, north east, south east). In all, there were 30 districts surveyed in this effort, representing 4,053 students per grade in the sample districts, or just over 39 percent of total students in the state.<sup>6</sup>

All responses to the survey were based on the recollection of school district administrators, as there are no centralized records maintained at the school district or state level to confirm administrator responses. Still, we are inclined to accept the administrator's overall estimates that, on average, 70 percent of their combined students take driver education when they reach appropriate age for the course. This means that approximately 2,837 students in the sample districts take driver education each year and 1,216 do not. Furthermore, we learned that the average cost of driver education course within the districts sampled was \$151.00. The cost of driver education course work varied in the sample from a high of \$249.00 in Rapid City School District to a low cost of zero dollars in Hitchcock-Tulare School District.

It is important to calculate these expected costs because more needs to be done in the area of South Dakota driver education to reduce our per-capita young driver crash and fatality rates. Unfortunately, South Dakota ranks among the highest in the nation in per capita young driver crash fatalities. South Dakota ranks 47<sup>th</sup> out of 50 states in this area. This means that South Dakota has the third worst outcome, per capita, in the nation. Based on our correlation analysis in Section 5.1.2 above, we expect this ranking is related to the low age requirements for permits and intermediate licensing practices, as well as the lack of a coordinated plan for development, implementation and administration of driver education in the state. These are not the only explanatory factors at issue here. The fact that South Dakota drivers, and drivers in other rural states with low population density, have higher vehicle miles traveled per year and typically drive those miles at higher average speeds than states with higher population density, suggests a higher risk of young driver fatalities. Still, after careful consideration of driver education program in South Dakota, we know that the state maintains some of the least restrictive laws and regulations governing driver education and licensing in the nation. Moreover, we expect that this is a causal factor in the state's poor performance in the per capita young driver fatality rate. Consider the following observations offered in

Table 5-6 below.

<sup>&</sup>lt;sup>6</sup> Currently, South Dakota has approximately 122,200 students in public schools and another 12,000 in private schools. An estimate of the number of public school students was provided by the South Dakota Department of Education Office of Accreditation and Teacher Quality in May, 2010. An estimate of the number of private school students was provided found online at http://south-dakota.educationbug.org/private-schools/ (last accessed May 9, 2010). When we divide the total number of students expected to be in South Dakota K-12 programs (approximately 134,200) by the number of grades between K and 12<sup>th</sup> grade, we come up with approximately 10,325 students per grade. Our estimate is that the sample constitutes approximately 30 percent of total students (4,053 students represented by sample districts divided by 10,325 total number of state students).

Table 5-6: South Dakota Driver Education and Licensing Concerns

- 1. South Dakota initial permit age is lowest in the US (with 4 other states)
- 2. South Dakota has lowest intermediate license age in the nation (14yr 6m or 14yr 3m with DE)
- 3. South Dakota does not require driver education for young drivers
- 4. South Dakota has lowest full license age in the nation (with 11 other states).
- 5. South Dakota has the least number of qualifications for GDL (with 6 other states)
- 6. South Dakota allows "time discounts" for restricted licensing, which is specifically not recommended in the research literature.
- 7. South Dakota has no regulation or oversight of driver education curriculum
- 8. South Dakota has no specific requirements for driver education instructor preparation beyond number of credits required for certification.
- 9. South Dakota has no continuing education requirement for driver education instructors
- 10. South Dakota has no regulation or oversight of examination instruments for driver education or driver education instructor courses
- 11. South Dakota has no program evaluation process for instructors or young drivers beyond initial training courses for instructors and licensing for drivers

To offer more specific insights from immediate stakeholders in this area we conducted a series of surveys to learn more about the experience of instructors, program administrators, and young drivers in the state. The surveys were designed to elicit insights that would assist the state in considering opportunities for program modification and enhancement.

The results from each of the surveys are reported below.

#### 5.1.3.1 Instructor Survey

As part of our analysis of South Dakota driver education, we conducted a survey of instructors from public school districts and private providers. The sample of instructors for this survey was drawn from data provided to us by the South Dakota Department of Education, the South Dakota Safety Council, and the Bureau of Indian Affairs. Out of the initial sample of 370 instructors developed from these sources, 86 instructors responded to the survey. This was a response rate of 23 percent.

A large majority of instructor respondents (72 percent) had taught driver education in the past year (see Figure 5.2 below). Moreover, respondents had an average of 11.73 years of instructing experience. Here, instructor experience was evenly distributed, with similar numbers of new, experienced, and seasoned teachers participating in the survey (see Figure 5.3 below).

Data indicates that only a small percentage (21 percent) of instructor respondents noted participation in any education or training beyond their initial certification. The fact that 79 percent of instructors took only initial training in this area is cause for concern. It was more likely among the 17 instructors who did participate in some continued education beyond certification that they were instructors in private organizations, not public high school instructors.

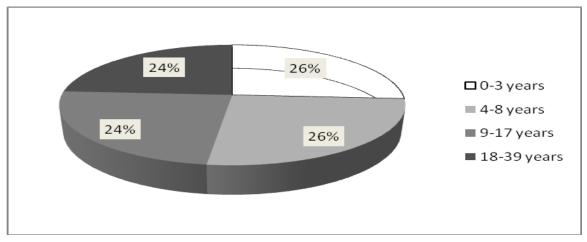
Thave taught within the last year

More than a year but less than three years

It has been over three years since I have taught

Figure 5-2: Last Time Teaching

Figure 5-3: Years of Teaching Driver Education



Source for Figures 5-2 and 5-3: GRB Instructor Survey, Government Research Bureau, 2009.

Table 5-7 below shows a cross tabulation between type of instructor (public or private) and whether the instructor participated in training beyond certification. Note that instructors who taught in private settings were approximately 10 percent more likely to have taken continuing education.

Table 5-7: Did the instructor participate in training beyond certification?

	Not an instructor in public high school	Instructor in public high school		
Continuing Education	6 28.6%	11 18.3%		
None	15 71.4%	49 81.7%		
Source: GRB Instructor Survey, Government Research Bureau, 2009.				

The differences noted in the continuing education record between public high school instructors and private instructors may be a function of certification requirements. We learned that the SDDOE has no

continuing education or training requirements for teachers once they have acquired their initial driver education instructor certification. However, we understand that private providers, like the South Dakota Safety Council, do have continuing education requirements for instructors.

Overall, our survey of instructors showed strong support for improving driver education curriculum oversight and access to additional instructor training. The instructor survey also showed support for increased minimum age requirements and enhanced graduated driver licensing (GDL) provisions for young drivers. The following seven tables provide details on these points from the GRB instructor survey.

Table 5-8 includes breakdowns of instructor types, including those who teach in private settings alone, both public school and private settings, and public school settings alone. Finally, a combined category is offered to share the opinions of all respondents as a single group. A number of responses are offered in a nested table (Table 5-8 below). The titles for each nested table reflect the survey questions instructors responded to.

Table 5-8: South Dakota Driver Education Instructor Open Ended Response Summary Points

Survey Question		Private	Private & Public	Public	Combined
South Dakota should require uniform standards for all driver education programs.	Agree	51%	77%	73%	72%
	Neither Agree Nor Disagree	25%	11%	17%	17%
	Disagree	25%	11%	10%	11%
South Dakota should require a	Agree	50%	89%	69%	69%
standardized classroom curriculum and testing for all driver education programs.	Neither Agree Nor Disagree	13%	0%	19%	16%
	Disagree	38%	11%	11%	15%
South Dakota should require a	Agree	76%	77%	68%	69%
standardized in-car curriculum for all driver education programs.	Neither Agree Nor Disagree	13%	11%	19%	17%
	Disagree	13%	11%	13%	14 %
South Dakota should require	Agree	51%	55%	48%	49%
some sort of continuing education in conjunction with recertification of instructors.	Neither Agree Nor Disagree	25%	22%	31%	30%
	Disagree	25%	22%	21%	21%
	Agree	76%	67%	70%	71%
South Dakota should increase the minimum driving age.	Neither Agree Nor Disagree	0%	22%	10%	10%
	Disagree	26%	11%	20%	19%
South Dakota should consider	Agree	76%	67%	69%	71%
expanding restrictions on the current Graduated Driver Licensing (restricted license) system.	Neither Agree Nor Disagree	13%	22%	15%	15%
	Disagree	13%	11%	15%	14%
Source: GRB Instructor Survey, Government Research Bureau, 2009.					

Some highlights of Table 5-8 responses include an average of 66.3 percent support for increased regulation and standardization in South Dakota driver education. All but one question had a greater than 2/3 majority support for increased regulation of driver education and licensing provisions. Moreover, noted opposition to increased regulation and standardization was quite low among instructors. On average, approximately 15 percent of instructor respondents opposed "doing more."

There were, however, some note differences between the responses of public high school and private instructors. Comparing the categories of 'private' and 'public' uncovered differences in support for the adoption of uniform standards. Although both groups offered majority support for "uniform standards for all driver's education programs" and "standardized classroom curriculum and testing for all driver's education programs," public instructors expressed a much higher degree of support in both of these areas.

It was interesting to note that private instructors' support of increased standardization was lower than public school instructors. In an attempt to explain this seeming inconsistency we talked with the South Dakota Safety Council's (SDSC) principal representative for driver education. In that discussion the concern was raised for whether additional state oversight would conflict with National Safety Council curricular requirements, creating conflict between SDSC and their national governing body. This may explain why some in the private instructor group supported increased state regulation less than those in the public school instructor group.

Another interesting observation from the instructor survey came from the open-ended question asked at the conclusion of the survey. That question asked respondents "in your opinion, what can be done to make the driver education program more effective in South Dakota." A 73 percent majority (N=65) of instructor respondents took the time to share their thoughts. Of these, 85.9 percent of their comments (N=56) pointed to the need for increased access to instructor training and curriculum regulation. This emphasis demonstrates a clear preference for doing something to improve upon the status quo in South Dakota driver education (see Table 5-99 below). Complete responses to this open-ended question, along with a complete run of frequencies for the instructor survey, can be found in Appendix E of this report.

Table 5-9: Instructor Survey Open-End Responses

Categories of Responses	Number of Responses	Percent
Increase accessibility of training (drivers and instructors)	12	18.4%
Improve curriculum and/or regulation of program	44	67.5%
Increase focus on attitudinal factors	2	3.0%
Mixture of above categories	3	4.5%
None of the above	4	6.6%

Source: GRB Instructor Survey. Government Research Bureau, 2009.

The instructor survey showed that there is a rather large range of costs that students pay for driver education in South Dakota. The lowest charge for the program was zero and the highest was \$350. The costs paid by students throughout the state were, however, normally distributed. In simple terms, this means that the range of costs we observed were consistent with what we would expect. Some districts/providers charge more, some less, but most are in the middle of the range. According to the instructors, 68 percent of students pay between \$100 and \$260 for driver education. The average cost of driver education for this sample was \$181. The middle value of the range (\$175) was quite close to

<sup>&</sup>lt;sup>7</sup> This position was communicated by Diane Hall, South Dakota Safety Council in a conversation with Rich Braunstein of the Government Research Bureau on May 4<sup>th</sup>, 2010.

the average or mean value. The histogram in Figure 5-4 shows just how normally the driver education cost to students was in the instructor sample.

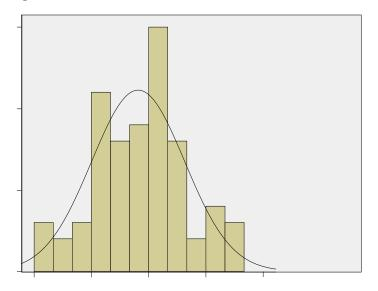


Figure 5-4 Cost of Driver Education to Individual Students

Source: GRB Instructor Survey. Government Research Bureau, 2009.

Above in Section 5.1.3, we reported that the average per-student cost of driver education was \$151.00 per student based on a survey of school districts, with the range of costs varying from a high of \$249.00 to a low cost of zero. Even with the higher average and larger range of costs in the instructor sample, both sources are generally similar and provide a likely estimate of the costs of driver education being charged in the state.

Currently there is a variety of curriculum materials used by 86 driver education instructors surveyed for this research. Also, there is no single curriculum used by a majority of responding instructors, the SDDOT Driver License Manual is used by the greatest percentage of instructors surveyed (see Table 5-10 below). The SDDOT Driver License Manual was used by 22.6 percent of responding instructors and the next most frequently used curriculum materials was *Drive Right* by Prentice Hall (16.4%) and AAA Driver Safety Brochures (11.5%).

Table 5-10: Curriculum Materials Used by Instructors Surveyed

Curriculum Materials Used by Instructors	Number of Responses	Percent
AAA Driver Improvement Program	4	1.92%
AAA Driver Safety Brochures	24	11.54%
AAA How to Drive	9	4.33%
AAA Licensed to Learn	4	1.92%
AAA Responsible Driving	32	15.38%
AAA Teaching your Teens to Drive	7	3.37%
ADTSEA Curriculum	2	0.96%
Drive Right (Prentice Hall)	34	16.35%
Handbook Plus/Today's Handbook Plus	2	0.96%
License to Drive (Alliance for Safe Driving)	6	2.88%
National Safety Council Defensive Driving Program	9	4.33%
TeenSMART	2	0.96%
SDDOT Driver License Manual	47	22.60%
Other	26	12.50%

Source: GRB Instructor Survey. N = 86, Government Research Bureau, 2009.

# 5.1.3.2 Administrator Survey

Administrators who oversee and/or contribute to driver education programs throughout the state were also surveyed in a separate effort directed specifically as administrators. In general, the administrators expressed similar opinions to instructors.

For this analysis, we had data from 48 respondents. Our initial sample of administrators was 205. Responses from 48 of the 205 constituted a 23.4 percent response rate, which was quite close to the response rate for instructors.

As we observed in the instructor survey, administrators showed general support for adopting uniform standards (92.7 percent agreement) and additional certification requirements for instructors (51.2 percent). There was, however, a difference in how administrators felt about increasing the minimum driving age (41.5 percent agreement) and GDL system (31.7 percent), see Appendix H. In all, a majority of administrators did not support increasing licensing requirements, where instructors did (see Table 5-11 below).

**Table 5-11: South Dakota Driver Education Administrator Survey Summary Points** 

	Strongly	Somewhat	Neither Agree	Somewhat	Strongly	Don't Know
	Agree	Agree	Nor Disagree	Disagree	Disagree	or Unsure
South Dakota currently does a good job of regulating driver's education	6	16	8	8	3	0
	14.6%	39.0%	19.5%	19.5%	7.3%	0%
Require continuing education and periodic recertification of instructors	6	15	5	9	5	1
	14.6%	36.6%	12.2%	22.0%	12.2%	2.0%
Driver's education could be effectively taught by qualified instructors who do not possess a teacher's certificate	7	16	4	5	7	2
	17.1%	39.0%	9.8%	12.2%	17.1%	4.9%
Should require uniform standards for all driver's education programs	16	22	2	0	1	0
	39.0%	53.7%	4.9%	0%	2.4%	0%
Should require standardized classroom curriculum and testing for all driver's education programs	11	25	3	1	1	0
	26.8%	61.0%	7.3%	2.4%	2.4%	0%
Should require a standardized in-car curriculum for all driver's education programs	9	24	6	1	1	0
	22.0%	58.5%	14.6%	2.4%	2.4%	0%
Should be required to administer the same state driver written exam	15	22	3	0	1	0
	36.6%	53.7%	7.3%	0%	2.4%	0%
Should increase the minimum driving age	10	7	18	2	4	0
	24.4%	17.1%	43.9%	4.9%	9.8%	0%
Should consider expanding the current Graduated Driver Licensing system	4	9	18	4	4	2
	9.8%	22.0%	43.9%	9.8%	9.8%	4.9%

Source: GRB Administrator Survey. Government Research Bureau, 2009

We also observed that only a minority (29 percent) of the administrators surveyed were engaged in approving curriculum materials provided by instructors. A greater percentage (38 percent) responded that they reviewed curricular material and made recommendations (See Figure 5-5 below).

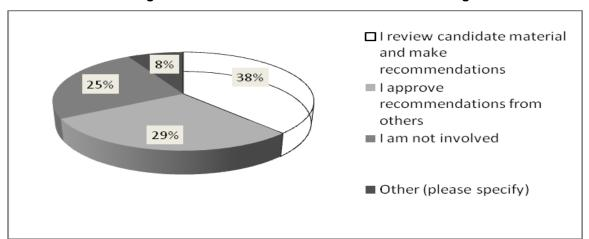


Figure 5-5: Administrator Role in Curriculum Oversight

Source: GRB Administrator Survey. Government Research Bureau, 2009.

Overall, only 24 percent of responding administrators noted that they "regularly collaborate with driver's education instructors or administrators from other locations to coordinate materials and standards." This observation shows that most of the work in curriculum development and evaluation is done by individual instructors. There were, however, several responses to open-ended questions on the administrator survey that showed administrators were engaged in program oversight. These qualitative responses included statements that administrators monitor student grades and student licensing to assess the quality of the driver education program they administer (or share administrative responsibility for). A full set of administrator open-ended question responses is provided in Appendix E: Driver Education Administrator Survey. The content there shows that administrators are engaged, if only at a distance, in the provision of driver education in most contexts throughout the state.

#### 5.1.3.3 Young Driver Survey

The GRB survey of young drivers in South Dakota had 838 respondents. Of these, only 358 respondents held a South Dakota license and had completed driver education in South Dakota. These 358 drivers made up the sample for the analysis of the young driver survey. The other 480 respondents were removed from analysis because they did not have a South Dakota driver license and/or did not take driver education in South Dakota. Focusing only on those respondents licensed in South Dakota who completed driver education in the state, we observed an average age of 18.9 years. The age range for these respondents was between 18- and 22-years-old. There were 239 female respondents (66.8 percent) and 119 male respondents. Respondents had held a drivers license for an average of 4.48 years at the time of the survey.

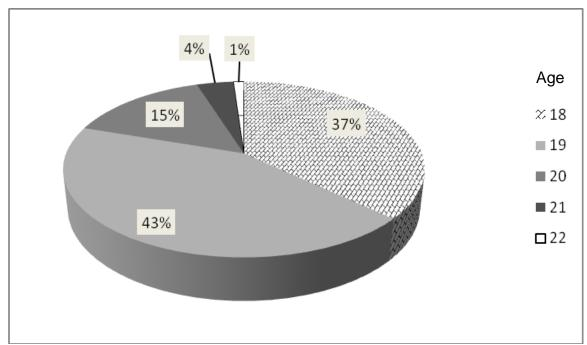


Figure 5-6: Age at Time of Driver Education

Source: GRB Young Driver Survey. Government Research Bureau, 2009.

The majority of the respondents, 79.6 percent (N=285), reported having driving experience prior to taking driver education. Interestingly, 15.9 percent (N=57) reported holding a driver license prior to taking driver education.

A large majority, 83.6 percent (N=299), reported taking driver education seriously or very seriously (see Figure 5-7 below). Participants were also asked if they believed their driver education instructor took delivery of the course seriously. Here, a similarly large majority (88 percent) indicated that their instructor took the course seriously or very seriously.

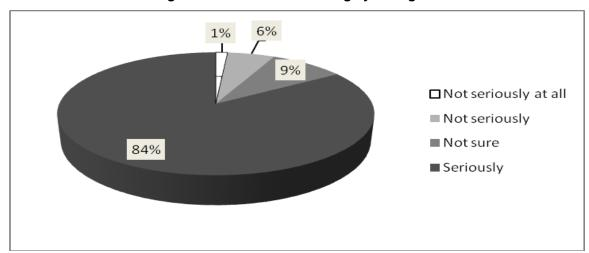


Figure 5-7: Seriousness Rating by Young Drivers

Source: GRB Young Driver Survey. Government Research Bureau, 2009.

Respondents were asked to report on their memory of the topics covered in their driver education courses. Table 5-12 ranks topics that respondents were most certain were included in their driver education course. The mean score indicates the average rating from definitely included (value 5) to definitely not included (value 1).

**Table 5-12: Young Driver Course Recall Items** 

Торіс	N	Percent	Mean Score			
Cooperating with Other Roadway Users	267	74.6%	4.71			
Driving Under Abnormal Road Conditions	263	73.5%	4.66			
Defensive Driving	258	72.1%	4.59			
Alcohol	257	71.8%	4.63			
Using Vision for Vehicle Control	244	68.2%	4.57			
Passenger Influence (peer pressure, distractions, etc.)	241	67.3%	4.60			
Good Habits for Reduced Risk	236	65.9%	4.58			
Driving in Rural Environments	213	59.5%	4.38			
Sleep Deprivation	193	53.9%	4.36			
Driving in Urban Environments	187	52.2%	4.38			
Negotiating Hills and Curves	186	52.0%	4.24			
Protecting Vehicle Occupants	180	50.3%	4.28			
Drugs	172	48.0%	4.19			
Maintaining Vehicle Balance and Traction Control	161	45.0%	4.11			
Hazards of Cell Phone Use	152	42.5%	3.99			
Lifelong Learning of Driving Tasks	133	37.2%	3.98			
Effects of Gravity and Energy of Motion	87	24.3%	3.44			
Source: GRB Young Driver Survey. Government Research Bureau, 2009.						

It is important to note that the results in Table 5-121 do not reflect what topics were actually covered. Similarly, they do not necessarily reflect what the respondents learned in driver education. The results

point to the topics that were most memorable for driver education students and, as such, may have the potential to influence future driver behavior.

An interesting observation was the frequency reported for the "hazards of cell phone use." To begin, respondents ranked this topic quite low, noting little recall of the topic's inclusion in course curricula. However, because the sample includes respondents aged 18-22 years and the average respondent took driver education between 14 and 15 years of age, we expect that the pace at which new technology has emerged created a lag time in the inclusion of this material. In other words it is possible that course content is lags behind the development of new technology. To examine this a bit further, we compared a respondent's recall of the hazards of cell phone use by the number of years since the respondent took driver education. This analysis showed that the more recent students had a stronger recall of this topic in their classes (see Table 5-13), suggesting that it has become a more focused upon topic in the last few years.

Table 5-13: Years Since Driver Education Was Taken by Hazards of Cell Phone Use

Years since driver education	Percentage indicating that "hazards of cell phone use" was definitely part of driver education
rears since univer education	was definitely part of driver education
2	56.3% (N=9)
3	53.8% (N=14)
4	51.6% (N=66)
5	38.5% (N=45)
6	31.8% (N=14)

Source: GRB Young Driver Survey. Government Research Bureau, 2009.

The most informative insights from the young driver survey came from a series of questions asking respondents the degree of impact each of following four factors had on their driving skills:

- 1. Personal experience
- 2. Parental instruction
- 3. In-vehicle driver education
- 4. Classroom driver education

Respondents indicated that personal experience had the greatest impact on *driving skill*, *ability to identify risk factors* and *reaction to abnormal conditions*. Experience with parents was second for each of the previously identified factors (see Table 5-14).

Table 5-14: Impact of Experience on Respondent Driving Ability

Skill	Factor	Rank of Impact on Driving Skills	Mean Rating on 5-point Scale
Improved driving skills	Personal Experience	1	4.67
Improved ability to anticipate and react to abnormal driving conditions	Personal Experience	2	4.61
Improved awareness of risk factors that contribute to unsafe driving practices	Personal Experience	3	4.23
Improved driving skills	Parental Instruction	4	4.14
Improved awareness of risk factors that contribute to unsafe driving practices	Parental Instruction	5	3.94
Improved knowledge of the rules, regulations and laws pertaining to driving	Personal Experience	6	3.93
Improved ability to anticipate and react to abnormal driving conditions	Parental Instruction	7	3.87
Improved knowledge of the rules, regulations and laws pertaining to driving	Parental Instruction	8	3.81
Improved driving skills	In-Vehicle Driver Education	9	3.68
Improved knowledge of the rules, regulations and laws pertaining to driving	Classroom Driver Education	10	3.58
Improved knowledge of the rules, regulations and laws pertaining to driving	In-Vehicle Driver Education	11	3.33
Improved awareness of risk factors that contribute to unsafe driving practices	Classroom Driver Education	12	3.18
Improved awareness of risk factors that contribute to unsafe driving practices	In-Vehicle Driver Education	13	3.15
Improved ability to anticipate and react to abnormal driving conditions	In-Vehicle Driver Education	14	3.03
Improved driving skills	Classroom Driver Education	15	2.79
Improved ability to anticipate and react to abnormal driving	Classroom Driver Education	16	2.57

Source: GRB Young Driver Survey. Government Research Bureau, 2009.

When comparing only the two driver education options (classroom vs. road instruction), classroom instruction was rated as having a greater impact than road instruction for *knowledge of traffic rules* and regulations and the *identification of risk factors*. This was a predicted outcome given that rules and regulations are the focus of classroom instruction and serious risk factors may not present themselves in the actual driving environment. As such, serious risk factors are more commonly discussed hypothetically in the classroom setting. Only in the area of *knowledge of traffic rules and regulations* was driver education rated as having a larger impact than personal experience or parental instruction.

The analysis of young driver survey responses points to a general concern for the effectiveness of current driver education approaches. Here, the term "approaches" is particularly relevant because we are unsure of what approach each of their instructors took. Because there is no standardization or recommended instructional approach, we have little basis to associate young driver responses with specific curriculum or pedagogical approach.

Within the current context, young drivers felt personal and parental engagement were more beneficial to the overall driver education experience than either in-vehicle or classroom instruction. It is possible that in today's media-rich environment that a contemporary curriculum with integrated media and interactive elements (e.g., simulators, web-based training modules) could improve student perceptions of the value of driver education coursework. Similarly, we anticipate that a standardized curriculum and program oversight would assist in the evaluation of specific performance areas, allowing for a more precise estimation of what is (and is not) effective in state-wide driver education efforts.

### 5.1.4 South Dakota Driver Education Program History

The question of standardized curriculum and program engagement at the state level is not new in South Dakota. Though South Dakota does little in this area today, history shows that South Dakota state agencies published driver education curriculum and resource guides for approximately three decades.

Historical research was undertaken to examine past state government involvement in overseeing driver education in South Dakota. The first step was searching through government documents and publication in South Dakota libraries. This search revealed that South Dakota state agencies published a driver education curriculum/resource guide between the 1950s and the 1980s. A private association, the South Dakota Driver Education Association (SDDEA), published monthly newsletters for much of this period as well.

A search for governing statutes and administrative rules undertaken with the assistance of the South Dakota Legislative Research Council turned up no administrative rules or statutes guiding driver education curriculum from the 1970s to the present. Our research, however, continued with interviews with Dr. James Hansen, former state superintendent for the Division of Elementary and Secondary Education; Carol Lingemann, former SDDEA Secretary/Treasurer; and Dennis Johnston, former Director of Driver Education.<sup>8</sup> The interviews and library documents revealed that during the early 1980s and preceding decades, both state government and SDDEA were extensively involved in driver education throughout the state.

The South Dakota Department of Public Instruction, South Dakota Department of Driver Education, and the SDDEA were three principle promoters of driver education. From 1956-1975, the Department of Public Instruction published driver education curriculum guides for South Dakota high schools. The 1970s ushered in changes. The Department of Public Instruction turned into the Department of Education and the post of state superintendent, once an elected office, changed to an appointed office to allow for more control of this office by the executive branch. The Division of Elementary and Secondary Education—now in charge of driver education—focused on instructors and emphasized standard curriculum, publishing driver education resource guides in 1981 and 1982.

The South Dakota Department of Driver Education, in the Department of Education, also faced changes in the late 1970s through the early 1980s. The revamping and reorganization of agencies during Governor Bill Janklow's first administration (1979-1987) phased out the position of director of driver education and moved the Department of Driver Education under the direction of the Division of Elementary and Secondary Education. The priority of driver education shifted to accountability and accreditation. Along with changes in priority, budget reductions and elimination of full-time employees limited the oversight of driver education programs. An attempt to hand over the driver education program to the State Highway Patrol and to Northern State University was unsuccessful, leaving no centralized direction for driver education from state agencies.

<sup>&</sup>lt;sup>8</sup> Telephone conversations with Rich Braunstein and Jared Clay of the Government Research Bureau on March 1<sup>st</sup> and 2<sup>nd</sup>, 2010, in Vermillion, SD.

Outside of state agencies, the SDDEA promoted driver education because its main function was to encourage driver education and safety though community projects. SDDEA also provided information on driver education courses for educators, but in the 1970s, the course offerings dwindled and disappeared. Along with providing in-state activities, SDDEA members attended national conferences, bringing back information on driver education from other states. The Governor's Teenage Safety Conference was an annual two-day conference for instructors. This conference was a pillar of the SDDEA. The first Janklow administration disbanded the annual Governor's Teenage Safety Conference prompting the disbanding of the SDDEA. The changes occurring in government control, government functions, agency focus, and budget reductions instigated a diminished role for centralized control and influence over driver education. Control over driver education decentralized to school districts and individual instructors throughout South Dakota. It is unclear how this decentralization affected young driver safety in the state, but it is clear that contemporary best practices in the nation focus on more, rather than less, centralized role of and coordination by the state.

To summarize, interviews with retired public agents and historical research on public documents present the timeline shown in Table 5-15:

**Table 5-15: South Dakota Driver Education Program History** 

### Mid 1950s until the mid 1980s:

- State government and the South Dakota Driver Education Association (SDDEA) are extensively involved in driver education throughout the state.
- SD Department of Public Instruction and (later) the Division of Elementary and Secondary Education publish standard driver education curriculum and evaluation manuals.
- SDDEA published newsletters for its members (DE instructors).

### Mid 1980's until Present:

- Restructuring in education agencies continue to weaken driver education focus until it was "lost" by the mid 1980s.
- Without agency support, SDDEA dissolved and there are no more statewide publications from agencies or associations.
- South Dakota Legislative Research Council found no administrative rules or statutes guiding driver education curriculum from the 1970s to the present.

### 5.1.5 State's Current Role in Driver Education

It seems the only direct role the State of South Dakota plays in driver education is the Department of Education's Office of Accreditation and Teacher Quality administration of driver education instructor certification requirements. The State requires nine hours of driver education instructor training for initial certification of public education driver education instructors, but beyond that no continued driver education instructor training. Certification for driver education instructors can be maintained through keeping other non-driver education certificates current.

In the public school context, individual driver education instructors are relied upon to provide for their own curriculum materials, evaluation instruments and course evaluations. There is greater oversight at the private South Dakota Safety Council's program, but little state regulation of either public or private instructors.

### 5.2 Objective Two: Recommendations for curriculum and certification updates

Given that the delivery of recommendations was the second objective for this research, we provide only a summary of the type of recommendations the research will advance. More detailed descriptions of the specific recommendations are offered in the recommendations section, Section 6.0, of this report.

33

In general, we recommend the introduction of standardization in curriculum, as well as examination and performance evaluation of driver education programs throughout the state. This begins with the adoption of a standardized requirement that all young drivers take driver education and then the adoption of standard curriculum and examination instruments. A revised statewide program should also include post-course evaluations and program evaluation metrics capable of tracking and improving final outcomes of driver education programs.

We also recommend associated changes in the State's graduated licensing system that will bring South Dakota more in line with other states in the nation. Currently, South Dakota has some of the lowest requirements for obtaining a driver license and we feel strongly that additional licensing provisions are needed to strengthen our young drivers' safety record.

The details of our recommendations for driver education, licensing and performance evaluation can be found in this report within Section 6.0: Recommendations.

## 5.3 Objective Three: Identify Resources Required to Implement Curriculum

#### 5.3.1 New Curriculum Costs

Our first recommendation in Section 6.1 below includes a call to adopt the ADTSEA curriculum. Several states, including all South Dakota neighbors other than North Dakota, have adopted the ADTSEA's standards for driver education, which seems to have an excellent balance of contemporary media, parental engagement modules, and focused in-class and behind the wheel training elements. Currently, Curriculum 2.0 costs \$70 per complete packet (plus shipping). This includes complete DVD, PC and print materials, and training for one person. Further, ADTSEA provides instructor trainings on an expenses-only basis. Thus, if adopted statewide, it would be possible for ADTSEA curriculum experts to travel to South Dakota to train our driver education instructors on best practices to employ when using the ADTSEA curriculum.

If South Dakota adopted this statewide for its current instructors, estimated to be approximately 180 public and private driver education instructors, it would cost approximately \$12,600, which includes 180 complete packets at \$70 per packet. The shipping costs were estimated at \$400 shipping for 180 packets, and three trainings in the first year of implementation is estimated at \$5,000 total for the three training seminars. This brings the full first year costs of ADTSEA curriculum adoption to \$23,000.

Additional costs will come along with the recommendation focused on standardizing the driver education experience of all young drivers in South Dakota. If driver education were to be required for all students, there would be costs on individual families in the state for driver education where in the past this was optional. According to the current research, the average cost for a driver education course in the State is between \$151 (from the school district survey) and \$181 (from the instructor survey). If we accept the higher average from the instructor survey, we expect that the increased cost of requiring driver education would be \$560,557 per year. In most instances, the cost would be borne by individual families. However, we do expect a public subsidy will be required to insure that families who cannot pay the enrollment costs will not be denied access to the coursework.

The estimate of \$560,557 additional cost for driver education programming comes from our previous calculation that there are 10,325 students per grade in South Dakota schools and 30 percent of students not currently taking driver education in the state. When we apply the 30 percent to 10,325 total students we arrive at 3,097 students in need of driver education courses per year, at an average cost of \$181 per student. This results in the estimate of \$560,557 additional per-year costs.

Currently, South Dakota has approximately 180 driver education instructors active in the state. It is estimated that these instructors teach the 7,227 students taking driver education each year (70% of 10,325 total students). This results in each instructor teaching approximately 40 students per year. To meet the additional demand of 3,097 new students per year, we would need to engage another 77 instructors throughout the state. This would bring the total of driver education instructors active in the

state to 257. Similarly, it would raise the estimated cost of ADTSEA (or other) curriculum for the entire state from \$12,600 at the current 70% enrollment level to \$17,990 for future complete enrollment level.

## 5.3.2 Data Collection and Analysis

Another cost is associated with our recommendation in Section 6.7 to build a shared database and dissemination program that can be accessed through a password protected website.

The development of the database is described in detail in sections 6.7 and 5.4 of this report. In short, the data will come from multiple agencies participating in a collaborative task force. The database and evaluation program is expected to require between 200 and 1,000 hours of development, planning and implementation time. Given the expected rate of \$50 per hour charged by the state's Bureau of Information Technology (BIT), we anticipate the site development work will cost approximately \$30,000.

There are essentially four parts to this project, each with their own development costs. First, is the creation of a website or portal for use by the multi-agency task force recommended in Section 6.5 of this report. Second will be the development of a comprehensive database related to the relevant agencies' current database systems. This will insure that information updates are administered efficiently and with minimal impact on agency staff. Next is the design of a user interface for agencies to upload and edit additional information expected by new data requirements identified by this research and future efforts to enhance program evaluation. Finally, the project should develop a series of analytics for stakeholders to generate program evaluation results from the data maintained in this new driver education program evaluation website project. This last piece will be comparable to the analytic tools supported by Google Analytics, which may be an option for BIT to pursue among other third-party analytic tools already available on the web.

### 5.4 Objective Four: Develop a methodology and define performance measures

One of the primary challenges to implementing an effective program evaluation of driver education programs is deciding on appropriate performance measures. Existing research has used driver licensure rates (Vernick et al., 1999), motor vehicle related violations (Vernick et al., 1999), motor vehicle related crashes (Vernick et al., 1999), state rate of teen deaths caused by motor vehicle crashes (Kids Count, 2008), and even self-reported collision rates (Zhao et al., 2005).

It is important that the program evaluation approach developed include end result safety measures as noted above, and also intermediate measures of student, course, and instructor progress. We believe the continued use of NHTSA outcome measures, such as young driver crash and fatality rates are a good approach to assess the performance of our recommendations and one of the clearest assessments of the overall benefits of South Dakota programs in this area. A state measure, if fully reliable, could be used in place of the NHTSA data. The noted outcome measures must be supplemented with rigorous standardized tests for all students and providers in the state. Intermediate evaluations of student test performance, as well as instructor and course effectiveness, are necessary to ensure that students are actually achieving curriculum objectives.

Given that performance measures will come from several agencies, rigorous evaluation will require formalized and ongoing collaboration between public and private agencies. Perhaps the most effective method for advancing this collaboration centers on the data itself. We believe that constructing a shared database with a series of performance analytics that can be accessed through a password-restricted website will enable agencies to monitor program performance and identify weaknesses that may arise in the delivery of these programs. This collaborative effort is also mentioned and described in Sections 5.3.2, 6.5 and 6.7 of this report.

The analytics portion of this data and performance measurement system should focus initially on descriptive reports for young drivers only. The system should key off of driver date of birth so that

only drivers under the age of 24 will be captured. Similarly, the analytics program should default to analysis of data from the past year, though advanced reports should be available with any date range specification supported by the data collection. Once limited by age, the analytics system should be programmed to report frequencies of the aggregate measures shown in Table 5-166.

Table 5-16: Recommended Aggregate Measures to be Reported for Young Drivers

Measure		Definition
Driver Infraction History	Ordinal	Measures requiring the introduction of a 5-point scale for infraction severity, plus a single value for 'no infractions' and a single value for 'missing data.' Severity groups, ranked 1 for the least serious infraction to 5 for the most serious.
Driver Crash History	Ordinal	Measures already exist in SDDPS Driver Licensing Program on 'crash severity,' but will need more complete data entry effort to insure that all crashes have corresponding 'crash severity' records.
Driver Demographic, Age	Interval	
Driver Demographic, Age at Time of First Permit	Interval	
Driver Demographic, Age at Time of First Intermediate License	Interval	
Driver Demographic, Age at Time of First Full License	Interval	
Driver Demographic, County of Residence	Alphanumeric	
Driver Demographic, City of Residence	Alphanumeric	
Driver Education Course Taken	Nominal	Whether driver education was taken
Driver Education Course Provider Type	Nominal	Provider driver took course from (e.g., public high school offering, private instructor, private organizational provider).
Driver Education Course Instructor	Alphanumeric	
Driver Education Course Module(s) Score	Interval	Depending on the curriculum adopted, this would be a single or multiple measure of module score(s). Examples include 'Module One: Rules of the Road," "Module Two: Identifying Risky Behavior," or "Module Three: Response to Practical Scenarios."
Driver Education Course Midterm Exam Score	Interval	Midterm exam score (if used)
Driver Education Course Final Exam Score	Interval	Final exam score
Driver Education Course Effectiveness Score	Ordinal	Student's rating of driver education course on 5-point effectiveness scale (1=extremely ineffective, 2=ineffective, 3=neither ineffective nor effective, 4=effective, 5 = extremely effective)
Driver Education Instructor Effectiveness Score Parents	Ordinal	Parent's rating of driver education instructor on 5-point effectiveness scale (1=extremely ineffective, 2=ineffective, 3=neither ineffective nor effective, 4=effective, 5 = extremely effective).
SDDPS Written Driver License Exam Score	Interval	
SDDPS Behind the Wheel Driver License Exam Score	Interval	

Beyond reporting frequencies, the analytics system should be designed to allow for the study of relationships between fields in the dataset. The study of relationships can be done simply through producing cross-tabulation tables that show the percentage of cases where a relationship between two or more fields are at issue. For example, the system could be programmed to report on the relationship between crash severity and driver education course performance. The reporting tool should be designed to allow for reporting on a range of basic statistics that would assist administrators attempting to better understand how driver education and licensing requirements are associated with important outcomes, such as driver safety and crash severity. An example of this would be comparing the crash histories of those who took driver education with those who did not take driver education. Another example would be comparing final exam scores for students who took driver education from a public high school program with the final exam scores for students who took driver education coursework from a private instructor.

In addition to the analytics of the program developed for this shared database project, it will be necessary to facilitate data downloads for any specified range of data. This will allow for more rigorous analysis of any specific data range if the stakeholder, or third-party analyst hired to conduct evaluation research, needs more information than the analytics program can deliver. The data download interface should be capable of limiting the data by date range, city, county, and driver education provider type. Additional elements of the data could be added if demand exists for additional parameters of downloaded files. Output files should be formatted as tab (or other) delimited files, easily accessed by Excel and professional statistics programs.

All data included in this database and analytics program should be consistently collected and analyzed in the same manner over time. These measures should be subjected to regular evaluation on pre-set intervals. Auditing should occur at least once per year and should be followed by a stakeholder meeting/conference to go over the results of the yearly or bi-annual evaluation.

Initially, the analysis should focus on pre- and post-test evaluations of the reforms approved by the Technical Panel and Research Review Board. In short, adopted reforms should be carefully tested to ensure that they have achieved their desired results and also that they have not produced unintended consequences. This may require evaluation outside the scope of the analytics system set up for ongoing monitoring, as it likely will involve limiting the analysis to the fields currently collected in the pre-reform period. The GRB or another third party research professional may be consulted with to conduct this evaluation, though it is not expected that contracted research will be necessary to monitor the future performance of the driver education system in the post-reform period.

### 5.5 Summary of Conclusions

- Although SD ranks close to the bottom of all states for young driver safety, based on available crash statistics, it is clear from this research that reform of driver education and licensing provisions are capable of producing more positive young driver outcomes. The correlation between state crash rates and driver education and licensing provisions noted in Table 5.3 of this section clearly demonstrate that young driver safety is associated with the type of regulations found in states across the nation. This provides a sense of optimism to those in South Dakota who would like to see the frequency of young driver crashes reduced over time.
- Driver education in SD has not seen any centralized support or oversight in over 30 years. Improvements to programs are wholly reliant upon individual initiative and scant resources available to instructors. Consequently there are no requirements for curriculum and some programs may have changed little in 30 years. It is not uncommon for driver education programs to be centered around passing the SDDPS written drivers exam.
- It has been shown that standardization exists as the first and perhaps most fundamental best practice when considering improvements to a state's driver education program. Based on the research literature, there is broad consensus that program standardization, where instructors

- and administrators adopt consistent instruction and evaluation tools, is essential to properly administer driver education programs (NHTSA, 2009).
- Based on surveys, instructors and administrators overwhelmingly see a need for and broadly support improving the status quo. Analysis of young driver survey responses also point to a general concern for the effectiveness of current driver education approaches.
- In response to concerns, SDDOT was prompted to allocate considerable resources to assess the status of driver education in this state. The outcome of this study raises a number of sensitive issues and difficult questions. We might start by asking if driver education merits additional investment and effort. If a driver education program is worth keeping, then certainly it is worth supporting and improving.
- Repeated studies of graduated driver licensing (GDL) programs have found this to be an effective avenue in reducing crash rates, traffic violations, and fatalities.
- Key to determining performance of driver education programs in South Dakota is correlation
  of crash data with numbers of students who completed driver education as opposed to those
  that did not. Beyond limited SDDLP data, there is currently no reliable means or formal
  process to monitor or measure program/young driver performance in this state. This is a
  weakness in South Dakota practices that should be addressed through program reform and
  systematic program evaluation.

## 6.0 RECOMMENDATIONS

### 6.1 Standardize the driver education experience of all young drivers in South Dakota

Given the findings presented in Section 5.1.2 on national best practices, it is clear that the states in our sample that require driver education have better overall crash rate performance than states that do not require driver education for young drivers (See Table 5.3). Therefore, we recommend that collaborating agencies, in concert with legislative and executive leaders in South Dakota, draft legislation requiring driver education for all young drivers under the age of 18. This would put South Dakota practice in line with similar states in the region and nation that are outperforming South Dakota in this area. Currently, the state's optional approach to driver education puts us in the minority of states that do not require driver education and the costs are too high to avoid this reality any longer. <sup>10</sup>

Further, in an effort to standardize driver education in the state, we recommend that SDDOT work with South Dakota Department of Education (SDDOE) and South Dakota Safety Council (SDSC) administrators to adopt a standardized nationally recognized curriculum. Our research identified the American Driver and Traffic Safety Education Association (ADTSEA) curriculum as a well developed educational approach, integrating contemporary media and design, traditional in-class and behind the wheel training, and standardized testing instruments. We were also impressed with ADTSEA's Parent Mentor Home Practice Guide to integrate parents into the driver education experience of students throughout the state and the fact that ADTSEA will work with member organizations to customize their curriculum in order to meet stakeholder needs. In the South Dakota context, this includes developing the curriculum in such a way that insures that SDSC instructors are able to simultaneously comply with National Safety Council (NSC) and the South Dakota curriculum requirements that may be adopted. Moreover, we recommend that upon adoption of the ADTSEA curriculum, that SDDOT work with other stakeholder agencies to bring in ADTSEA curriculum experts from the association to train South Dakota driver education instructors. The training and technical assistance program of ADTSEA allows for these trips on an expenses-only basis and can share best practices with instructors adopting the curriculum and/or adapting it to their specific needs. Further, we recommend that the state invite ADTSEA trainers to come to South Dakota to assist with implementation training and technical assistance for driver education instructors. These training sessions will be relatively low cost investments in the development of shared understandings of program expectations and best practices for instructors. The trainings are part of the resources provided by ADTSEA, insofar as the association only charges expenses for these site visits, which are largely limited to travel to South Dakota.

Because of the relevance of these trainings to instructor use of the curriculum, and young driver safety more generally, we recommend that SDDOE amend their teacher certification rule to ensure the training sessions count toward continuing education credit requirements.

We further recommend that collaborating agency administrators, along with ADTSEA curriculum developers (if this program is adopted), work to create a standardized end-of-course examination based on the goals and objectives of the driver education program. This should be a required element for all driver education courses and should be separate from the SDDPS driver licensing examination. Similarly, we recommend that collaborating agency administrators work to require a standardized post-course evaluation to be completed by the students and parents to evaluate their experience in the driver education program. This should be aimed at improving the effectiveness of the program and evaluating the curriculum and the instructor on an annual basis.

<sup>&</sup>lt;sup>9</sup> See generally, Table 5-4: Outcomes and Provisions for Sample States.

<sup>&</sup>lt;sup>10</sup> See generally, Appendix A: State Licensing Provisions. Currently, we know of 37 states that require driver education, though a number of these states have age specifications for this requirement.

We anticipate that some of the funding needed to adopt and implement a standardized driver education curriculum can be acquired from federal funding sources. An example could be NHTSA funding through the S.D. Office of Highway Safety. There may be other funds available from SDDOH, SDDOT, SDDPS and other stakeholder agencies at both federal and state level. We recommend that the Driver Education Task Force (DETF, described in Section 6.5 of this report) investigate the issue of cost sharing between agencies to insure that a curriculum is adopted and that it receives the support necessary for successful implementation.

### 6.2 Increase certification requirements for driver education instructors in South Dakota

We recommend that SDDOT work with SDDOE administrators to revised existing SDDOE agency rules to increase the certification requirements for driver education instructors. We believe that three credits of continuing education should be earned for every five years of certification. This will increase the likelihood that driver education instructors in the state of South Dakota have contemporary knowledge and training in the selected curriculum, including curriculum changes that have been advanced by ADTSEA or other standardized curriculum selected. As stated above in 6.1, ADTSEA training will count towards continuing education requirements.

# 6.3 Increase minimum age requirements for permitting, intermediate licensing and full South Dakota driver licenses

We recommend that SDDOT seek legislation, in concert with legislative and executive leaders in South Dakota to, increase the minimum age at which young drivers can acquire a permit. Our research has shown that the permit age is significantly correlated with NHTSA measures of young driver associated fatalities (See Table 5.3). Our recommendation is that the initial permit age in South Dakota be raised from 14 years to 15 years.

Along with this increase in permitting age, we recommend that the successful completion of a driver education course no longer grant young drivers with a permit early access to an intermediate license. Research has shown that "time discounts" are correlated with more negative crash and infractions histories and, as such, we recommend that the current provision that drivers can receive a three month "discount" on access to an intermediate license be removed. The result of this would be all young drivers in South Dakota will have to remain at the permit phase for a minimum of six months.

We recommend that the state of South Dakota increase the minimum age at which young drivers can acquire an intermediate license from 14 years and six months (or three months if driver education is successfully completed) to 15 years and six months for all young drivers. Our research has shown that the intermediate licensing age is significantly correlated with NHTSA measures of young driver associated fatalities and so we recommend pushing back the age young drivers can access an intermediate license as long as is practical. We believe a one year addition to the current system is prudent and will have observable effects on young driver safety in the state.

When applied to full licensing, the one year increase in permitting age and the firm requirement of six months for all permit holders will increase the age at which a young driver can acquire a full license to 17 years. This will give each driver who pursued an initial permit and intermediate license on the established "normal" schedule a minimum of 1.5 years under the intermediate or restricted licensing phase. Young drivers who did not acquire a permit at 15 or an intermediate license at 15 years and six months should be able to access a full license at 17 once they have successfully completed driver education.

### 6.4 Increase restrictions for intermediate and full South Dakota driver licenses

We recommend that SDDOT seek legislation, in concert with legislative and executive leaders in South Dakota, to increase the number of restrictions under South Dakota's intermediate licensing, or GDL system. The specific restrictions we advocate have strong foundations in empirical research observations from around the nation and are clearly a part of best practices in this area.

The additional restrictions on the intermediate license include prohibiting intermediate license holders from driving with more than one teen passenger who is not a family member. We also recommend that South Dakota's intermediate license prohibit the use of cell phones and any texting or communication devises other than those needed for the safe operation of a motor vehicle.

Lastly, we recommend that South Dakota's full license prohibit the use of any texting devices during the period of full licensure in the state. This does not include the use of cell phones during full licensing, but would restrict drivers from using the texting features of their cell phones while operating a motor vehicle in the state.

## 6.5 Create an interagency task force

We recommend that SDDOT work with administrators at SDSC, SDDOE SDDOH and SDDPS to form an interagency task force to support future and ongoing driver education and safety programs.<sup>11</sup>

This ongoing task force, likely to be named and referred to here as the Driver Education Task Force (DETF), is essential to the successful attainment of goals laid out in the next two recommendations. For example, it is expected that the DETF could play an important role in the creation of a private association for driver education instructors (see recommendation 6.6 below) and for facilitating the data collection and dissemination needs to monitor the effectiveness of driver education programs (see recommendation 6.7 below).

### 6.6 Support development of the former South Dakota Driver Education Association

We recommend that officials at collaborating agencies first team up to create the DETF and then assign DETF the task of providing financial and administrative support for the rebuilding of the South Dakota Driver Education Association (SDDEA).

As noted in the above discussion of South Dakota driver education program history, in Section 5.1.4 above, the SDDEA was once quite active in providing coordination and information exchange benefits to programs that likely improved young driver safety in the state. We know that SDDEA worked closely with SDDPS on a yearly skills building conference for instructors. We feel strongly that ongoing collaborations between instructors and public agencies will increase the effectiveness of driver education courses and program outcomes.

Moreover, respondents to the instructor survey for this research requested that a state-wide association be built. Some instructors went through the effort to contact the GRB to speak personally about the value of an organization dedicated to sharing and discussing best practices in this area. We take the history of SDDEA in our state as well as calls from instructors for more training and collaboration opportunities as a clear sign of the need for a renewed SDDEA.

This private association should be funded by DETF, which itself will need funding from stakeholder agencies, understood generally as those agencies who have an interest in transportation safety and, in particular, for young drivers. Potential agencies to solicit for participation and funding include SDDOT, SDDPS, SDDOE and SDDOH.

The mission for SDDEA, once established, should be to share best practices and develop teaching and driving skills that can be used to improve driver education in South Dakota.

## 6.7 Regularly evaluate driver education and licensing programs

We recommend that collaborating agencies first create the DETF and then assign DETF the task of building a highly competent driver education and licensing evaluation program. An evaluation system

Evaluation of Driver Education in South Dakota

<sup>&</sup>lt;sup>11</sup> It may be necessary to include other driver education course providers here. SDSC and SDDOE are included here as the main providers of driver education in the state. There may be other important stakeholders, including individuals who provide courses without an institutional affiliation.

for this area of public policy requires a well-designed data collection strategy as well as rigorous analysis and dissemination efforts

In sections 5.3.2 and 5.4 of the current report, the details for these efforts were described. They include the development of (1) a database (2) password protected website and (3) program evaluation analytics. The three component projects will allow DETF members and administrative and executive officials to generate program outcome measures, identify progress made on specific initiatives and track performance of young driver safety programs over time.

The design will likely be limited to analysis efforts going forward, and will not include complete information for drivers educated or licensed before its creation. The data collection effort should begin with a complete measure of who has completed driver education and who has not. The current data collected by SDDPS is based on requests for driver license exam exemption after the completion of a certified driver education course. It does not identify new drivers who have completed a driver education course but did not seek, or were not offered, the exam exemption.

If our recommendation in Section 6.1 that driver education be required for all young drivers younger than 18 is adopted, this task will be made a good deal easier. Regardless, it is essential to have a reliable measure of who has and has not taken driver education in order to proceed with evaluation of outcome measures of infraction and crash history.

We also recommend that the SDDLP add a measure of the type of provider driver education was taken from (i.e., public school, private organization, private individual). We expect that the best opportunity to collect this information is through the actual license application submitted by those seeking a South Dakota driver's license.

Also, we recommend that SDDPS include a measure of the date of first permit, date of first restricted license, and date of full license. As far as we are aware, the only current measure of licensing captures information for the date of last license, which could include a first, second, third or additional license. It is possible, however, that SDDPS Licensing Program does maintain date of first license but that we did not receive it as part of this study.

It would be valuable to also have more complete crash severity data. Current data has a greater number of crash records in the driver history field than values for corresponding crash severity field, meaning that there are missing values for several crashes in the current data. We understand that this is a measure taken in the field by law enforcement officers and expect that record completion rates could be increased through training or directive within law enforcement organizations.

There is also information that we recommend SDDOT work with SDSC and SDDOE to collect. There are a number of measures that would make the performance review of driver education more precise. These include, but are not limited to: (1) Where the driver education course was taught; (2) test scores on modules, midterm and final examinations; (3) course evaluation scores from students; and (4) course evaluation scores from parents. This same set of data should also be collected from private providers.

Finally, we recommend that DETF support a long term data management platform for reporting, downloading, and evaluating associated data for ongoing evaluation. The agencies interested in performance evaluation in the young driver safety area should participate in the collaborative database project described here and in Section 5.4 above. Access to this data will provide direct and easily conducted performance evaluation of basic young driver safety questions. Examples of the types of questions this data could answer include whether changes in course delivery correlate with changes in driver history, whether programs ought to be continued based on their observed impact on driver history and, in the more general sense, the basic question of whether a carefully designed and implemented driver education program has an effect on young driver safety.

The data program recommended here will allow the state of South Dakota to consistently collect and analyze information from across the state to study regional variations, where present, in per capita

driver safety. This type of drill down analysis, made easily available through a developed web-based analytics software program, is essential to the scientific management of driver education and licensing. To be clear, we feel a more rigorous program evaluation approach in South Dakota is necessary to effectively administer driver education or licensing programs in the state. Our recommendations here are each designed to contribute to an overarching goal to substantially improve young driver safety in the South Dakota and feel strongly that, if adopted, the recommendations here will have an observable impact on the improvements we seek.

### 7.0 RESEARCH BENEFITS

The primary benefit of this research will be realized through observed reductions in the frequency and severity of young driver crashes in South Dakota over the next decade, and beyond. Though costs of the project vary the focus on improving driver safety is singular.

Through this research, we have learned a great deal about the potential of carefully crafted driver education programs to be effective at improving young driver safety. We are aware of several innovative approaches practiced in other rural states and have a great number of approaches to implement in our own effort to reduce young driver crashes and crash severity. Ultimately, we will be able to carefully track changes in driver history once we implement all or some of the recommendations made here. Only with a corresponding impact of reduced crashes, infractions, and the severity of both will we be able to realize the actual benefits of this project.

With such a clear focus on life-safety concerns it is difficult to estimate the financial value of this project. Some obvious concerns for the potential financial value of the project include the capacity of would-have-been young driver crash victims to continue to be productive members of our community. It is perhaps beyond the scope of this project to assess the financial value of each life saved by more rigorous instruction and policy planning in the driver education and licensing areas. It is important to note, however, that the costs of those lives lost to young driver fatal crashes do have financial implications for a state attempting to keep human capital within the state and fully engaged in personal and communal development. Similarly, the cost of temporary incapacitation has a negative impact on disability compensation funds, employer productivity, as well as general savings and investments for public and private interests. These are costs that can be avoided through improved driver safety practices and performance. Thus the benefit of this project is likely to be found in the avoidance of cost, understood in both financial and human terms.

### 8.0 REFERENCES

Bandura, A. (1997). Self-efficacy: The exercise of control. New York: W. J. Freeman.

Burns, P. C., & Wilde, G. J. S. (1995). Risk taking in male taxi drivers: Relationships among personality, observational data and driver records. Personality and Individual Differences, 18, 267-78.

Catchpole, J., Cairney, P. & Macdonald, W. (1994). Why are young drivers over-represented in traffic accidents? Special Report No. 50. Vermont South, Victoria.: Australian Road Research Board.

Chandraratna, S., Stamatiadis, N., & Stromberg, A. (2005). Potential crash involvement of young novice drivers with previous crash and citation records. Transportation Research Record: Journal of the Transportation Research Board, 1937, 1-6.

Chandraratna, S., Stamatiadis, N., & Stromberg, A. (2006). Crash involvement of drivers with multiple crashes. Accident Analysis and Prevention, 38, 532-41.

Colin, T.J. ed. 2005. "Teen driving: Should states impose tougher restrictions?" CQ Researcher 15:1.Congdon, P. (1999). VicRoads Hazard perception test, can it predict accidents?

Camberwell, Victoria: Australian Council for Educational Research (ACER).

Fisher, D., Laurie, N., Glaser, R., Connerney, K., Pollatsek, A., Duffy, S., et al. (2002). Use of a Fixed-Base Driving Simulator to Evaluate the Effects of Experience and PC-Based Risk Awareness Training on Drivers' Decisions. *Human Factors*, 44, 287.

Gregersen, N. P. (1997). Evaluation of 16-years age limit for Driver training. First report

Report No. 418A. Linkoping, Sweden: VTI (Swedish National Road & Transport Research Institute).

Hedlund, James, Shults, Ruth A., Compton, Richard (2006). "Graduated driver licensing and teenage driver research in 2006." *Journal of Safety Research*, 37, 2, 107-121.

Henk, R. H. & Fette, B. (2009) After GDL, what's next? The role of peer influence in reducing car crashes among young drivers. Texas Transportation Institute.

Highway Safety Center. (2002). Traffic safety education life-long learning process: Recommendations on the delivery of driver education-revised. Indiana, PA: Indiana University of Pennsylvania.

Hirsch, P. & Maag, U. (2001). Challenges in screening for high-risk adolescent drivers. *In Proceedings of the Canadian Multidisciplinary Road Safety Conference XII, June 10-13*, London, On: Canada.

Iverson, H., & Rundmo, T. (2002). Personality, risky driving and accident involvement among Norwegian drivers. *Personality and Individual Differences*, *33*, 1251-1263.

Lynam, D. (1995). Prospects of improving driver training in Europe. In H. S. Simpson (Ed.), New to the Road: Reducing the Risks for Young Motorists. Proceedings of the First Annual International Conference of the Youth Enhancement Service, June 8-11, 1995. (pp121-126). Los Angeles: University of California.

Maag, U., Laberge-Nadeau, C., Desjardins, D., Messier, S., & Morin, I. (2001). Three year injury crash records of new licensees with suspensions or invalidity periods lasting 90 days or more. *Annual Proceedings of the Association for the Advancement of Automotive Medicine*, 45, 387-401.

Mayhew, D. M., & Simpson, H. M. (1996). *Effectiveness and role of driver education and training in a graduated system*. Ottawa, Canada: Traffic Injury Research Foundation.

Mayhew, D.R., Simpson H. M., Williams, A.F., Ferguson, S.A. 1998. *Effectiveness and role of driver education and training in a graduated licensing system*. Journal of Public Health Policy 19:1.

McKenna, F. & Crick, J. L. (1992). *Hazard perception in drivers: A methodology for testing and training*. Contractor Report No. CR 3131. Crowthorne, UK: Transport Research Laboratory.

National Highway Traffic Safety Administration (2008). "National Overview of Driver Education" Located at http://nhtsa.gov/portal/site/nhtsa/menuitem.cd18639c9dadbabbbf30811060008a0c/ (last accessed May 2010).

Neisser, U., Boodoo, G., Bouchard, T., Boykin, A., Brody, N., Ceci, S., et al. (1996). Intelligence: Knowns and Unknowns. *American Psychologist*, *51*(2), 77-101.

Peck, R. C. (2006). Novice driver training effectiveness evaluation. In *Driver Education; the path ahead*. Washington, DC: Transportation Research Board Circular (No. E-C101).

Quick, P. & Bailey, L. (2007). *Improving motor vehicle crash reporting on nine South Dakota Indian reservations*. Final Report No. SD2005-14-F. Fairfax, VA: ICF International, Inc.

Ritzer, G. (2000). The McDonaldization of society: New century edition. Thousand Oaks, CA: Pine Forge Press.

Schwarz, N., & Bohner, G. (1996). Feelings and their motivational implications: Moods and the action sequence. In P. M. Gollwitzer and J. A. Bargh (Eds.), *The psychology of action: Linking cognition and motivation to behavior* (pp. 119-145). New York: Guilford Press.

Snow, R. E. (1989). Cognitive-conative aptitude interactions in learning. In R. Kanfer, P. L. Ackerman, & R Cudeck (Eds.), *Abilities, motivation and methodology* (pp. 435-474). Hillsdale, NJ: Lawrence Erlbaum Associates, Inc.

Snow, R. E. (1994). Abilities in academic tasks. In R. J. Sternberg & R. K. Wagner (Eds.), *Mind in context: Interactionist perspectives on human intelligence* (pp. 3-37). Cambridge, MA: Cambridge University Press.

Snow, R. E., Corno, L., & Jackson, D. N., III. (1996). Individual differences in affective and conative functions. In D. C. Berliner & R. C. Calfee (Eds.), *Handbook of educational psychology* (pp. 243-308). New York: Simon & Schuster.

Street, B. (2007). Teton Middle School pre driver education course. Centerline: Idaho Traffic *Safety Education Journal*, 2, 7-8.

Tillman, W. A., & Hobb, G. E. (1949). The accident-prone automobile driver. *American Journal of Psychiatry*, 106, 321-331.

Vernick, J. D., Li, G., Ogaitis, S., MacKenzie, E. J., Baker, S. P., & Gielen, A. C. (1999). Effects of high school driver education on motor vehicle crashes, violations, and licensure. *American Journal of Preventive Medicine*, 16, 40-46.

West, R. & Hall, J. (1998). *Accident liability of novice drivers*. Report No. 295 prepared for Department of the Environment, Transport and the Regions. Crowthorne, UK: Transport Research Laboratory.

Woolley, J. (2000). *In-car driver Training at High schools: A Literature Review*. Report No. 6/2000. Adelaide, Australia: Transport SA.

Zhao, J., Mann, R., Chipman, M., Adlaf, E., Studuto, G. & Smart, R. The impact of driver education on self reported collisions among young drivers with a graduated license. "Accident Analysis and Prevention 38:1, 35-42.

Zimmerman, B.J., (2008). Investigating self-regulation and motivation: Historical background, methodological developments, and future prospects. *American Educational Research Journal*, 45, 166-183.

# **Appendix A: State Licensing Provisions**

State	Minimum Permit Age	Minimum Holding Period	Minimum Intermediate License Age	Parent Guardian Practice	Nighttime Restrictions	Passenger Restrictions	Minimum Age Restrictions Lifted
Alabama	15	6 months	16	None with DE, 30 hours otherwise	12am-6am	No more than 4 including parents	16yr 6m
Alaska	15	6 months	16	40 hours, 10 at night	1am-5am	None under 21 except siblings	18
Arizona	15yr 7m	5 months	None	None with DE, otherwise 25 hours with 5 at night	None	With permit, must be with licensed driver	16
Arkansas	14	6 months	None	None	None	No restriction	18
California	15yr 6m	6 months	16	50 hours with 10 at night	12am-5am	No passengers under 20 for first 6 months, excluding family	18
Colorado	15	12 months	16	50 hours with 10 at night	12am-5am	None for first 6 months; then up to 1	17
Connecticut	16	6 months; 4 months with DE	16yr 4m	Up to 20 hours	12am-5am	None for first 6 months excluding parents	18
Delaware	15yr 10m	6 months	16yr 4m	None	10pm-6am	Up to 2	16yr 10m
District of Columbia	16	6 months	16yr 6m	40 hours in permit stage, 10 at night in intermediate stage	Varies by month; 11pm-6am	None for first 6 months; then up to 2	18
Florida	15	12 months	16	50 hours with 10 at night	11pm-6am for 16 year olds; 1am- 5am for 17 year olds	No restriction	18
Georgia	15	12 months	16	20 hours with 6 at night with DE; otherwise 40 hours with 6 at night	12am-6am	None for first 6 months; then no more than 3 under 21	18
Hawaii	15yr 6m	6 months	16	None	11pm-5am	No more than 1 excluding household	17
Idaho	14yr 6m	4 months	15	50 hours with 10 at night	Sunset to sunrise	No restriction	16
Illinois	15	3 months	16	25	11pm-6am (Sun-Fri) & 12pm-5am (Sat-Sun)	No more than 1 under age 20 for first 6 months	18

State	Minimum Permit Age	Minimum Holding Period	Minimum Intermediate License Age	Parent Guardian Practice	Nighttime Restrictions	Passenger Restrictions	Minimum Age Restrictions Lifted
Indiana	15	2 months	16yr 1m	None	11pm-5am (Sun-Fri) & 1am-5am (Sat-Sun)	None for first 90 days	18
Iowa	14	6 months	16	20 hours with 2 at night	10pm-6am	No restriction	17
Kansas	14	6 months	None	25 before age 16 with 10 at night	None	No restriction	16
Kentucky	16	6 months	None	None	12am-6am	No restriction	18
Louisiana	15	3 months	16	None	11pm-5am	1 licensed adult in permit stage only	17
Maine	15	6 months	16	35 hours with 5 at night	12am-5am	None for first 180 days	16 with DE
Maryland	15yr 9m	6 months	16yr 3m	60 hours with ten at night	12am-5am	None under age 18 for first 5 months	17yr 9m
Massachusetts	16	6 months	16yr 6m	12 hours; 6 hours of observation	12am-5am	None under 18 for first 6 months	18
Michigan	14yr 9m	6 months	16	Level 1: 30 hours with 10 at night Level 2: 50 hours with 10 at night	12am-5am	No restriction	18
Minnesota	15	6 months	16	50 hours with 10 at night	None	No restriction	17
Mississippi	14 (if in DE) 15 if not	6 months	14 or 15, 6 months	None	10pm-6am	No restriction	16
Missouri	15	6 months	16	20 hours with 2 at night	1am-5am	No restriction	18
Montana	14yr 6m	6 months	15	50 hours with 10 at night	11pm-5am	Up to 1 under age 18 for first 6 months; then up to 3	16
Nebraska	15	None	16	50 hours; none with DE	12am-6am	No restriction	17
Nevada	15yr 6m	90 days	15yr 9m	50 hours with 10 at night; if DE is not offered within 30 mile radius—100 hours	10pm-5am	None under 18 for first 90 days	16
New Hampshire	15yr 6m	None	16	20 hours	1am-5am	Up to 1 under age 25 for first 6 months	17yr 1m

State	Minimum Permit Age	Minimum Holding Period	Minimum Intermediate License Age	Parent Guardian Practice	Nighttime Restrictions	Passenger Restrictions	Minimum Age Restrictions Lifted
New Jersey	16	6 months	17	6 months supervised practice driving	12am-5am	Up to 1 excluding family	18
New Mexico	15	6 months	15yr 6m	50 hours with 10 at night	12am-5am	Up to one under age 21	16yr 6m
New York	16	Up to 6 months	16yr 6m	20 hours	9pm-5am	Up to 2 under age 21	18
North Carolina	15	12 months	16	12 months of supervision by parent/guardian	9pm-5am	Up to 1 under age 21 excluding family	16yr 6m
North Dakota	14	6 months	None	None	None	No restriction	16
Ohio	15yr 6m	6 months	16	50 with 10 at night	1am-5am	No restriction	17
Oklahoma	15yr 6m	6 months	16	55 behind the wheel hours with parents	Daylight only	Up to 1 excluding household members	16
Oregon	15	6 months	16	50 hours with DE; otherwise 100 hours	12am-5am	None under age 20 for first 6 months; up to 3 under age 20 for additional 6 months	17
Pennsylvania	16	6 months	16yr 6m	50 hours	11pm-5am	No restriction	17 with DE
Rhode Island	16	6 months	16yr 6m	40 hours with 10 at night	1am-5am	No restriction	17yr 6m
South Carolina	15	6 months	16yr 6m	40 hours with 10 at night	12am-6am (unless parent is in front seat)	Up to 2 under age 21 excluding family	16yr 6m
South Dakota	14	6 months, 3 months with DE	14yr 6m (14yr 3m with DE)	None	10pm-6am	No restriction	16
Tennessee	15	6 months	16	50 hours with 10 at night	11pm-6am	Up to 1	18
Texas	15	6 months	16	None	12am-5am	Up to 1 under age 21	18
Utah	15yr m	None	16	40 hours with 10 at night	12am-5am	None for first 6 months	17
Vermont	15	12 months	16	40 hours with 10 at night	None	None for 3 months; only family for additional 3 months	16r 3m
Virginia	15yr 6m	9 months	16yr 3m	40 hours with 10 at night	12am-4am	Up to 1 under age 18 for first year; then up to 3 under age 18	16yr 3m

State	Minimum Permit Age	Minimum Holding Period	Minimum Intermediate License Age	Parent Guardian Practice	Nighttime Restrictions	Passenger Restrictions	Minimum Age Restrictions Lifted
Washington	15	6 months	16	50 hours with 10 at night		None under age 20 for 6 months; up to 3 under age 20 for additional 6 months	17
West Virginia	15	6 months	16	None with DE; otherwise 30 hours		Up to 3 under age 19	17
Wisconsin	15yr 6m	6 months	16	30 hours with 10 at night		Up to 1	18
Wyoming	15	10 days	16	50 hours with 10 at night		Up to 1 under age 18	16yr 6m

Source: The April 2008 National Highway Traffic Safety Administration (NHTSA) "National Overview of Driver Education" Final Report provides summaries about each State's driver education and driver licensing programs. Last accessed on June 20, 2009 at http://nhtsa.gov/portal/site/nhtsa/menuitem.cd18639c9dadbabbbf30811060008a0c/ (National Overview of Drivers Education) and (National Driver Development Program)

# **Appendix B: State Driver Education Requirements**

State	DE Required?	Hours of Instruction and Type	Curriculum Guide	Notes
Alabama	No	30 classroom hours; 12 simulation hours; 3 driving hours	State DOE Guide	98% of public schools offer DE- performance based curriculum for in car
Alaska	Yes	6 behind the wheel hours	Not noted	No classroom instructions listed
Arizona	Yes	30 classroom hours; 6 behind the wheel hours	Not noted	
Arkansas	Yes	30 classroom hours	Not noted	6 hours behind the wheel with at least 2 on the street; 6 hours of observation
California	Yes	30 classroom hours	California Department of Motor Vehicles	6 observation hours; 6 driving hours
Colorado	Yes	4 hour awareness course; 30 classroom hours; 6 behind the wheel hours	Yes	
Connecticut	Yes if under 18	30 classroom hours; 8 behind the wheel hours	Not noted	Home schooled students—22 classroom hours; 8 behind the wheel hours
Delaware	Yes	30 classroom hours; 7 behind the wheel hours	Not noted	
District of Columbia	Yes	Not noted	Not noted	
Florida	Yes	4 hour course	Yes	
Georgia	No	30 classroom hours; 6 behind the wheel hours	Not noted	
Hawaii	Yes if under 18	30 classroom hours; 6 behind the wheel hours	Yes	
Idaho	Not noted	30 classroom hours; 6 behind the wheel hours	Yes	
Illinois	Yes if under 18	30 classroom hours; 6 behind the wheel hours—3 of these hours must be on street	Yes	Simulators supplement 6 hour at 4:1 ratio
Indiana	Yes	30 classroom hours; 6 behind the wheel hours	Yes	Simulators or range time can supplement 4 hours at a 4:1 ratio
lowa	Yes	30 classroom hours; 6 behind the wheel hours—3 hours must be on highway	Yes	Driving not to be completed more than 30 days after class completion
Kansas	Yes; age 15	At least 8 classroom hours; at least 6 behind the wheel hours; not less than 20 total hours	Yes	
Kentucky	Yes	4 hour course	Yes	
Louisiana	Yes	30 classroom hours; 6 behind the wheel hours; or 12 hours of simulation	Yes	

State	DE Required?	Hours of Instruction and Type	Curriculum Guide	Notes
Maine	Yes; age 16	30 classroom hours; 6 behind the wheel hours	Not noted	
Maryland	Yes	30 classroom hours; 6 behind the wheel hours	Yes	Home training not permitted
Massachusetts	Yes	30 classroom hours; 6 behind the wheel hours	Yes	
Michigan	Yes if under 18	24 hour class; 6 behind the wheel hours	Yes	2 Segment Approach
Minnesota	Yes if under 18	Minimum 30 classroom hours; 6 behind the wheel hours	Yes	
Mississippi	No	30 classroom hours; 6 behind the wheel hours; 2:1 ratio of observation time counting toward behind the wheel hours	Yes	\$125 per student; 12 hour simulator; state provides 40 mobile simulator units
Missouri	No but required by school districts	30 classroom hours; 12 observation hours; 6 behind the wheel hours; 2:1 ratio of observation time counting toward behind the wheel hours	Yes	
Montana	Yes if under 16	42 classroom hours; 6 behind the wheel hours; 12 observation hours	Yes	Hours must be completed in less than 25 days
Nebraska	Yes	Minimum of 20 classroom hours; 5 behind the wheel hours	Yes	Range time can substitute behind the wheel time at a ratio of 2:1; Simulator 4:1
Nevada	Yes if under 18	30 classroom hours; behind the wheel hours count in a 3:1 ratio for classroom hours	Yes	Behind the wheel maximum is 5 hours with 15 classroom hours
New Hampshire	Yes for ages 16-18	30 classroom hours; 10 behind the wheel hours; 6 observation hours	Yes	
New Jersey	No	30 classroom hours; 15 simulation hours; 3-6 behind the wheel hours	Not noted	
New Mexico	Yes	33 classroom hours; 7 behind the wheel hours	Not noted	
New York	No	18 classroom hours; 6 behind the wheel hours	Not noted	
North Carolina	Yes if under 18	30 classroom hours	Yes	
North Dakota	Yes	30 classroom hours; 6 behind the wheel hours	Not noted	
Ohio	Yes if under 18	24 classroom hours; 8 behind the wheel hours	Yes	
Oklahoma	Yes	30 classroom hours; 55 behind the wheel hours	Not noted	Consistent hours for public, commercial, or home schooled students
Oregon	No	30 classroom hours; 6 behind the wheel hours; 6 observation hours	Yes	

State	DE Required?	Hours of Instruction and Type	Curriculum Guide	Notes
Pennsylvania	No	30 classroom hours; 6 behind the wheel hours	Yes	
Rhode Island	Yes	33 classroom hours	Not noted	
South Carolina	Yes	30 classroom hours; 6 behind the wheel hours; 6 observation hours; 12 hour simulation can replace 3 behind the wheel hours	Not noted	
South Dakota	No	Not noted	Not noted	
Tennessee	No	30 classroom hours; 6 behind the wheel hours	State curriculum; revised every 5 years	
Texas	Yes, but can be parent- taught	32 classroom hours; 7 observation hours; 7 behind the wheel hours; simulation counts toward actual hours at a 4:1 ratio	Yes	Minimum of 70% classroom grade
Utah	No	30 classroom hours; 6 behind the wheel hours	Yes	
Vermont	Yes if under 18	30 classroom hours; 6 behind the wheel hours	Yes	Every high school must offer course free of charge; most are 35 classroom hours; 6 behind the wheel hours; and 6 observation hours
Virginia	Yes if under 19	36 classroom hours; 7 behind the wheel hours; 7 observation hours	Yes	Minimum hours listed; 96% go through public classroom, 60% through behind the wheel, 40% go through commercial
Washington	No	30 classroom hours; 6 behind the wheel hours	Yes	
West Virginia	No	Not noted	Yes	
Wisconsin	Yes if under 18	30 classroom hours; 6 behind the wheel hours	Yes	Simulation can be substituted at a 4:1 ratio, but 3 hours behind wheel required. Range can be substituted at a 2:1 ratio; 4 hours behind wheel required; Must teach on slow vehicles, railroads, and 30 minutes on organ donation
Wyoming	Not noted	30 classroom hours; 6 behind the wheel hours; simulation replaces behind the wheel hours at a 4:1 ratio	Not noted	

Source: The April 2008 National Highway Traffic Safety Administration (NHTSA) "National Overview of Driver Education" Final Report provides summaries about each State's driver education and driver licensing programs. Last accessed on June 20, 2009 at http://nhtsa.gov/portal/site/nhtsa/menuitem.cd18639c9dadbabbbf30811060008a0c/ (National Overview of Drivers Education) and (National Driver Development Program)

## **Appendix C: State Driver Education Teacher Certification**

Chata	Teaching Certification	Number of Required	Number of	Recertification	State Supervising	Notes
State Alabama	Required? State DOE	Courses	Credits 40 hours; 6	Requirements  Not noted	Agency DOE	Notes  Department of
Alaballa	offers 2 week	2	credits and 2	Not noted	DOL	Education
	certification		years			supervises
	class		teaching			certification
			experience			
Alaska	Not noted	Not noted	Not noted	Not noted	Not noted	
Arizona	Yes	3 with lab	Not noted	Not noted	Division of Motor Vehicles	
Arkansas	Yes	3	6	Not noted	ADE	
California	Not noted	Not noted	Not noted	Not noted	Department of Motor Vehicles	
Colorado	Not noted	Not noted	Not noted	Not noted	Not noted	
Connecticut	Not noted	Not noted	Not noted	Not noted	Not noted	
Delaware	Not noted	Not noted	Not noted	Not noted	Not noted	
District of Columbia	of Not noted	Not noted	Not noted	Not noted	Department of Motor Vehicles	
Florida	Yes	3	9 semester hours	Not noted	Department of Motor Vehicles	
Georgia	Yes	3	9	Not noted	Department of Driver Services	No requirements if class is outside of school day
Hawaii	120 contact hours	2	Not noted	Not noted	Public: Department of Education Private: Department of	
Idaho	Yes	Not noted	4	15 hours every 2	Transportation  Department of	
				years	Education	
Illinois	Must be certified teacher with DE endorsement	4	16 semester hours	Not noted	Public: State Board Commercial: Department of Driver Services	
Indiana	Yes; by exam	Not noted	Not noted	Not noted	Public: Department of Education Commercial: Department of Motor Vehicles	
lowa	Yes	Not noted	Not noted	Not noted	Public: Department of Education Commercial: Department of Transportation	
Kansas	Endorsement from accredited college	3	9 semester hours	Not noted	State Board of Education	
Kentucky	Yes	Not noted	Not noted	Not noted	Transportation Cabinet	
Louisiana	Yes	10 hour training course	5	Not noted	Department of Education	
Maine	Yes	1	5	Not noted	Drivers Education Unit	

54

	Teaching Certification	Number of Required	Number of	Recertification	State Supervising	
State	Required?	Courses	Credits	Requirements	Agency	Notes
Maryland	68 hours of formal training	Not noted	Not noted	Licensed every 2 years	MVA	Must pass test given by MVA for credits; 2 professional development courses for recertification
Massachusetts	Not noted	Not noted	Not noted	Not noted	Registry of Motor Vehicles	
Michigan	Hold a Michigan teaching certificate plus 8 semester credits	8 semester credits	8	Not noted	Department of State	
Minnesota	In public schools, must be licensed to teach	9 semester credits	9	Not noted	Department of Public Safety	Commercial school requires 40 hours of instruction and exam by Public Safety
Mississippi	Must be licensed teacher	12 hours of coursework	Not noted	Same as other teaching recertification requirements	Department of Education	
Missouri	Not noted	Not noted	Not noted	Not noted	Department of Education	
Montana	Teaching certificate with a 20 hour minor	3	Not noted	4 hours every five years	Office of Public Instruction	
Nebraska	Yes	9 credit hours	9	Not noted	Department of Motor Vehicles	
Nevada	Not noted	Not noted	Not noted	Not noted	Not noted	
New Hampshire	Yes	2	Not noted	60 classroom hours teaching with 240 behind the wheel hours	Driver Education Unit	
New Jersey	Yes, to teach in public school. Certification by exam for non-public school teachers	6-8 hour National Safety Defensive Driving Program	Not noted	Not noted	MVC	
New Mexico	Not noted	Not noted	Not noted	Not noted	Not noted	
New York	Yes	12 credits over 3 years	12	Not noted	Department of Motor Vehicles	
North Carolina	Not noted	80 hour community college course or accredited DE course	Not noted	68 contact hours every four years	Department of Public Instruction	
North Dakota	Yes	6 semester hours for classroom certification; 10 semester hours for behind the wheel certification	Not noted	Renew every 5 years	Legislative Branch	

State	Teaching Certification Reguired?	Number of Required Courses	Number of Credits	Recertification Requirements	State Supervising Agency	Notes
Ohio	40 hour basic training course; 40 hour teacher course	1	Not noted	8 course every 3 years	Not noted	TIOLOGI
Oklahoma	Not noted	Not noted	Not noted	Not noted	Not noted	
Oregon	Not noted	3	10	Yearly license verification; recertification every 2 years	Not noted	
Pennsylvania	Yes, in public schools	4	10	Not noted	Department of Education	
Rhode Island	Not noted	Not noted	Not noted	Not noted	Not noted	
South Carolina	Yes	2	Not noted	Not noted	Department of Education and Highway Department	
South Dakota	Yes	3	9	None in DE area	Department of Education	
Tennessee	Must have a teachers license	Basic and advanced driver education courses	12	Normal teacher recertification requirements	Not noted	
Texas	Yes, in public schools	Not noted	9	4 hours per year	Not noted	
Utah	Yes	Not noted	28 semester hours	Not noted	Not noted	
Vermont	Must be a certified teacher	5	15 graduate hours	Not noted	Department of Education and Department of Motor Vehicles	
Virginia	Licensed teacher with endorsement in DE	2	6	Not noted	Not noted	
Washington	Not noted	Not noted	Not noted	Not noted	Not noted	
West Virginia	Not noted	Not noted	Not noted	Not noted	Not noted	
Wisconsin	Yes, in public schools. Others take a 40 hour training program through DOT	1 for commercial certification and 5 for public school certification	15	Not noted	Not noted	

Source: The April 2008 National Highway Traffic Safety Administration (NHTSA) "National Overview of Driver Education" Final Report provides summaries about each State's driver education and driver licensing programs. Last accessed on June 20, 2009 at http://nhtsa.gov/portal/site/nhtsa/menuitem.cd18639c9dadbabbbf30811060008a0c/ (National Overview of Drivers Education) and (National Driver Development Program)

# **Appendix D: Driver Education Instructor Survey**

	The University of South Dakota
	GOVERNMENT RESEARCH BUREAU
	Driver's Education Instructor Survey
1)	When was the last time you taught driver's education?
	More than a year but less than three years     It has been over three years since I have taught
	is that been over three years since thave taggit
	Page Break
2)	How many years have you taught driver's education?
3)	Did you teach driver's education through any of the following? (Check all that apply)
	Commercial School
	□ Individual □ Other Private Provider
	■ Public High School
	Community College
*4)	——————————————————————————————————————
*4)	Where did you complete your certification as a driver's education instructor?
*4)	Where did you complete your certification as a driver's education instructor?  Black Hills State University  Northern State University  Technical Institution
*4)	Where did you complete your certification as a driver's education instructor?  Black Hills State University  Northern State University  Technical Institution
·	Where did you complete your certification as a driver's education instructor?  Black Hills State University  Northern State University  Technical Institution  Other (Please specify)  ———————————————————————————————————
*4)	Where did you complete your certification as a driver's education instructor?  Black Hills State University  Northern State University  Technical Institution  Other (Please specify)
·	Where did you complete your certification as a driver's education instructor?  Black Hills State University  Northern State University  Technical Institution  Other (Please specify)  ———————————————————————————————————
·	Where did you complete your certification as a driver's education instructor?  Black Hills State University Northern State University Technical Institution Other (Please specify)  ——Page Break——  At what technical institution did you complete your certification?
5)	Where did you complete your certification as a driver's education instructor?  Black Hills State University Northern State University Technical Institution Other (Please specify)  ——Page Break——  At what technical institution did you complete your certification?  ——Page Break————————————————————————————————————
·	Where did you complete your certification as a driver's education instructor?  Black Hills State University Northern State University Technical Institution Other (Please specify)  ——Page Break——  At what technical institution did you complete your certification?
5)	Where did you complete your certification as a driver's education instructor?  Black Hills State University Northern State University Technical Institution Other (Please specify)  ——Page Break——  At what technical institution did you complete your certification?  ——Page Break————————————————————————————————————
5)	Where did you complete your certification as a driver's education instructor?  Black Hills State University Northern State University Technical Institution Other (Please specify)  ———————————————————————————————————
5)	Where did you complete your certification as a driver's education instructor?  Black Hills State University Northern State University Technical Institution Other (Please specify)  ——Page Break——  At what technical institution did you complete your certification?  ——Page Break————————————————————————————————————
5)	Where did you complete your certification as a driver's education instructor?  Black Hills State University Northern State University Technical institution Other (Please specify)  ——Page Break—  At what technical institution did you complete your certification?  ——Page Break—  What year did you finish your certification as a driver's education instructor?  ——Page Break—  What year did you finish your certification as a driver's education instructor?  ——Page Break—  In addition to your original coursework for certification, have you completed any continuing education training for driver's education instruction?
5)	Where did you complete your certification as a driver's education instructor?  Black Hills State University Northern State University Technical Institution Other (Please specify)  Page Break  At what technical institution did you complete your certification?  Page Break  What year did you finish your certification as a driver's education instructor?  Page Break  What year did you finish your certification as a driver's education instructor?
5)	Where did you complete your certification as a driver's education instructor?  Black Hills State University Northern State University Technical institution Other (Please specify)  ——Page Break—  At what technical institution did you complete your certification?  ——Page Break—  What year did you finish your certification as a driver's education instructor?  ——Page Break—  What year did you finish your certification as a driver's education instructor?  ——Page Break—  In addition to your original coursework for certification, have you completed any continuing education training for driver's education instruction?
5)	Where did you complete your certification as a driver's education instructor?  Black Hills State University Northern State University Technical Institution Other (Please specify)  Page Break—  At what technical institution did you complete your certification?  Page Break—  What year did you finish your certification as a driver's education instructor?  Page Break—  In addition to your original coursework for certification, have you completed any continuing education training for driver's education instruction?  Yes No
5)	Where did you complete your certification as a driver's education instructor?  Black Hills State University Northern State University Technical Institution Other (Please specify)  Page Break  At what technical institution did you complete your certification?  Page Break  What year did you finish your certification as a driver's education instructor?  Page Break  What year did you finish your certification as a driver's education instructor?
5)	Where did you complete your certification as a driver's education instructor?  Black Hills State University Northern State University Technical Institution Other (Please specify)  Page Break—  At what technical institution did you complete your certification?  Page Break—  What year did you finish your certification as a driver's education instructor?  Page Break—  In addition to your original coursework for certification, have you completed any continuing education training for driver's education instruction?  Yes No
(6) *7)	Where did you complete your certification as a driver's education instructor?  Black Hills State University Northern State University Technical institution Other (Please specify)  Page Break  At what technical institution did you complete your certification?  Page Break  What year did you finish your certification as a driver's education instructor?  Page Break  In addition to your original coursework for certification, have you completed any continuing education training for driver's education instruction?  Page Break Page Break Page Break

	What published classroom textbook/curriculum/materials do you currently use? (Check all that apply)
	AAA Driver Improvement Program  AAA Driver Improvement Program
	AAA Driver Safety Brochures
	AAA How to Drive
	AAA Licensed to Learn
	AAA Responsible Driving
	AAA Teaching Your Teens to Drive
	■ ADTSEA Curriculum
	☐ Drive Right (Prentice Hall)
	☐ Handbook Plus/Today's Handbook Plus (Propulsion/NTSA International)
	License to Drive (Alliance for Safe Driving)
	National Safety Council Defensive Driving Program (DDC-4/6/8, etc.)
	TeenSMART (Prentice Hall/ADEPTDriver)
	SDDOT Driver License Manual  Other (Please specify)
	Outer (Flease specify)
	Page Break————
	If you have never used published curriculum materials, please indicate why. (Check all that apply.)
	Cost
	Quality
	No need to update materials
	Didn't know what materials were available
	Difficult to order/purchase
	How many students take driver's education per year at your organization?  What is the cost to students for driver's education?  ———————————————————————————————————
	What is the cost to students for driver's education?  ———————————————————————————————————
	What is the cost to students for driver's education?  ———————————————————————————————————
	What is the cost to students for driver's education?  ———————————————————————————————————
	What is the cost to students for driver's education?  —Page Break  Approximately how many hours do students complete in the curriculum you teach for each of the following?  Classroom Instruction  Behind-the-Wheel Instruction  Simulator Instruction  In-Vehicle Observation
	What is the cost to students for driver's education?  ———————————————————————————————————
	What is the cost to students for driver's education?  ———————————————————————————————————
	What is the cost to students for driver's education?  ——Page Break—  Approximately how many hours do students complete in the curriculum you teach for each of the following?  ——Classroom Instruction  ——Behind-the-Wheel Instruction  ——Simulator Instruction  ——In-Vehicle Observation  ——Page Break————————————————————————————————————
	What is the cost to students for driver's education?  ———————————————————————————————————
	What is the cost to students for driver's education?  ——Page Break—  Approximately how many hours do students complete in the curriculum you teach for each of the following?  ——Classroom Instruction  ——Behind-the-Wheel Instruction  ——Simulator Instruction  ——In-Vehicle Observation  ——Page Break————————————————————————————————————
)	What is the cost to students for driver's education?  ——Page Break—  Approximately how many hours do students complete in the curriculum you teach for each of the following?  ——Classroom Instruction ——Behind-the-Wheel Instruction ——Simulator Instruction ——In-Vehicle Observation  ——Page Break——  Ideally, how many hours of instruction would you like to be required for each of the following?  ——Classroom Instruction
)	What is the cost to students for driver's education?  ——Page Break—  Approximately how many hours do students complete in the curriculum you teach for each of the following?  ——Classroom Instruction  ——Behind-the-Wheel Instruction  ——Simulator Instruction  ——In-Vehicle Observation  ——Page Break—  Ideally, how many hours of instruction would you like to be required for each of the following?  ——Classroom Instruction  ——Behind-the-Wheel Instruction
(;) ()	What is the cost to students for driver's education?  ———————————————————————————————————
	What is the cost to students for driver's education?  ———————————————————————————————————
	What is the cost to students for driver's education?  ———————————————————————————————————

	Traffic Laws and Rules of the	Road				
	Driving Responsibility					
	Visual Skills					
	Parental Oversight					
	Vehicle Control					
	Communication					
	Risk Management					
	Lifelong Learning					
	Driving Experience					
			-Page Break			
ea	se indicate how important you think each topic is t	o cover in your class.				
		Very Important	Somewhat Important	Neither Important Nor Unimportant	Somewhat Unimportant	Not at All Important
7)	Course Overview/Parent Orientation	0	0	0	0	0
8)	Identification of Gauges, Alerts, Warning Systems	00	0	0	0,	0 1
9)	Operation of Vehicle Controls	0	0	0	0	0
0)	Preparing to Drive/Vehicle Check	0	0	0	0	0
1)	Protecting Occupants	0	0	0	•	•
2)	Crash Dynamics	0	0	0	0	0
3)	Laws/Rules of the Road	0	0			
4)	Vehicle Reference Points	0	0	0	0	0
5)	Basic Maneuvers	0	-	0	0	-
6)	Vision for Vehicle Control	0	0	0	0	
7)	Good Habits for Driving Safely	000			· ,	-
8)	Time/Space Management System Components	~ °	0	0	© 1	~ <u></u>
9)	Time/Space Management Strategies	0	0	•	•	0
			-Page Break			
lea	se indiciate how important you think each topic is	to cover in your class.	9			
		Very Important	Somewhat	Neither Important	Somewhat	Not at All
			Important	Nor Unimportant	Unimportant	Important
)	Right-of-Way Rules					•
1)	Negotiating Intersections					
2)	Lane Changes/Passing	-			-	-
3)	Turnabouts					
4)	Parking Maneuvers					
5) =\	Effects of Gravity and Energy of Motion			0		
6) 7)	Maintaining Vehicle Balance					
7)	Maintaining Traction Control				-	-
B)	Negotiating Hills/Curves					-
9)	Rural Environments	-			-	
0)	Urban Environments				0	
1)	Controlled Access Highways		-			0
Ė						
			-Page Break			

		Very Important	Somewhat Important	Neither Important Nor Unimportant	Somewhat Unimportant	Not at All Important
42)	Reduced Visibility Conditions	0	0	0	0	0
43)	Extreme Weather Conditions	0	0	0	0	0
44)	Night Driving	0	00	0	© 1	0
45)	Driving Etiquette	0	000	0	0	0
46)	Emergency Response	0	0	0	0	0
47)	Responsibilities/Reporting After a Collision	-	~		~	
48)	Effects of Emotions and Disabilities	0	0	0	0	0
49)	Alcohol and Drugs' Effect on Body	0	00	0	0	0
50)	Alcohol and Drugs' Effect on Driving	•	0	0	0	0
51)	Saying "No" to Alcohol and Drugs	0	0	0	0	0
52)	Involvement of Alcohol in Crashes	•		•	•	
53)	Alcohol Laws	0	0	0	0	0
54)	Hazards of Driving Drowsy	0	0	0	0	0
Pleas	se indicate how important you think each topic is	to cover in your class.	-Page Break			
		Very Important	Somewhat Important	Neither Important Nor Unimportant	Somewhat Unimportant	Not at All Important
55)	Preventing Aggressive Driving	~	0	•	~	0
56)	Reducing Driver Distractions	0	0	0	0	0
57)	Driver Licensing	•	0	0	0	0
58)	Insurance Requirements	0	0	0	0	0
59)	Purchasing a Vehicle	0	0	0	0	0
60)	Maintaining a Vehicle	0		0	0	0
61)	Planning a Trip/Navigating the Highway System	0	•	0	0	0
62)	Conserving Resources		•	0	0	0
63)	Managing Risk with Vehicle and Highway Designs	0		0	0	
64)	When assessing student performance, what performance what performance what performance what performance what performance when the perfo	ercentage of a student's s	-Page Breakgrade is determined b	by the following?		
	Driving Performance Participation					
			-Page Break			
65)	Do you regularly collaborate to coordinate mate From Other Organizations  Within Your Organization	erials and standards with	driver's education in	structors or administrators	(Check all that apply)	
			-Page Break			
66)	How many instructors teach driver's education	at your organization?				

60

)	in your view (Check all that apply)					
	Is Feasible					
	Is Being Done					
	Has Never Been Considered					
	Is Not Being Done at This Time					
			—Page Break———			
	From the following list of common driving mistakes	, please rank the to	p five that you consider t	he most dangerous (1=	most dangerous, 5=lea	st dangerous).
	Failure to pay attention - "zoning out"					
	Driving while drowsy					
	Driving aggressively - tail-gating, running	red lights				
	Speeding					
	Becoming distracted inside the car - radio	o, etc.				
	Becoming distracted by using a cell phor	ne, texting, etc.				
	Being distracted by passengers					
	Failure to adjust to weather or road cond					
	Making assumptions about other drivers'	intentions				
	Driving while upset					
	Changing lanes without checking blind s		- b - Ld Ross			
	Ignoring essential auto maintenance, suc	ch as brake lights or	r bald tires			
	Not wearing a seat belt					
	Impaired driving due to substance abuse					
	None/Not Sure					
as	e indicate your agreement with the following statem	nents.	—Page Break———			
as	e indicate your agreement with the following statem		·	Malthau Assa	<b>9</b>	<b>O</b> tanovski
is	e indicate your agreement with the following statem	nents. Strongly Agree	Page Break Somewhat Agree	Neither Agree Nor Disagree	Somewhat Disagree	Strongly Disagree
	South Dakota currently does a good job of regulating driver's education		·			
	South Dakota currently does a good job of	Strongly Agree	Somewhat Agree	Nor Disagree	Disagree	Disagree
	South Dakota currently does a good job of regulating driver's education  South Dakota should require some sort of continuing education in conjunction with	Strongly Agree	Somewhat Agree	Nor Disagree	Disagree	Disagree
	South Dakota currently does a good job of regulating driver's education  South Dakota should require some sort of continuing education in conjunction with re-certification of instructors  South Dakota should require uniform standards for all driver's education programs  South Dakota should require a standardized classroom curriculum and testing for all driver's education programs (Or a curriculum that	Strongly Agree	Somewhat Agree	Nor Disagree	Disagree	Disagree
	South Dakota currently does a good job of regulating driver's education  South Dakota should require some sort of continuing education in conjunction with re-certification of instructors  South Dakota should require uniform standards for all driver's education programs  South Dakota should require a standardized classroom curriculum and testing for all driver's	Strongly Agree	Somewhat Agree	Nor Disagree	Disagree	Disagree
	South Dakota currently does a good job of regulating driver's education South Dakota should require some sort of continuing education in conjunction with re-certification of instructors South Dakota should require uniform standards for all driver's education programs South Dakota should require a standardized classroom curriculum and testing for all driver's education programs (Or a curriculum that meets the standard) South Dakota should require a standardized	Strongly Agree	Somewhat Agree	Nor Disagree	Disagree	Disagree
	South Dakota currently does a good job of regulating driver's education  South Dakota should require some sort of continuing education in conjunction with re-certification of instructors  South Dakota should require uniform standards for all driver's education programs  South Dakota should require a standardized classroom curriculum and testing for all driver's education programs (Or a curriculum that meets the standard)  South Dakota should require a standardized in-car curriculum for all driver's education programs (Or a curriculum that meets the standard)	Strongly Agree	Somewhat Agree	Nor Disagree	Disagree	Disagree
	South Dakota currently does a good job of regulating driver's education  South Dakota should require some sort of continuing education in conjunction with re-certification of instructors  South Dakota should require uniform standards for all driver's education programs  South Dakota should require a standardized classroom curriculum and testing for all driver's education programs (Or a curriculum that meets the standard)  South Dakota should require a standardized in-car curriculum for all driver's education programs (Or a curriculum that meets the standard)  South Dakota should increase the minimum	Strongly Agree	Somewhat Agree	Nor Disagree	Disagree	Disagree
	South Dakota currently does a good job of regulating driver's education  South Dakota should require some sort of continuing education in conjunction with re-certification of instructors  South Dakota should require uniform standards for all driver's education programs  South Dakota should require a standardized classroom curriculum and testing for all driver's education programs (Or a curriculum that meets the standard)  South Dakota should require a standardized in-car curriculum for all driver's education programs (Or a curriculum that meets the standard)  South Dakota should require a standardized in-car curriculum for all driver's education programs (Or a curriculum that meets the standard)  South Dakota should increase the minimum driving age  South Dakota should consider expanding restrictions on the current Graduated Driver	Strongly Agree	Somewhat Agree	Nor Disagree	Disagree	Disagree
	South Dakota currently does a good job of regulating driver's education  South Dakota should require some sort of continuing education in conjunction with re-certification of instructors  South Dakota should require uniform standards for all driver's education programs  South Dakota should require a standardized classroom curriculum and testing for all driver's education programs (Or a curriculum that meets the standard)  South Dakota should require a standardized in-car curriculum for all driver's education programs (Or a curriculum that meets the standard)  South Dakota should require a standardized in-car curriculum for all driver's education programs (Or a curriculum that meets the standard)  South Dakota should increase the minimum driving age  South Dakota should consider expanding restrictions on the current Graduated Driver	Strongly Agree	Somewhat Agree	Nor Disagree	Disagree	Disagree
	South Dakota currently does a good job of regulating driver's education  South Dakota should require some sort of continuing education in conjunction with re-certification of instructors  South Dakota should require uniform standards for all driver's education programs  South Dakota should require a standardized classroom curriculum and testing for all driver's education programs (Or a curriculum that meets the standard)  South Dakota should require a standardized in-car curriculum for all driver's education programs (Or a curriculum that meets the standard)  South Dakota should increase the minimum driving age  South Dakota should consider expanding restrictions on the current Graduated Driver Licensing (restricted license) system	Strongly Agree	Somewhat Agree	Nor Disagree	Disagree	Disagree
	South Dakota currently does a good job of regulating driver's education  South Dakota should require some sort of continuing education in conjunction with re-certification of instructors  South Dakota should require uniform standards for all driver's education programs  South Dakota should require a standardized classroom curriculum and testing for all driver's education programs (Or a curriculum that meets the standard)  South Dakota should require a standardized in-car curriculum for all driver's education programs (Or a curriculum that meets the standard)  South Dakota should increase the minimum driving age  South Dakota should consider expanding restrictions on the current Graduated Driver Licensing (restricted license) system  What type of instructor resources would benefit yo Support/supplemental videos	Strongly Agree	Somewhat Agree	Nor Disagree	Disagree	Disagree
	South Dakota currently does a good job of regulating driver's education  South Dakota should require some sort of continuing education in conjunction with re-certification of instructors  South Dakota should require uniform standards for all driver's education programs  South Dakota should require a standardized classroom curriculum and testing for all driver's education programs (Or a curriculum that meets the standard)  South Dakota should require a standardized in-car curriculum for all driver's education programs (Or a curriculum that meets the standard)  South Dakota should require a standardized in-car curriculum for all driver's education programs (Or a curriculum that meets the standard)  South Dakota should consider expanding restrictions on the current Graduated Driver Licensing (restricted license) system  What type of instructor resources would benefit yo Support/supplemental videos  Up-to-date textbook/curriculum  Parent involvement materials	Strongly Agree	Somewhat Agree	Nor Disagree	Disagree	Disagree
	South Dakota currently does a good job of regulating driver's education South Dakota should require some sort of continuing education in conjunction with re-certification of instructors South Dakota should require uniform standards for all driver's education programs South Dakota should require a standardized classroom curriculum and testing for all driver's education programs (Or a curriculum that meets the standard) South Dakota should require a standardized in-car curriculum for all driver's education programs (Or a curriculum that meets the standard) South Dakota should increase the minimum driving age South Dakota should consider expanding restrictions on the current Graduated Driver Licensing (restricted license) system  What type of instructor resources would benefit yo Support/supplemental videos Up-to-date textbook/curriculum Parent involvement materials Interactive classroom exercises	Strongly Agree	Somewhat Agree	Nor Disagree	Disagree	Disagree
	South Dakota currently does a good job of regulating driver's education  South Dakota should require some sort of continuing education in conjunction with re-certification of instructors  South Dakota should require uniform standards for all driver's education programs  South Dakota should require a standardized classroom curriculum and testing for all driver's education programs (Or a curriculum that meets the standard)  South Dakota should require a standardized in-car curriculum for all driver's education programs (Or a curriculum that meets the standard)  South Dakota should require a standardized in-car curriculum for all driver's education programs (Or a curriculum that meets the standard)  South Dakota should consider expanding restrictions on the current Graduated Driver Licensing (restricted license) system  What type of instructor resources would benefit yo Support/supplemental videos  Up-to-date textbook/curriculum  Parent involvement materials	Strongly Agree	Somewhat Agree	Nor Disagree	Disagree	Disagree
	South Dakota currently does a good job of regulating driver's education South Dakota should require some sort of continuing education in conjunction with re-certification of instructors  South Dakota should require uniform standards for all driver's education programs  South Dakota should require a standardized classroom curriculum and testing for all driver's education programs (Or a curriculum that meets the standard)  South Dakota should require a standardized in-car curriculum for all driver's education programs (Or a curriculum that meets the standard)  South Dakota should increase the minimum driving age  South Dakota should consider expanding restrictions on the current Graduated Driver Licensing (restricted license) system  What type of instructor resources would benefit yo Support/supplemental videos  Up-to-date textbook/curriculum  Parent involvement materials  Interactive classroom exercises  Instructor e-newsletter	Strongly Agree	Somewhat Agree	Nor Disagree	Disagree	Disagree

	Page Break
77)	In your opinion, what can be done to make the driver's education program effective in South Dakota?
	(1000 characters remaining)
	Continue ONLY when finished. You will be unable to return or change your answers.
	Submit
	powered by www.psychdata.com

# **Appendix E: Driver Education Administrator Survey**

	Driver's Education Administrator Survey
	The University of South Dakota
	GOVERNMENT RESEARCH BUREAU  Driver's Education Administrator Survey
1)	What role do you play in supporting implementation of driver's education in your organization?  I review implementation plans and make recommendations  I approve recommendations from others  I am not involved  Other (Please specify)
	Page Break
2)	What role do you play in selecting the driver's education curriculum for your organization?  I review candidate material and make recommendations  I approve recommendations from others  I am not involved  Other (Please specify)
3)	What role do you play in creating and ensuring curriculum standards in your district or organization?  I review and make recommendations  I am responsible for standards and provide authorization  I am not involved  Other (Please specify)
	Page Break
4)	In what ways do you monitor or evaluate delivery of driver's education?
	(1000 characters remaining)
	Page Break—
5)	In what ways do you monitor or evaluate the effectiveness of driver's education?
	(1000 characters remaining)
6)	What published classroom textbook/curriculum/materials do teachers within your district, institution, or agency currently use? (Check all that apply)  AAA Driver Improvement Program  AAA Driver Safety Brochures  AAA How to Drive  AAA Licensed to Learn  AAA Responsible Driving  AAA Teaching Your Teens to Drive  ADTSEA Curriculum
	□ Drive Right (Prentice Hall) □ Handbook Plus/Today's Handbook Plus (Propulsion/NTSA International)

	License to Drive (Alliance for Safe Driving)
	National Safety Council Defensive Driving Program (DDC-4/6/8, etc.)
	TeenSMART (Prentice Hall/ADEPTDriver)
	SDDOT Driver License Manual
	Don't Know
	Other (Please specify)
	Page Page II
_	
7)	What type of instructor resources would benefit you most? (Check all that apply)
	Support/supplement videos
	Up-to-date textbook/curriculum
	Parent involvement materials
	Interactive classroom exercises
	Instructor e-newsletter
	Instructor online continuing education course
	Instructor online resources library
	Other (Please specify)
	Page Break
٥١	In your elisability or any or wheeler have a series of all any or instruction on a students are visually a complete.
8)	In your district or agency, approximately how many hours of classroom instruction are students required to complete?
	© 0-5 hours
	© 6-10 hours
	□ 11-15 hours
	9 16-20 hours
	21-25 hours
	26-30 hours
	31-35 hours
	9 36-40 hours
	0.14
	More than 40 hours
	More than 40 hours  Don't Know/Unsure
	Don't Know/Unsure
9)	
9)	Don't Know/Unsure  Page Break————  In your district or agency, approximately how many hours of behind-the-wheel instruction are students required to complete?
9)	Page Break——— In your district or agency, approximately how many hours of behind-the-wheel instruction are students required to complete?  0-5 hours
9)	Page Break————————————————————————————————————
9)	Page Break———— In your district or agency, approximately how many hours of behind-the-wheel instruction are students required to complete?  0-5 hours 6-10 hours 11-15 hours
9)	Page Break————————————————————————————————————
9)	Page Break———— In your district or agency, approximately how many hours of behind-the-wheel instruction are students required to complete?  0-5 hours 6-10 hours 11-15 hours
9)	Page Break————————————————————————————————————
9)	Page Break————————————————————————————————————
9)	Page Break————————————————————————————————————
9)	Page Break————  In your district or agency, approximately how many hours of behind-the-wheel instruction are students required to complete?  0-5 hours 6-10 hours 11-15 hours 16-20 hours 21-25 hours 21-25 hours 26-30 hours 31-35 hours 36-40 hours
9)	Page Break————————————————————————————————————
9)	Page Break————  In your district or agency, approximately how many hours of behind-the-wheel instruction are students required to complete?  0-5 hours 6-10 hours 11-15 hours 16-20 hours 21-25 hours 21-25 hours 26-30 hours 31-35 hours 36-40 hours
9)	Page Break————————————————————————————————————
9)	Page Break————————————————————————————————————
9)	Page Break————————————————————————————————————
	Page Break—  In your district or agency, approximately how many hours of behind-the-wheel instruction are students required to complete?  0-5 hours 6-10 hours 11-15 hours 16-20 hours 21-25 hours 26-30 hours 31-35 hours 36-40 hours More than 40 hours Don't Know/Unsure  Page Break—  In your district or agency, approximately how many hours of simulator instruction are students required to complete?  0-5 hours 6-10 hours 11-15 hours 16-20 hours 21-25 hours 21-25 hours 21-25 hours 21-25 hours 21-25 hours
	Page Break—  In your district or agency, approximately how many hours of behind-the-wheel instruction are students required to complete?  0.5 hours 6-10 hours 11-15 hours 16-20 hours 21-25 hours 33-35 hours 36-40 hours  Don't Know/Unsure  Page Break—  In your district or agency, approximately how many hours of simulator instruction are students required to complete?  0-5 hours 6-10 hours 11-15 hours 11-15 hours 21-25 hours 21-25 hours 21-25 hours 21-25 hours 21-25 hours 22-25 hours 25-30 hours
	Page Break Page Break In your district or agency, approximately how many hours of behind-the-wheel instruction are students required to complete?  0-5 hours 6-10 hours 11-15 hours 16-20 hours 21-25 hours 22-30 hours 31-35 hours 36-40 hours More than 40 hours Don't Know/Unsure  Page Break  Page Break  In your district or agency, approximately how many hours of simulator instruction are students required to complete?  0-5 hours 11-15 hours 16-20 hours 11-15 hours 16-20 hours 21-25 hours 26-30 hours 31-35 hours 36-40 hours
	Page Break—  In your district or agency, approximately how many hours of behind-the-wheel instruction are students required to complete?  0.5 hours 6-10 hours 11-15 hours 16-20 hours 21-25 hours 33-35 hours 36-40 hours  Don't Know/Unsure  Page Break—  In your district or agency, approximately how many hours of simulator instruction are students required to complete?  0-5 hours 6-10 hours 11-15 hours 11-15 hours 21-25 hours 21-25 hours 21-25 hours 21-25 hours 21-25 hours 22-25 hours 25-30 hours
	Page Break Page Break In your district or agency, approximately how many hours of behind-the-wheel instruction are students required to complete?  0-5 hours 6-10 hours 11-15 hours 16-20 hours 21-25 hours 22-30 hours 31-35 hours 36-40 hours More than 40 hours Don't Know/Unsure  Page Break  Page Break  In your district or agency, approximately how many hours of simulator instruction are students required to complete?  0-5 hours 11-15 hours 16-20 hours 11-15 hours 16-20 hours 21-25 hours 26-30 hours 31-35 hours 36-40 hours
	Page Break  In your district or agency, approximately how many hours of behind-the-wheel instruction are students required to complete?  0-5 hours 6-10 hours 11-15 hours 16-20 hours 21-25 hours 26-30 hours 31-35 hours 36-40 hours More than 40 hours  Don't Know/Unsure  Page Break  Page Break  In your district or agency, approximately how many hours of simulator instruction are students required to complete?  0-5 hours 11-15 hours 16-20 hours 11-15 hours 16-20 hours 21-25 hours 31-35 hours 31-36 hours More than 40 hours

			Page Break-			_	
11)	In your district or agency, approximately how man	y hours of obser	vation are students	required to complete	?		
	0-5 hours						
	6-10 hours						
	11-15 hours 16-20 hours						
	21-25 hours						
	26-30 hours						
	9 31-35 hours						
	9 36-40 hours						
	More than 40 hours Don't Know/Unsure						
			Page Break-			_	
12)	Do you regularly collaborate with driver's education	on instructors or	•	other locations to co	ordinate materials a	and standards?	
-,	Yes						
	No						
			Page Break-			_	
13)	How many instructors teach driver's education at	your institution?					
	° 1						
	2						
	3-5 6-10						
	11-15						
	16-20						
	More than 20						
	Don't Know/Unsure						
14)	If you are an administrator at a public school, wou	uld it be feasible t	Page Break-	on instructors to collai	porate with other te	— achers at your sci	hool to incorporate
14)	If you are an administrator at a public school, wou driver's education material into other subject mate		for driver's education	on instructors to collab	porate with other te	achers at your sci	hool to incorporate
14)	driver's education material into other subject mate		for driver's education	on instructors to collab	porate with other te	— achers at your sci	hool to incorporate
14)	driver's education material into other subject mate		for driver's education	on instructors to collai	porate with other te	— achers at your sci	hool to incorporate
14)	driver's education material into other subject mate		for driver's education	on instructors to collai	porate with other te	— achers at your sci	hool to incorporate
14)	driver's education material into other subject mate		for driver's education		porate with other te	— achers at your sci	nool to incorporate
	driver's education material into other subject mate	arial (Such as ph	for driver's education ysics, math, etc.)		porate with other te	— achers at your sci	hool to incorporate
•	driver's education material into other subject mate  Yes  No	arial (Such as ph	for driver's education ysics, math, etc.)		oorate with other te	achers at your sci	Don't
Plea	driver's education material into other subject mate  Yes  No	erial (Such as phy	for driver's education (sics, math, etc.)  Page Break- Somewhat	Neither Agree	Somewhat	Strongly	Don't
Plea	driver's education material into other subject material in	ments. Strongly Agree	for driver's education sics, math, etc.)  Page Break- Somewhat Agree	Neither Agree Nor Disagree	Somewhat Disagree	Strongly Disagree	Don't Know/Unsure
Plea 15)	Ariver's education material into other subject material and other subject material and other subject material and other subject material and other subject materials are indicate your agreement with the following states are indicate your agreement with the following states are indicate your agreement with the following states are indicated your agreement with the following states.  South Dakota currently does a good job of regulating driver's education.  South Dakota should require continuing education and periodic re-certification of instructors.	ments.  Strongly Agree	for driver's education spaces, math, etc.)  Page Break- Somewhat Agree	Neither Agree Nor Disagree	Somewhat Disagree	Strongly Disagree	Don't Know/Unsure
Plea (15) (16)	Ariver's education material into other subject material Yes  No  No  See indicate your agreement with the following states  South Dakota currently does a good job of regulating driver's education  South Dakota should require continuing education and periodic re-certification of instructors  Driver's education could be effectively taught by qualified instructors who do not possess a teacher's certificate	ments. Strongly Agree	for driver's education spaces, math, etc.)  ——Page Break- Somewhat Agree	Neither Agree Nor Disagree	Somewhat Disagree	Strongly Disagree	Don't Know/Unsure
Plea (5) (6)	Ariver's education material into other subject material Yes  No  No  South Dakota currently does a good job of regulating driver's education  South Dakota should require continuing education and periodic re-certification of instructors  Driver's education could be effectively taught by qualified instructors who do not possess a teacher's certificate  South Dakota should require uniform standards for all driver's education programs	ments. Strongly Agree	or driver's education of driver's education of the control of the	Neither Agree Nor Disagree	Somewhat Disagree	Strongly Disagree	Don't Know/Unsure
•	Ariver's education material into other subject material Yes  No  No  South Dakota currently does a good job of regulating driver's education  South Dakota should require continuing education and periodic re-certification of instructors  Driver's education could be effectively taught by qualified instructors who do not possess a teacher's certificate  South Dakota should require uniform standards for all driver's education programs  South Dakota should require standardized classroom curriculum and testing for all driver's education programs (or a curriculum and testing that meets standards)	ments.  Strongly Agree	Page Break- Somewhat Agree	Neither Agree Nor Disagree	Somewhat Disagree	Strongly Disagree	Don't Know/Unsure
5) (6) (7) (8)	South Dakota currently does a good job of regulating driver's education South Dakota currently does a good job of regulating driver's education  South Dakota should require continuing education and periodic re-certification of instructors  Driver's education could be effectively taught by qualified instructors who do not possess a teacher's certificate  South Dakota should require uniform standards for all driver's education programs (or a curriculum and testing for all driver's education programs (or a curriculum and testing that meets standards)  South Dakota should require a standardized classroom curriculum and testing that meets standards)  South Dakota should require a standardized in-car curriculum for all driver's education programs (or a curriculum that meets the standard)	ments.  Strongly Agree	Page Break- Somewhat Agree	Neither Agree Nor Disagree	Somewhat Disagree	Strongly Disagree	Don't Know/Unsure

	current Graduated Driver Licensing system						
			Page Break-			_	
24)	In your opinion what can be done to make the driv	er's education	program more effective	e in South Dakota?			
	(7900 characters remaining)						
	Continue ONL	Y when finishe	ed. You will be unable	to return or change	your answers.		
			Submit				
		D	owered by www.psychd	ata com			

## **Appendix F: Young Driver Survey**

	(PREVIEW MODE: Responses will NOT be stored.)
	Impressions of Drivers Education
1)	Sex  Female  Male
2)	Age
3)	High School GPA
*4)	Do you currently hold a valid drivers licence? (suspended or revoked please answer no)  Yes  No
	Continue ONLY when finished. You will be unable to return or change your answers.
	Continue to Next Page
	powered by www.psychdata.com

*Note*: Questioning proceeds from four to six. Due to clerical error in the number sequence there is no question 5 on the Young Driver Survey.

	(PREVIEW MODE: Responses will NOT be stored.)
6)	In what state(s) do you now or have you ever held a valid driver's license?  South Dakota Iowa Minnesota Nebraska Other (Please specify)
7)	How long have you held a driver's licence? (in years)
8)	Has your driver's licence ever been suspended or revoked?  ○ Yes ○ No
9)	What type of environment did you primarily drive in, when learning to drive (please select one option unless there perfect time sharing between the two environments)?  Rural (population < 2000) Small Town (population >2000 and <50,000) Urban (population >50,000)
*10)	Did you complete a driver education course?  Yes  No
	Continue ONLY when finished. You will be unable to return or change your answers.  Continue to Next Page
	powered by www.psychdata.com

(PREVIEW MODI	E: Responses will N	OT be stored.	.)		
11) In what setting did you complete driver's education School program Community program Private organization Other (Please specify)  12) At what age?  13) Did you know how to drive before taking driver of Yes No  14) Did you hold a driver license before taking driver of Yes No	education?				
	Not Contourte 44	N-4	N-4		
	Not Seriously At All	Not Seriously	Not Sure	Seriously	Very Seriously
15) Did you take driver education seriously?	0	0	0	0	0
16) Did your instructor take driver education seriously?	0	0	Θ	0	0
17) During driver's education, what percentage of the time was spent on each of the following    learning in the classroom (on-line)   learning in the classroom (instructor)   learning by driving road   learning in driving simulator   Total: 0 (must sum to 100)    The following topics and their affect on driving may or may not have been covered in your driver education course. Select your response based upon the degree to which you remember the topic being covered in your specific course.					
Alcohol  I am sure this topic was NOT covered in my  I don't think this topic was covered in my di  I'm not sure if this topic was or was not cov  I think this topic was covered in my driver e	river education course vered in my driver edu education course	9			

19)	Drugs  I am sure this topic was NOT covered in my driver education course  I don't think this topic was covered in my driver education course  I'm not sure if this topic was or was not covered in my driver education course  I think this topic was covered in my driver education course  I am sure this topic was covered in my driver education course
20)	Sleep Deprivation  I am sure this topic was NOT covered in my driver education course  I don't think this topic was covered in my driver education course  I'm not sure if this topic was or was not covered in my driver education course  I think this topic was covered in my driver education course  I am sure this topic was covered in my driver education course
21)	Hazards of Cell Phone Use  I am sure this topic was NOT covered in my driver education course  I don't think this topic was covered in my driver education course  I'm not sure if this topic was or was not covered in my driver education course  I think this topic was covered in my driver education course  I am sure this topic was covered in my driver education course
22)	Passenger Influence (peer pressure, distractions, ect.)  I am sure this topic was NOT covered in my driver education course  I don't think this topic was covered in my driver education course  I'm not sure if this topic was or was not covered in my driver education course  I think this topic was covered in my driver education course  I am sure this topic was covered in my driver education course
23)	Protecting Vehicle Occupants  I am sure this topic was NOT covered in my driver education course  I don't think this topic was covered in my driver education course  I'm not sure if this topic was or was not covered in my driver education course  I think this topic was covered in my driver education course  I am sure this topic was covered in my driver education course
24)	Good Habits for Reduced Risk  I am sure this topic was NOT covered in my driver education course  I don't think this topic was covered in my driver education course  I'm not sure if this topic was or was not covered in my driver education course  I think this topic was covered in my driver education course  I am sure this topic was covered in my driver education course
25)	Using Vision for Vehicle Control  I am sure this topic was NOT covered in my driver education course  I don't think this topic was covered in my driver education course  I'm not sure if this topic was or was not covered in my driver education course  I think this topic was covered in my driver education course  I am sure this topic was covered in my driver education course
26)	Cooperating with Other Roadway Users  I am sure this topic was NOT covered in my driver education course  I don't think this topic was covered in my driver education course

	I'm not sure if this topic was or was not covered in my driver education course
	I think this topic was covered in my driver education course
<u> </u>	OI am sure this topic was covered in my driver education course
27)	Defensive Driving
	OI am sure this topic was NOT covered in my driver education course
	OI don't think this topic was covered in my driver education course
	○ I'm not sure if this topic was or was not covered in my driver education course
	OI think this topic was covered in my driver education course
	OI am sure this topic was covered in my driver education course
28)	Driving Under Abnormal Road Conditions
1	OI am sure this topic was NOT covered in my driver education course
	OI don't think this topic was covered in my driver education course
	I'm not sure if this topic was or was not covered in my driver education course
	I think this topic was covered in my driver education course
	I am sure this topic was covered in my driver education course
20)	
29)	Lifelong Learning of Driving Tasks  I am sure this topic was NOT covered in my driver education course
	OI don't think this topic was covered in my driver education course
	U'I'm not sure if this topic was or was not covered in my driver education course
	I think this topic was covered in my driver education course
_	I am sure this topic was covered in my driver education course
30)	Effects of Gravity and Energy of Motion
	I am sure this topic was NOT covered in my driver education course
	I don't think this topic was covered in my driver education course
	I'm not sure if this topic was or was not covered in my driver education course
	I think this topic was covered in my driver education course
	OI am sure this topic was covered in my driver education course
31)	Maintaining Vehicle Balance and Traction Control
	OI am sure this topic was NOT covered in my driver education course
	OI don't think this topic was covered in my driver education course
	OI'm not sure if this topic was or was not covered in my driver education course
	OI think this topic was covered in my driver education course
	OI am sure this topic was covered in my driver education course
32)	Negotiating Hills and Curves
'	OI am sure this topic was NOT covered in my driver education course
	OI don't think this topic was covered in my driver education course
	I think this topic was covered in my driver education course
	OI am sure this topic was covered in my driver education course
33)	Driving in Urban Environments
"	OI am sure this topic was NOT covered in my driver education course
	OI don't think this topic was covered in my driver education course
	I'm not sure if this topic was or was not covered in my driver education course
	I think this topic was covered in my driver education course
	I am sure this topic was covered in my driver education course  I am sure this topic was covered in my driver education course
	Of an Safe dis opic was covered in my driver education course

341	Driving in Rural Environments					
34,		NOT covered in my driver education course				
	<u> </u>	s covered in my driver education course				
		vas or was not covered in my driver education course				
		ered in my driver education course				
	_	covered in my driver education course				
	O'T dill' Sai'C till'S topic was c	overed in my driver education course				
F	or each of the four areas liste	d below rate the impact that each type of experience has had on your driving ability.				
35)	Improved driving skills					
"		In-vehicle driver education				
	-Select-	Classroom driver education				
	-Select-	Parental instruction				
	-Select-	Personal experience				
36)	Improved knowledge of the r	ules, regulations and laws pertaining to driving				
	-Select-	In-vehicle driver education				
	-Select- ‡	Classroom driver education				
	-Select-	Parental instruction				
	-Select- ‡	Personal experience				
$\vdash$		·				
37)		actors that contribute to unsafe driving practices				
	-Select-	In-vehicle driver education				
	-Select- ‡	Classroom driver education				
	-Select- ‡	Parental instruction				
	-Select- ‡	Personal experience				
38)	Improved ability to anticipate	and react to abnormal driving conditions				
		In-vehicle driver education				
		Classroom driver education				
		Parental instruction				
	-Select-	Personal experience				
F	or the following, please indica	te your ability to engage in the behavior noted AND maintain safe driving practices.				
39)	Placing a phone call with a co	ell phone while driving				
	No effect on MY ability to					
	Minimal effect on MY abilit	·				
	Some effect on MY ability to drive safely					
	Moderate effect on MY ability to drive safely					
	Major effect on MY ability to drive safely					
40)						
"'	No effect on MY ability to	· · · · · · · · · · · · · · · · · · ·				
	Minimal effect on MY ability	•				
	Some effect on MY ability					

	Moderate effect on MY ability to drive sa Major effect on MY ability to drive safely	-				
41)	Talking on a cell phone while driving  No effect on MY ability to drive safely  Minimal effect on MY ability to drive safely  Some effect on MY ability to drive safely  Moderate effect on MY ability to drive safely	fely				
42)	Reading a text message while driving  No effect on MY ability to drive safely  Minimal effect on MY ability to drive safely  Some effect on MY ability to drive safely  Moderate effect on MY ability to drive safely	fely				
43)	Sending a text message while driving  No effect on MY ability to drive safely  Minimal effect on MY ability to drive safely  Some effect on MY ability to drive safely  Moderate effect on MY ability to drive safely	fely				
44)	Searching for a CD in your CD case while d  No effect on MY ability to drive safely  Minimal effect on MY ability to drive safely  Some effect on MY ability to drive safely  Moderate effect on MY ability to drive safely  Major effect on MY ability to drive safely	ely				
45)	Eating while driving  No effect on MY ability to drive safely  Minimal effect on MY ability to drive safely  Some effect on MY ability to drive safely  Moderate effect on MY ability to drive safely	fely				
46)	Driving in bad weather  No effect on MY ability to drive safely  Minimal effect on MY ability to drive safely  Some effect on MY ability to drive safely  Moderate effect on MY ability to drive safely	fely				
	Please indicate the degree to which you feel o drive safely.	the followin	ng behaviors	have an adverse impac	ct on OTHER DRI	VERS ability
		No Impact	Minor Impact	Somewhat of an Impact	Moderate Impact	Major Impact
471	Placing a phone call with a cell phone	0	Α.	А	0	0

4′	while driving		0	)	0	0
48)	Receiving a phone call with a cell phone while driving	0	0	0	0	0
49)	Talking on a cell phone while driving	0	0	0	0	0
50)	Reading a text message while driving	0	0	0	0	0
51)	Sending a text message while driving	0	0	0	0	0
52)	Searching for a CD in your CD case while driving	0	0	0	0	0
53)	Eating while driving	0	0	0	0	0
54)	Driving in bad weather	0	0	0	0	0

Please respond to the following with the provided scale.

		Strongly Disagree	Disagree	Neither agree/disagree	Agree	Strongly Agree
55)	I can safely maintain control of the vehicle under different road conditions	0	0	0	0	0
56)	I am able to ignore passenger distractions while driving	0	0	0	0	0

Continue ONLY when finished. You will be unable to return or change your answers.

Continue to Next Page

powered by www.psychdata.com

## (PREVIEW MODE: Responses will NOT be stored.)

		Strongly Disagree	Disagree	Neither agree/disagree	Agree	Strongly Agree
57)	I can safely drive at different times of the day	0	0	0	Θ	0
58)	I can drive without distraction or impairment from stress or fatigue	0	0	0	0	0
59)	I drive with adequate safety margins in traffic	0	0	0	0	0
60)	I can identify potential hazards in traffic situations	0	0	0	0	0
61)	I am able to predict immediate hazards while driving	0	0	0	0	0
62)	I am comfortable driving at highway speeds (70mph)	0	0	0	0	0
63)	I can avoid obstacles and potential road hazards if necessary	0	0	0	0	0
64)	I can maintain control of the vehicle in an emergency situation	0	0	0	0	0
65)	I would like to explore strange places	0	0	0	0	0
66)	I like to do frightening things	0	0	0	0	0
67)	I like wild parties	0	0	0	0	0
68)	I get restless when I spend too much time at home	0	0	0	0	0
69)	I would like to take off on a trip with no pre- planned routes	0	0	0	0	0
70)	I would like to try parachute-jumping	0	0	0	0	0
71)	I like new and exciting experiences, even if I have to break the rules	0	0	0	0	0
72)	I prefer friends who are excitingly unpredictable	0	0	0	0	0

73)	Have you been involved in an accident while driving (not as a passenger)? $\bigcirc$ Yes $\bigcirc$ No
74)	How many accidents have you been involved in as the driver?
*75)	Would you report some details about one ore more of the accidents in which you were the driver?  Ores  No
	Continue ONLY when finished. You will be unable to return or change your answers.
	Continue to Next Page

powered by www.psychdata.com

	(PREVIEW MODE: Responses will NOT be stored.)
76)	What was your age at the time of the accident?
77)	How many passengers were in your vehicle at the time of the accident?
78)	How many vehicles were involved in the accident?
79)	What was the degree of injury due to the accident?  No Injuries  Minor Injuries  Moderate Injuries- requiring medical attention, but no hospitalization  Serious Injuries- requiring hospitalization
80)	What was the property/vehicle damage as a result of the accident?  Vehicle Totaled  > \$1,000 in damages  < \$1,000 in damages
*81)	Do you have another accident to report?  Yes  No
	Continue ONLY when finished. You will be unable to return or change your answers.  Continue to Next Page
	powered by www.psychdata.com

	(PREVIEW MODE: Responses will NOT be stored.)
	(FREVIEW MODE, Responses will NOT be Stored.)
82)	What was your age at the time of the accident?
83)	How many passengers were in your vehicle at the time of the accident?
84)	How many vehicles were involved in the accident?
85)	What was the degree of injury due to the accident?
	No Injuries Minor Injuries
	Moderate Injuries- requiring medical attention, but no hospitalization
	Serious Injuries- requiring hospitalization
86)	What was the property/vehicle damage as a result of the accident?  Ovehicle Totaled
	> \$1,000 in damages
	O < \$1,000 in damages
_	
*87)	Do you have another accident to report?
	○ Yes
	○ No
	Continue ONLY when finished. You will be unable to return or change your answers.
	Continue to Next Page
	Continue to Next Fage
	powered by www.psychdata.com
	powered by www.psychdata.com

	(PREVIEW MODE: Responses will NOT be stored.)
88)	What was your age at the time of the accident?
89)	How many passengers were in your vehicle at the time of the accident?
90)	How many vehicles were involved in the accident?
91)	What was the degree of injury due to the accident?  No Injuries  Minor Injuries
	Moderate Injuries- requiring medical attention, but no hospitalization
	Serious Injuries- requiring hospitalization
	Serious Injuries- requiring hospicalization
92)	What was the property/vehicle damage as a result of the accident?
	Ovehicle Totaled
	> \$1,000 in damages
	○ < \$1,000 in damages
*021	Do you have another accident to report? This will be the last accident information you will be asked about even if you
93)	have been involved in more than 4 accidents.
	Yes
	○ No
	O NO
	Continue ONLY when finished. You will be unable to return or shapes your answers
	Continue ONLY when finished. You will be unable to return or change your answers.
	Continue to Next Page
	powered by www.psychdata.com
	r

	(PREVIEW MODE: Responses will NOT be stored.)
<b>94)</b> V	What was your age at the time of the accident?
95) H	How many passengers were in your vehicle at the time of the accident?
96) H	dow many vehicles were involved in the accident?
97)	What was the degree of injury due to the accident?  No Injuries  Minor Injuries  Moderate Injuries- requiring medical attention, but no hospitalization Serious Injuries- requiring hospitalization
98)	What was the property/vehicle damage as a result of the accident?  Vehicle Totaled  > \$1,000 in damages  < \$1,000 in damages
	Continue to Next Page  Continue to Next Page  powered by www.psychdata.com

## **Appendix G: Driver Education Instructor Survey Results**

	Respo	nse	Frequency	Valid Percent
	·	I've taught within the last year	60	72.3
l	More	than a year but less than three years	6	7.2
How long has it been since	It has bee	n over three years since I have taught	17	20.5
you've taught driver's education?		Total	83	100.0
		Missing System	3	
		Total	86	
	Respo	nse	Frequency	Valid Percent
		0	2	2.3
		1	5	5.8
		2	5	5.8
		3	8	9.4
		4	3	3.5
		5	3	3.5
	6		8	9.3
		8	6	7
		9	1	1.2
		10	6	7
_		13	2	2.4
_		15	4	4.7
_		16	5	5.8
How many years have you		17	4	4.7
taught driver's education?		18	2	2.3
taught unver 3 caucation:			3	3.5
_	20		ა 1	1.2
_	22		•	
	23		2	2.4
	24		1	1.2
_	25		2	2.3
_	26		2	2.3
_	29		1	1.2
_	30		4	4.7
	32		1	1.2
		38	2	2.4
		39	1	1.2
		Total	86	100
			2	2.3
	Respo			Valid Percent
		Unchecked	85	98.8
	Commercial School	Checked	1	1.2
<u> </u>		Total	86	100.0
	<u> </u>	Unchecked	78	90.7
	Individual	Checked	8	9.3
		Total	86	100.0
Did you toach driver's		Unchecked	74	86.0
Did you teach driver's education through any of	Other Private Provider	Checked	12	14.0
the following:		Total	86	100.0
<del> </del>		Unchecked	14	16.3
	Dublic High School	Checked	62	72.1
	Public High School	public and other context	10	11.6
	Γ	Total	86	100.0
		Unchecked	84	97.7
	Community College	Checked	2	2.3
ı	Total		86	100.0

	Response	Frequency	Valid Percent
Did you teach driver's	1.00		23.5
education through any of	2.00	62	76.5
the following: Instructor for	Total	81	100.0
commercial, individual,	Missing System	5	
private or public school?	Total	86	
	Intiver's   1.00   19   19   19   19   19   19   19	Frequency	Valid Percent
			6.0
Where did you complete	,		59.0
your certification as a	Other (Please specify)		34.9
driver's education	Total		100.0
instructor?	Missing System		
	Total	86	
	Response	Frequency	Valid Percent
			66.3
	·		1.2
			1.2
			2.4
			1.2
Where did you complete	, ,		1.2
Where did you complete your certification as a	3		3.5
driver's education	National Safety Council Defensive Driver Program		1.2
instructor: Other	Some from SDSU some from Northern		1.2
	South Dakota Safety Council		4.8
	South Dakota State University		5.8
	St. Cloud State		2.4
	The South Dakota Safety Council		1.2
	University of South Dakota		8.7
	Total	86	100.0

1971   2   2.3   1972   1   1.2		Response	Frequency	Valid Percent
1972   1   1.2     1973   1   1.2     1973   1   1.2     1973   1   1.2     1975   4   4.7     1976   3   3.5     1977   2   2.3     1978   1   1.2     1979   1   1.2     1980   1   1.2     1982   3   3.5     1982   3   3.5     1982   3   3.5     1988   1   1.2     1988   1   1.2     1988   3   3.5     1998   1   1.2     1998   1   1.2     1998   3   3.5     1999   5   5.8     1999   5   5.8     1999   5   5.8     1999   7   1   1.2     1998   1   1.2     1999   1   1.2     1999   1   1.2     1999   1   1.2     1999   1   1.2     1999   1   1.2     1999   2   2.3     1999   3   3.5     1999   3   3.5     1999   3   3.5     1990				
1973   1   1.2   1.2   1974   2   2.3   1975   4   4.7   1976   3   3.5   1977   2   2.3   1977   2   2.3   1977   2   2.3   1977   2   2.3   1977   1   1.2   1979   1   1.2				
1974   2   2.3   1975   4   4.7   1976   3   3.5   1977   2   2.3   1978   1   1.2   1980   1   1.2   1980   1   1.2   1980   1   1.2   1980   1   1.2   1980   1   1.2   1980   1   1.2   1980   1   1.2   1980   1   1.2   1980   1   1.2   1980   1   1.2   1980   1   1.2   1980   1   1.2   1985   2   2.3   1986   1   1.2   1988   3   3.5   1985   2   2.3   1986   1   1.2   1988   3   3.5   1986   1   1.2   1988   3   3.5   1980   1   1.2   1990   5   5.8   1990				
1975   4   4.7     1976   3   3.5     1977   2   2.3     1978   1   1.2     1979   1   1.2     1982   3   3.5     1983   3   3.5     1983   3   3.5     1983   3   3.5     1985   2   2.3     1986   1   1.2     1988   3   3.5     1990   5   5.8     1990   5   5.8     1990   1   1.2     1990   5   5.8     1991   1   1.2     1992   2   2.3     2.3     3.5     1992   2   2.3     1993   2   2.4     40ftwer's education instructor?   1995   1   1.2     1997   1   1.2     1997   1   1.2     1998   1   1.2     1999   2   2.3     1998   1   1.2     1999   2   2.3     1999   2   2.3     2000   3   3.5     2001   3   3.5     2002   5   5.8     2003   3   3.5     2004   3   3.5     2005   4   4.7     2006   3   3.5     2007   6   7.1     2008   2   2.3     1 must re-certify every year, 1     1.2     Not sure   2   2.4     University of South Dakola   1   1.2     Not sure   2   2.4     University of South Dakola   1   1.2     1   10				
1976   3   3.5     1977   2   2.3     1978   1   1.2     1980   1   1.2     1982   3   3.5     1982   3   3.5     1985   2   2.3     1985   2   2.3     1986   1   1.2     1988   3   3.5     1998   3   3.5     1999   5   5.8     1990   5   5.8     1991   1   1.2     1992   2   2.3     1994   2   2.3     1995   1   1.2     1997   1   1.2     1998   1   1.2     1998   1   1.2     1999   2   2.3     1999   3   3.5     1990   5   5.8     1991   1   1.2     1992   2   2.3     1995   1   1.2     1996   1   1.2     1997   1   1.2     1998   1   1.2     1999   2   2.3     1999   3   3.5     2000   3   3.5     2001   1   1.2     2002   5   5.8     2003   3   3.5     2004   3   3.5     2005   4   4.7     2006   3   3.5     2007   6   7.1     2008   2   2.3     1 must re-certify every year, 1     2008   2   2.3     1 must re-certify every year, 1     2009   4   4.7     2009   5   5.8     2009   5   5.8     2009   6   7.1     2009   7   1.2     2009   8   2   2.3     1 must re-certify every year, 1     1.2     2009   6   7.1     2009   7				
1977   2   2.3   1978   1   1.2   1.2   1980   1   1.2   1980   1   1.2   1980   1   1.2   1980   1   1.2   1980   1   1.2   1982   3   3.5   1985   2   2.3   1986   1   1.2   1988   3   3.5   1986   1   1.2   1988   3   3.5   1986   1   1.2   1988   3   3.5   1986   1   1.2   1988   3   3.5   1986   1   1.2   1988   3   3.5   1986   1   1.2   1988   3   3.5   1991   1   1.2   1992   2   2.3   1992   2   2.3   1993   2   2.4   1994   2   2.3   1994   2   2.3   1995   1   1.2   1996   1   1.2			3	
1979   1   1.2			2	
1980   1   1.2		1978	1	1.2
1982   3   3.5     1983   3   3.5     1986   1   1.2     1986   1   1.2     1988   3   3.5     1990   5   5.8     1991   1   1.2     1991   1   1.2     1992   2   2.3     1993   2   2.4     2.4     3.5   3.5     3.5     3.5     3.5     3.5     3.6     3.7     3.8     3.8     3.8     3.8     3.8     3.8     3.8     1998   3     3.5     1999   5   5.8     1991   1     1.2     2.2     3.8     1992   2     2.3     1995   1     1.2     1997   1     1.2     1998   1     1.2     1999   2     2.3     1999   2     2.3     3.5     4     4     5     6     7     7     8     10		1979	1	1.2
1983   3   3.5     1985   2   2.3     1986   1   1.2     1988   3   3.5     1990   5   5.8     1991   1   1.2     1992   2   2.3     1993   2   2.4     2003   3   2   2.4     2004   3   3.5     2004   3   3.5     2005   4   4.7     2006   3   3.5     2007   6   7.1     2008   2   2.3     1 must re-certify every year.   1   1.2     2007   6   7.1     2008   2   2.3     1 must re-certify every year.   1   1.2     2009   3   3.5     2001   3   3.5     2003   3   3.5     2004   3   3.5     2005   4   4.7     2006   3   3.5     2007   6   7.1     2008   2   2.3     2009   3   3.5     2009   4   4.7     2009   5   5.8     2000   6   7.1     2008   2   2.3     2009   6   7.1     2009   7   6   7.1     2009   7   6   7.1     2009   7   7   7     21.0     2009   7   7   7     21.0     2009   7   7     21.0     2001   7   7     2010   7     2010   7     2011   7		1980	1	1.2
1985   2   2.3		1982	3	3.5
1986   1   1.2		1983	3	3.5
Mhat year did you finish   1988   3   3.5   1990   5   5.8   1991   1   1.2   1.3		1985	2	2.3
What year did you finish your certification as a driver's education instructor?    1992   2   2.3     1993   2   2.4     1995   1   1.2     1996   1   1.2     1997   1   1.2     1997   1   1.2     1997   1   1.2     1998   1   1.2     1999   2   2.3     1999   2   2.3     1999   2   2.3     1999   2   2.3     1999   2   2.3     1999   2   2.3     1999   2   2.3     2000   3   3.5     2001   1   1.2     2002   5   5.8     2003   3   3.5     2004   3   3.5     2004   3   3.5     2005   4   4.7     2006   3   3.5     2007   6   7.1     2008   2   2.3     I must re-certify every year.   1   1.2     Not sure   2   2.4     University of South Dakota   1   1.2     Not sure   2   2.4     University of South Dakota   1   1.2     Total   86   100     Response   Frequency   Valid Percent     Average   17   21.0     Average   17   21.0     Average   18   100.0     Total   81   100.0     Total   82   100.0     Total   83   100.0     Total   84   100.0     Total		1986	1	1.2
What year did you finish your certification as a diriver's education instructor?    1992   2   2.3				
What year did you finish your certification as a driver's education instructor?         1993         2         2.4           driver's education instructor?         1995         1         1.2           1995         1         1.2         1995         1         1.2           1998         1         1.2         1997         1         1.2         1998         1         1.2         1998         1         1.2         1998         1         1.2         1998         1         1.2         1998         1         1.2         1998         1         1.2         1.2         1998         1         1.2         2000         3         3.5         2000         3         3.5         2000         3         3.5         3.5         2001         1         1.2         2.2         4         4.7         2006         3         3.5         3.5         2007         6         7.1         2.0         2         2.3         3         1.2 <t< td=""><td></td><td></td><td>5</td><td></td></t<>			5	
your certification as a driver's education instructor?    1995				
driver's education instructor?	What year did you finish			
instructor?    1995	your certification as a			
1997   1   1.2     1998   1   1.2     1999   2   2.3     2000   3   3.5     2001   1   1.2     2002   5   5.8     2003   3   3.5     2004   3   3.5     2005   4   4.7     2006   3   3.5     2007   6   7.1     2008   2   2.3     I must re-certify every year.   1   1.2     Not sure   2   2.4     University of South Dakota   1   1.2     Not sure   2   2.4     University of South Dakota   1   1.2     Response   Frequency   Valid Percent     Total   86   100     Response   Frequency   Valid Percent     Total   86   100     Total   81   100.0				
1998   1   1.2   1999   2   2.3   2000   3   3.5   2001   1   1.2   2002   5   5.8   2003   3   3.5   2004   3   3.5   2004   3   3.5   2004   3   3.5   2004   3   3.5   2005   4   4.7   2006   3   3.5   2007   6   7.1   2006   3   3.5   2007   6   7.1   2008   2   2.3   2.3   2.0   2.	Instructor?			
1999   2   2.3   2000   3   3.5   2001   1   1.2   2002   5   5.8   2003   3   3.5   2004   3   3.5   2004   3   3.5   2004   3   3.5   2005   4   4.7   2006   3   3.5   2007   6   7.1   2008   2   2.3   2007   6   7.1   2008   2   2.3   2008   2   2.3   2008   2   2.3   2008   2   2.3   2008   2   2.3   2008   2   2.3   2008   2   2.3   2008   2   2.3   2008   2   2.3   2008   2   2.3   2008   2   2.3   2008   2   2.3   2008   2   2.3   2008   2   2.3   2008   2   2.3   2008   2   2.3   2008   2   2.3   2.3   2008   2   2.3   2.3   2008   2   2.3   2.3   2.3   2008   2   2.3   2				
2000   3   3.5				
Response   Prequency   Valid Percent				
Response   Prequency   Valid Percent				
2003   3   3.5     2004   3   3.5     2005   4   4.7     2006   3   3.5     2007   6   7.1     2008   2   2.3     I must re-certify every year.   1   1.2     Not sure   2   2.4     University of South Dakota   1   1.2     4   University of South Dakota   1   1.2     6   7     Total   86   100     Response   Frequency Valid Percent     In addition to your original coursework for certification, have you completed any continuing education training for driver's   5				
2004   3   3.5     2005   4   4.7     2006   3   3.5     2007   6   7.1     2008   2   2.3     I must re-certify every year.   1   1.2     Not sure   2   2.4     University of South Dakota   1   1.2     6   7     Total   86   100     Response   Frequency Valid Percent     In addition to your original coursework for certification, have you completed any continuing education training for driver's   5     Total   81   100.0     Missing System   5				
2005   4   4.7				
2006   3   3.5				
2007   6   7.1				
Response   Prequency   Valid Percent				
I must re-certify every year. 1 1.2  Not sure 2 2.4  University of South Dakota 1 1.2  6 7  Total 86 100  Response Frequency Valid Percent In addition to your original coursework for certification, have you completed any continuing education training for driver's				
Not sure 2 2.4  University of South Dakota 1 1.2  6 7  Total 86 100  Response Frequency Valid Percent In addition to your original coursework for certification, have you completed any continuing education training for driver's  Not sure 2 2.4  University of South Dakota 1 1.2  Frequency Valid Percent  No 64 79.0  Missing System 5				
University of South Dakota 1 1.2 6 7 Total 86 100  Response Frequency Valid Percent In addition to your original coursework for certification, have you completed any continuing education training for driver's				
Response Frequency Valid Percent In addition to your original coursework for certification, have you completed any continuing education training for driver's    6   7     700     86   100     7   21.0     64   79.0     81   100.0     7   21.0     81   100.0				
Response Frequency Valid Percent In addition to your original coursework for certification, have you completed any continuing education training for driver's  Total 86 100  Response Frequency Valid Percent  Yes 17 21.0  64 79.0  Missing System 5		Shirt only of South Burketu		
Response Frequency Valid Percent In addition to your original coursework for certification, have you completed any continuing education training for driver's  Response  Yes 17 21.0  64 79.0  75 181 100.0  Missing System 5		Total		
In addition to your original coursework for certification, have you completed any continuing education training for driver's  In addition to your original Yes 17 21.0  No 64 79.0  No 181 100.0  Missing System 5				
coursework for certification, have you completed any continuing education training for driver's No 64 79.0  Mo 64 79.0  Total 81 100.0  Missing System 5	In addition to your original			
have you completed any continuing education training for driver's  Total 81 100.0  Missing System 5	coursework for certification,		64	
continuing education training for driver's Missing System 5				
education instruction? Total 86	training for driver's	Missing System	5	
	education instruction?	Total	86	

	Resp	oonse	Frequency	Valid Percent
		Unchecked?	70	81.4
		2007 Alive at 25 program	1	1.2
		At Northern State University 1993-1994	1	1.2
	, ,	uired to re-certify with the Safety Council	1	1.2
	Governor's Highway Safety Conferen	nce (sometime in the late 1980s or early 1990s	1	1.2
	ŀ	luron College, Northern State University	1	1.2
		efensive Driving National Safety Council esota Safety Council in St. Paul in 1999.	1	1.2
		e safety class at Northern, around 1983.	1	1.2
Please indicate when and where you completed this continuing education training.	I work at updating my Drivers Ed cou for Seniors. I also explore new progr review coursework requirements from o	rsework by following the AARP program ams with AAA, Alive at 25 program, and other states. I have nephews in Georgia, All training has been independent study.	1	1.2
9.		Motorcycle Safety Foundation	1	1.2
		nunity college-1977 Mankato State-1978	1 1	1.2
		tate universitycompleted a minor in DE	1 1	1.2 1.2
		orthern State University, Aberdeen, S.D. erre, Sioux Falls, Rapid City & Spearfish.	1	1.2
		ate 1971 Northern State 1999 and 2004	1	1.2
		ation - 2009 - Online course with DDN 7		
		hours	1	1.2
	Summer school at Chadron State Col	lege = 1972 Workshop at Kearney State College = 1973 (?)	1	1.2
		Total	86	100.0
	Resp	oonse	Frequency	Valid Percent
		Unchecked	75	94.9
	AAA Driver Improvement Program	Checked	4	5.1
		Total	79	100.0
		Missing System Total	7	
		Unchecked	86 55	69.6
		Checked	24	30.4
	AAA Driver Safety Brochures	Total	79	100.0
		Missing System	7	
		Total	86	
	AAA How to Drive	Unchecked	70	88.6
		Checked	9	11.4
What published classroom		Total	79	100.0
		Missing System	7	
textbook/curriculum/		Total	86	04.0
materials do you currently use?	AAA Licensed to Learn	Unchecked	75	94.9
430.		Checked Total	<u>4</u> 79	5.1 100.0
		Missing System	7	100.0
		Total	86	
	AAA Responsible Driving	Unchecked	47	59.5
		Checked	32	40.5
		Total	79	100.0
		Missing System	7	
		Total	86	
	AAA Teaching Your Teens to ????	Unchecked	72	91.1
		Checked	7	8.9
		Total	79	100.0
i	Ī	Missing System	7	ı İ
		Total	86	

	Resi	oonse	Frequency	Valid Percent
		Unchecked	77	97.5
	ADTSEA Curriculum	Checked	2	2.5
		Total	79	100.0
		Missing System	7	
		Total	86	
		Unchecked	45	57.0
		Checked	34	43.0
	Drive Right (Prentice Hall)	Total	79	100.0
		Missing System	7	
		Total	86	
		Unchecked	77	97.5
	Handbook Plus/Today's Handbook	Checked	2	2.5
Handbo Plus (Pro License What published classroom textbook/curriculum/ materials do you currently use?  Nationa Driving	Plus (Propulsion/NTSA International)	Total		100.0
	The Copulation of the contained of the contained of the copulation	Unchecked   Checked   Ch		
			Unchecked	
		Unchecked		92.4
What published classroom textbook/curriculum/ materials do you currently	License to Drive (Alliance for Safe			7.6
	Driving)			100.0
	9/			
				88.6
use?	National Safety Council Defensive			11.4
	Driving Program (DDC-4/6/8, etc.)			100.0
		***		
				97.5
	TeenSMART (Prentice			2.5
	Hall/ADEPTDriver)			100.0
	,			
				40.5
				40.5
	CDDOT D' L' M			59.5
	SDDOT Driver License Manual			100.0
		<u> </u>		
				/7.1
				67.1 32.9
	Other (Please specify)			100.0
	Other (Flease specify)	ļ		100.0
		Total		69.8
	Alive at 25 Law	/ Enforcement Defensive Driving Course		1.2
				1.2
	Drive Right - Scott Foresman and company Text Book Skills Applications  Driver-Zed Manage the Risks Master ther Road			1.2
		l. Videos and insurance company videos		1.2
	i dia bilvoi eu	Ford Series Driving Training/Videos		1.2
		Have not taught DE for over 30 Years		1.2
Please specify "Other"		I am no longer teaching DE	1	1.2
		I only teach Behind the Wheel	1	1.2
	I only tea	ach the driving section, so I am not sure.	1	1.2
		and DVDs that I have collected over the		
		years.	1	1.2
		internet sites	1	1.2
		s pertaining to Driving Safety/Awareness	1	1.2
	miscellaneous videos, web sites, an	d articles I have collected over the years	1	1.2

		NA	1	1.2
	now articles high	hway patrol visits, insurance agent visits	1	1.2
		use MSF curriculum for motorcycle rider education	1	1.2
		none	1	1.2
		Responsible Driving Glencoe	1	1.2
		Responsible Driving by Glencoe	1	1.2
		Responsible Driving (Glencoe)	1	1.2
	Self made material bas	sed on the South Dakota Driving Manuel	1	1.2
	South Dakota Drivers Licens	se Manual, and the Alive at 25 program.	1	1.2
	Tom	norrow's Driver - Houghton Mifflin - 1986	1	1.2
		Tomorrow's Drivers	1	1.2
		Tomorrow's Drivers (Houghton-Mifflin)	1	1.2
	Various broc	hures, Ford Motor Company -Drive right	1	1.2
		Total	86	100.0
	Resp	oonse	Frequency	Valid Percent
		Unchecked	61	77.2
		Checked	18	22.8
	Cost	Total	79	100.0
		Missing System	7	
		Total	86	00.7
		Unchecked	78	98.7
	Quality	Checked Total	1 79	1.3 100.0
	Quality	Missing System	7	100.0
		Total	86	
		Unchecked	75	94.9
If you have never used		Checked	4	5.1
published curriculum	No need to update materials	Total	79	100.0
materials, please indicate	The modules appeared materials	Missing System	7	
why: Cost		Total	86	
		Unchecked	72	91.1
		Checked	7	8.9
	Didn't know what materials were available	Total	79	100.0
	avaliable	Missing System	7	
		Total	86	
		Unchecked	76	96.2
		Checked	3	3.8
	Difficult to order/purchase	Total	79	100.0
		Missing System	7	
		Total	86	

	Response	Frequency	Valid Percent
	8	3	3.5
On average, how many students do you have in class at a time?  How many students take driver's education per year at your organization?	10	2	2.4
	12	4	4.7
	13	1	1.2
	15	6	7
	17	1	1.2
	20	7	8.4
	22	2	2.3
	24	0	1.2
	B   3   10   2   4   13   1   15   6   17   1   1   1   1   1   1   1   1	15	
On average, how many		8 3 10 2 112 4 113 1 115 6 117 1 120 7 121 2 24 1 1225 12 28 1 30 11 33 3 35 7 36 1 37 1 40 7 45 2 60 1 40 1 40 7 45 2 60 1 40 1 40 1 40 2 60 1 40 1 40 1 40 2 60 1 40 1 40 1 40 1 40 1 40 2 60 1 40 1 40 1 40 1 40 1 40 1 40 1 40 1 4	1.2
students do you have in	werage, how many into do you have in at a time?  Missing Systemany students take 's education per year ur organization?		12.8
How many students take driver's education per year			3.5
	35	7	7.2
		1	1.2
			1.2
students do you have in class at a time?  How many students take driver's education per year			8.4
			2.4
			1.2
			1.2
			2.4
			10.5
			100
			Valid Percent
			1.2
			2.3
			3.5
			1.2
			1.2
How many students take driver's education per year			1.2
			4.7
			4.7
	32		
	0.5		1.2
		1	1.2
	36	1 1	1.2 1.2
	36 40	1 1 4	1.2 1.2 4.7
How many students take driver's education per year at your organization?	36 40 45	1 1 4 2	1.2 1.2 4.7 2.4
	36 40 45 50	1 1 4 2 2	1.2 1.2 4.7 2.4 2.3
How many students take	36 40 45 50 55	1 1 4 2 2 3	1.2 1.2 4.7 2.4 2.3 3.5
How many students take driver's education per year	36 40 45 50 55 60	1 1 4 2 2 2 3 6	1.2 1.2 4.7 2.4 2.3 3.5
How many students take driver's education per year at your organization?	36 40 45 50 55 60 55	1 1 4 2 2 2 3 6	1.2 1.2 4.7 2.4 2.3 3.5 7
How many students take driver's education per year at your organization?	36 40 45 50 55 60 65 70	1 1 4 2 2 2 3 6 1	1.2 1.2 4.7 2.4 2.3 3.5 7 1.2
How many students take driver's education per year at your organization?	36 40 45 50 55 60 65 70	1 1 4 2 2 2 3 6 1 1	1.2 1.2 4.7 2.4 2.3 3.5 7 1.2 1.2
How many students take driver's education per year at your organization?	36 40 45 50 55 60 65 70 80	1 1 4 2 2 3 6 1 1 1	1.2 1.2 4.7 2.4 2.3 3.5 7 1.2 1.2
How many students take driver's education per year at your organization?	36 40 45 50 55 60 65 70 80 90	1 1 4 2 2 3 6 1 1 1 1	1.2 1.2 4.7 2.4 2.3 3.5 7 1.2 1.2 1.2
How many students take driver's education per year at your organization?	36 40 45 50 55 60 65 70 80 90 96	1 1 4 2 2 3 6 1 1 1 1 1 3	1.2 1.2 4.7 2.4 2.3 3.5 7 1.2 1.2 1.2 1.2 1.2 3.5
How many students take driver's education per year at your organization?	36 40 45 50 55 55 60 60 65 70 80 90 90 100	1 1 4 2 2 3 6 1 1 1 1 1 3	1.2 1.2 4.7 2.4 2.3 3.5 7 1.2 1.2 1.2 1.2 1.2 1.2
How many students take driver's education per year at your organization?	36 40 45 50 55 60 60 65 70 80 90 90 96	1 1 4 2 2 3 6 1 1 1 1 1 3 1	1.2 1.2 4.7 2.4 2.3 3.5 7 1.2 1.2 1.2 1.2 1.2 1.2
How many students take driver's education per year at your organization?	36 40 40 45 50 50 55 60 60 65 70 80 90 90 100 110 120	1 1 4 2 2 2 3 6 1 1 1 1 3 1 1	1.2 1.2 4.7 2.4 2.3 3.5 7 1.2 1.2 1.2 1.2 1.2 1.2 1.2
How many students take driver's education per year at your organization?	36 40 40 45 50 50 55 60 60 65 70 80 90 90 100 110 120 125	1 1 4 2 2 3 6 1 1 1 1 3 1 1 1	1.2 1.2 4.7 2.4 2.3 3.5 7 1.2 1.2 1.2 1.2 1.2 1.2 1.2 1.2 1.2 1.2
How many students take driver's education per year at your organization?	36 40 40 45 50 50 55 60 60 65 70 80 90 90 100 110 120 125	1 1 4 2 2 3 6 1 1 1 1 3 1 1 1 1 1	1.2 1.2 4.7 2.4 2.3 3.5 7 1.2 1.2 1.2 1.2 1.2 1.2 1.2 1.2 1.2 1.2
How many students take driver's education per year at your organization?	36 40 40 45 50 50 55 60 60 65 70 80 90 90 100 110 110 120 125	1 1 4 2 2 3 6 1 1 1 1 3 1 1 1 1 1 1 1	1.2 1.2 4.7 2.4 2.3 3.5 7 1.2 1.2 1.2 1.2 1.2 1.2 1.2 1.2 2.3.5 1.2 1.2 2.3
How many students take driver's education per year at your organization?	36 40 40 45 50 50 55 60 60 65 70 80 90 90 100 110 120 125 125	1 1 4 2 2 3 6 1 1 1 1 1 3 1 1 1 1 1 1 1 2	1.2 1.2 4.7 2.4 2.3 3.5 7 1.2 1.2 1.2 1.2 1.2 1.2 1.2 2.3 5 1.2 1.2 1.2 1.2 1.2 1.2 1.2 1.2 1.2 1.2
How many students take driver's education per year at your organization?	36 40 40 45 50 50 55 60 60 65 70 80 90 90 100 110 110 120 125	1 1 4 2 2 3 6 1 1 1 1 3 1 1 1 1 1 1 1	1.2 1.2 4.7 2.4 2.3 3.5 7 1.2 1.2 1.2 1.2 1.2 1.2 1.2 1.2 2.3.5 1.2 1.2 2.3

What is the cost to students or driver's education?  What is the cost to students or driver's education?  What is the cost to students or driver's education?  What is the cost to students or driver's education?  What is the cost to students or driver's education?  What is the cost to students or driver's education?  What is the cost to students or driver's education?  What is the cost to students or driver's education?  What is the cost to students or driver's education?  What is the cost to students or driver's education?  What is the cost to students or driver's education?  What is the cost to students or driver's education?  Substitute of the cost to students or driver's education.  Substitute of the cost to students or driver's educat				
Section   Sect				
330				
Materials   Mate				
Solid   1   1.2				
What is the cost to students or driver's education?  ### Cost of the		450	1	1.2
Not Sure   8   9.6		500	1	1.2
Nest		600	1	1.2
Response		Not Sure		9.6
Response				10.5
What is the cost to students or driver's education?  What is the cost to students or driver's education?  What is the cost to students or driver's education?  What is the cost to students or driver's education?  What is the cost to students or driver's education?  What is the cost to students or driver's education?  What is the cost to students or driver's education?  What is the cost to students or driver's education?  What is the cost to students or driver's education?  What is the cost to students or driver's education?  What is the cost to students or driver's education?  What is the cost to students or driver's education?  Substitute of the cost to students or driver's education.  Substitute of the cost to students or driver's educat		Total	86	100
S50   3   3.5     \$75   3   3.5     \$100   5   5.8     \$120   1   1.2     \$125   3   3.5     \$130   2   2.4     \$135   1   1.2     \$150   4   4.8     \$150   4   4.8     \$160   3   3.5     \$175   9   10.8     \$200   8   9.6     \$210   1   1.2     \$220   8   9.6     \$210   1   1.2     \$225   6   7.2     \$240   2   2.3     \$245   2   2.4     \$250   4   4.8     \$250   4   4.8     \$275   1   1.2     \$280   1   1.2     \$290   1   1		Response	Frequency	Valid Percent
S75   3   3.5     \$100   5   5.8     \$120   1   1.2     \$125   3   3.5     \$135   2   2.4     \$135   1   1.2     \$150   4   4.8     \$160   3   3.5     \$175   9   10.8     \$160   3   3.5     \$175   9   10.8     \$200   8   9.6     \$210   1   1.2     \$220   1   1.2     \$220   1   1.2     \$221   1   1.2     \$225   6   7.2     \$240   2   2.3     \$245   2   2.4     \$250   4   4.8     \$275   1   1.2     \$290   1   1.2     \$300   1				4.7
S100   5   5.8     \$120   1   1.2     \$125   3   3.5     \$130   2   2.4     \$130   2   2.4     \$135   1   1.2     \$150   4   4.8     \$160   3   3.5     \$175   9   10.8     \$200   8   9.6     \$210   1   1.2     \$220   8   9.6     \$210   1   1.2     \$210   1   1.2     \$225   6   7.2     \$240   2   2.3     \$245   2   2.4     \$250   4   4.8     \$275   1   1.2     \$290   1   1.2     \$290   1   1.2     \$3300   1   1.2     \$3300   1   1.2     \$3300   1   1.2     \$3300   1   1.2     \$3300   1   1.2     \$3300   1   1.2     \$3300   1   1.2     \$3300   1   1.2     \$3300   1   1.2     \$350   1   1.2     \$		\$50	3	3.5
S120		\$75	3	3.5
S125   3   3.5     \$130   2   2.4     \$135   1   1.2     \$150   4   4.8     \$160   3   3.5     \$175   9   10.8     \$200   8   9.6     \$210   1   1.2     \$220   1   1.2     \$221   1   1.2     \$225   6   7.2     \$240   2   2.3     \$245   2   2.4     \$250   4   4.8     \$250   4   4.8     \$250   4   4.8     \$250   4   4.8     \$250   4   4.8     \$250   1   1.2     \$290   1   1.2     \$290   1   1.2     \$330   1   1.2     \$330   2   2.4     \$340   2   2.4     \$350   1   1.2     \$350   1		\$100	5	5.8
S125   3   3.5     \$130   2   2.4     \$135   1   1.2     \$150   4   4.8     \$160   3   3.5     \$175   9   10.8     \$200   8   9.6     \$210   1   1.2     \$220   1   1.2     \$221   1   1.2     \$225   6   7.2     \$240   2   2.3     \$245   2   2.4     \$250   4   4.8     \$250   4   4.8     \$250   4   4.8     \$250   4   4.8     \$250   4   4.8     \$250   1   1.2     \$290   1   1.2     \$290   1   1.2     \$330   1   1.2     \$330   2   2.4     \$340   2   2.4     \$350   1   1.2     \$350   1		\$120	1	1.2
What is the cost to students or driver's education?  What is the cost to students or driver's education?  What is the cost to students or driver's education?  What is the cost to students or driver's education?  What is the cost to students or driver's education?  What is the cost to students or driver's education?  \$200 8 9.6  \$210 1 1.2  \$2215 1 1.2  \$225 6 7.2  \$240 2 2.3  \$244 2 2.3  \$245 2 2.4  \$250 4 4.8  \$275 1 1.2  \$290 1 1.2  \$290 1 1.2  \$3300 1 1.2  \$3300 1 1.2  \$3300 2 2.4  \$3340 2 2.4  \$3340 2 2.4  \$3550 1 1.2  \$1 Depends 1 +1.2  Not Sure 7 8.4  Missing System 8 9.3			3	
What is the cost to students or driver's education?  What is the cost to students or driver's education?  What is the cost to students or driver's education?  What is the cost to students or driver's education?  What is the cost to students or driver's education?  What is the cost to students or driver's education?  \$200 8 9.6  \$210 1 1.2  \$2215 1 1.2  \$225 6 7.2  \$240 2 2.3  \$244 2 2.3  \$245 2 2.4  \$250 4 4.8  \$275 1 1.2  \$290 1 1.2  \$290 1 1.2  \$3300 1 1.2  \$3300 1 1.2  \$3300 2 2.4  \$3340 2 2.4  \$3340 2 2.4  \$3550 1 1.2  \$1 Depends 1 +1.2  Not Sure 7 8.4  Missing System 8 9.3				
What is the cost to students or driver's education?  What is the cost to students or driver's education?  What is the cost to students or driver's education?  What is the cost to students or driver's education?  \$200 8 9.6  \$210 1 1.2  \$215 1 1.2  \$225 6 7.2  \$240 2 2.3  \$244 2 2.3  \$245 2 2.4  \$250 4 4.8  \$275 1 1.2  \$290 1 1.2  \$3300 1 1.2  \$3300 1 1.2  \$3300 2 2.4  \$340 2 2.4  \$340 2 2.4  \$350 1 1.2  \$11 Depends 1 +1.2				
S160   3   3.5     S175   9   10.8     S200   8   9.6     S210   1   1.2     S215   1   1.2     S225   6   7.2     S240   2   2.3     S245   2   2.4     S250   4   4.8     S275   1   1.2     S290   1   1.2     S300   1   1.2     S300   1   1.2     S300   1   1.2     S490   1				
Strip   Stri				
S200   8   9.6				
What is the cost to students or driver's education?  What is the cost to students or driver's education?  \$225				
What is the cost to students or driver's education?       \$225       6       7.2         \$240       2       2.3         \$245       2       2.4         \$250       4       4.8         \$275       1       1.2         \$290       1       1.2         \$300       1       1.2         \$320       2       2.4         \$340       2       2.4         \$0-\$300       1       1.2         \$0-\$300       1       1.2         It Depends       1       +1.2         Not Sure       7       8.4         Missing System       8       9.3			1	1.2
or driver's education?  \$225		\$215	1	1.2
\$240   2   2.3				
\$245	for driver's education?	\$240	2	2.3
\$250		\$245	2	
\$275 1 1.2 \$290 1 1.2 \$290 1 1.2 \$300 1 1.2 \$320 2 2.4 \$3340 2 2.4 \$350 1 1.2 \$0-\$300 1 1.2 \$1 Depends 1 +1.2 Not Sure 7 8.4 Missing System 8 9.3				4.8
\$290 1 1.2 \$300 1 1.2 \$300 1 1.2 \$320 2 2.4 \$340 2 2.4 \$350 1 1.2 \$0-\$300 1 1.2  It Depends 1 +1.2 Not Sure 7 8.4 Missing System 8 9.3			1	
\$300 1 1.2 \$320 2 2.4 \$340 2 2.4 \$350 1 1.2 \$0-\$300 1 1.2 It Depends 1 +1.2 Not Sure 7 8.4 Missing System 8 9.3			1	
\$320 2 2.4 \$340 2 2.4 \$350 1 1.2 \$0-\$300 1 1.2 It Depends 1 +1.2 Not Sure 7 8.4 Missing System 8 9.3				
\$340 2 2.4 \$350 1 1.2 \$0-\$300 1 1.2 It Depends 1 +1.2 Not Sure 7 8.4 Missing System 8 9.3				
\$350 1 1.2 \$0-\$300 1 1.2 It Depends 1 +1.2 Not Sure 7 8.4 Missing System 8 9.3				
\$0-\$300 1 1.2  It Depends 1 +1.2  Not Sure 7 8.4  Missing System 8 9.3				
It Depends         1         +1.2           Not Sure         7         8.4           Missing System         8         9.3				
Not Sure         7         8.4           Missing System         8         9.3				
Missing System 8 9.3				
		Total		100

Classroom Instruction	3 2 .6 4 4 4 2 .6 00 2 .9 7 2 2 .5 00 .4 2 2 .3
Classroom Instruction	26
Classroom Instruction	.6 4 4 4 2 .6 00 2 .9 7 2 .5 2 .5 00 .4 2 2
Approximately how many hours do students complete in the curriculum you teach for each of the following:  Behind-the-Wheel Instruction  Behind-the-Wheel Ins	4 4 4 2 .6 00 2 .9 7 2 2 .5 00 .4 2 2 .3
Approximately how many hours do students complete in the curriculum you teach for each of the following:  Behind-the-Wheel Instruction  Behind-the-Wheel Ins	4 4 2 .6 00 2 .9 7 2 5 5 2 5 00 .4 2 2
Approximately how many hours do students complete in the curriculum you teach for each of the following:  Behind-the-Wheel Instruction  Behind-the-Wheel Ins	4 2 .6 .00 2 .9 .7 2 .5 .2 5 .00 .4 .2 .2 .3
Approximately how many hours do students complete in the curriculum you teach for each of the following:  Behind-the-Wheel Instruction  Behind-the-Wheel Ins	2 .6 .00 2 .9 .7 2 2 .5 .00 .4 2 2 .3
Approximately how many hours do students complete in the curriculum you teach for each of the following:  Behind-the-Wheel Instruction  It also be in the curriculum you teach for each of the following:  Behind-the-Wheel Instruction  It also be in the curriculum you teach for each of the surface in the curriculum you teach for each of the surface in the curriculum you teach for each of the following:  Behind-the-Wheel Instruction  It also be in the curriculum you teach for each of the surface in the curriculum you teach for each of the surface in the curriculum you teach for each of the surface in the curriculum you teach for each of the surface in the curriculum you teach for each of the surface in the curriculum you teach for each of the surface in the curriculum you teach for each of the surface in the curriculum you teach for each of the surface in the curriculum you teach for each of the surface in the curriculum you teach for each of the surface in the curriculum you teach for each of the surface in the curriculum you teach for each of the surface in the curriculum you teach for each of the surface in the curriculum you teach for each of the surface in	.6 00 2 .9 7 2 5 5 2 .5 00 .4 2 2 .3
Approximately how many hours do students complete in the curriculum you teach for each of the following:  Behind-the-Wheel Instruction  Behind-the-Wheel Ins	00 2 .9 7 2 5 2 .5 00 .4 2 2 .3
Approximately how many hours do students complete in the curriculum you teach for each of the following:    Behind-the-Wheel Instruction	2 .9 7 2 5 2 .5 00 .4 2 2 .3
Not sure   1   1   1   1   1   1   1   1   1	.9 7 2 5 2 5 00 .4 2 2 3
in the curriculum you teach for each of the following:    Behind-the-Wheel Instruction	7 2 5 2 .5 .00 .4 2 2 .3
for each of the following:    Behind-the-Wheel Instruction	2 5 2 5 .00 4 2 2 2 3
Behind-the-Wheel Instruction	5 2 .5 .00 .4 2 2 .3
12 3 3 3   Not Sure   1	2 .5 .00 .4 2 2 .3
Simulator Instruction	.5 00 .4 2 2 .3
Total 86   10	00 .4 2 2 .3
Simulator Instruction	.4 2 2 .3
10 1 1   1   1   1   1   1   1   1   1	2 2 .3 .00
Not sure	.3 00
Missing System   45   52     Total   86   10     Response   Frequency   Valid F     0   3   3     2   2   2	.3
Total   86   10     1	00
Response         Frequency         Valid F           0         3         3           2         2         2	
0 3 3 2 2 2	
2 2 2	
	2
6 40 46	
hours do students complete	
in the curriculum you teach In-Vehicle Observation 15 2 2	
for each of the following: In-	
18 1 1	
Not Sure 1 1	2
Missing System 22 25	.6
	00
Response Frequency Valid F	
4.5 1 1	
10 2 2	
12 1 1	
20 4 4	
24 1 1	
	9 2
	.4
instruction would you like to Classroom Instruction 35 4 4	
be required for each of the	8
	4
	2
More 1 1	
	2
	2
· · · · · · · · · · · · · · · · · · ·	
Missing System 11 12	.8

	1	۵۱		1.0
		0	1	1.2
	l <u> </u>	3	1	1.2
	<u> </u>	5 to 10	11	1.2
	<u> </u>	6	29	33.7
	<u> </u>	6 to 8	2	2.4
	<u> </u>	6 to 10	2	2.3
	<u> </u>	8	10	11.6
	l L	8 to 10	1	1.2
	Behind-the-Wheel Instruction	10	16	18.6
	Berlind the Wheel Histidetion	10 to 15	1	1.2
	l L	12	3	3.5
	L	15	1	1.2
	l L	20	4	4.7
	l L	Depends	1	1.2
		No time table. When goals are completed.	1	1.2
		Not Sure	1	1.2
		Missing System	11	12.8
		Total	86	100
		0	19	22.1
		2	2	2.3
	l t	3	2	2.3
	l F	4	2	2.4
	l	5	2	2.3
	l	6	5	5.8
	Simulator Instruction	6 to 8	1	1.2
		6 to 10	1	1.2
Ideally, how many hours of		10	2	2.3
instruction would you like to		Do not have equipment	2	2.4
be required for each of the		Not Sure	3	3.5
following:		Some	1	1.2
	-	Missing System	44	51.2
	-	Total	86	100
		0	3	3.5
	<del> </del>	1 to 2	<u>3</u> 1	1.2
		2	1	1.2
	l	3	1	1.2
	  -	4	5	5.8
		5	2	2.3
		5 to 10	2	2.3
		5 to 10	20	23.3
		6 to 8	1	1.2
				1.2
		6 to 10	1 4	
		8 to 10	4	4.7
	In-Vehicle Observation	8 to 10	1	1.2
		10	9	10.5
		12	3	3.5
		12 to 15	1	1.2
		15	2	2.3
		16	1	1.2
	<u> </u>	16 to 20	1	1.2
	<u> </u>	18	2	2.3
	<u> </u>	20	2	2.3
	<u> </u>	Depends	1	1.2
	<u> </u>	Not Sure	1	1.2
	<u> </u>	Missing System	21	24.4
		Total	86	100

		Response	Frequency	Valid Percent
		•		
		1	1	1.2
		2	1	1.2
		5	3	3.5
		5 to 10 10	1 15	1.2 17.5
		12	15	17.5
		15	8	9.3
		20	15	17.4
	Traffic Laws and Rules of the	25	8	9.3
	Road	30	5	5.8
		40	1	1.2
		50	3	3.5
		60	2	2.3
		75	2	2.3
For each of the following		75 to 100	1	1.2
options, please indicate		100	2	2.4
what percentage of your		Not Sure	1	1.2
instruction time you		Missing System	15	17.4
generally spend on each topic: Traffic Laws and		Total	86	100
Rules of the Road		2	2	2.3
		5	7	8.2
		5 to 10	1	1.2
		6	1	1.2
	Driving Responsibility	8	1	1.2
		10	21	24.5
		12	1	1.2
		15	13	15.2
		20	14	16.3
		25	3	3.5
		50	1	1.2
		75 to 100	1	1.2
		100	3	3.5
		Not Sure	2 15	2.4 17.4
		Missing System Total	86	100
		0	1	1.2
		1	2	2.3
		2	1	1.2
		3	1	1.2
		4	1	1.2
		5	17	19.8
		5 to 10	1	1.2
		6	1	1.2
		8	1	1.2
	Visual Skills	10	30	35.1
	Tiodal Gidno	12	1	1.2
		15	4	4.7
		20	4	4.7
		50 90	2	2.4 1.2
		75 to 100	1	1.2
		done in defensive driving class	1	1.2
1		Not Sure	1	1.2
l		Missing System	16	18.6
	i	Total	86	100

		Response	Frequency	Valid Percent
		0	16	18.6
		1	4	4.7
		2	6	7
		3	2	2.3
		5	28	32.6
	Parental Oversight	10	5	5.9
		30	1	1.2
		50 to 75	1	1.2
		Not Sure	2	2.3
		Missing System	21	24.4
		Total	86	100
		1	1	1.2
		2	2	2.3
		3	1	1.2
		4	1	1.2
		5	9	10.5
		5 to 10	1	1.2
		8	1	1.2
		10	25	29.2
		12	1	1.2
	Vehicle Control	15	9	10.5
	V GAIIGIG GUITHIUI	20	9	10.5
For each of the following		25	3	3.5
options, please indicate what percentage of your		40	1	1.2
instruction time you		50 to 100	1	1.2
generally spend on each		80	1	1.2
topic: Parental Oversight		100	2	2.4
		Not Sure	2	2.3
		tested in behind-the-wheel as well as in	1	1.2
		defensive Missing System		
		Missing System	15	17.4
		Total	86	100
		0	1 5	1.2 5.8
		3		2.3
		5	24	2.3
		6	1	1.2
		8	2	2.4
		10	25	28
		12	1	1.2
		15	3	3.5
	Communication	20	1	1.2
		50	1	1.2
		75	1	1.2
		100	1	1.2
		50 to 100	1	1.2
		done in btw as well as defensive driving class	1	1.2
		Not Sure	2	2.4
		Missing System	15	17.4
		Total	86	100
		TOldi	OO	100

	Resp	onse	Frequency	Valid Percent
		0	2	2.3
		1	4	4.7
		2	1	1.2
		3	2	2.3
		5	11	12.9
		5 to 10	1	1.2
		6	1	1.2
		10	27	31.5
		12	1	1.2
	Risk Management	15	8	9.3
		20	4	4.7
		33	1	1.2
		50 to 100	1	1.2
	-	100	3	3.5
		done in defensive driving class	1	1.2
For each of the following		Not Sure	1	1.2
options, please indicate what percentage of your			17	19.8
instruction time you			1	1.2
generally spend on each		Total	86	100
topic:		0	12	14
		1	2	2.3
		2	5	5.9
		3	5	5.9
		5	15	17.4
		8	1	1.2
		10	11	12.9
	Lifelong Learning	12	1	1.2
	Eliciong Ecarting	15	2	2.4
		20	1	1.2
		70	1	1.2
		100	3	3.5
		50 to 100	1	1.2
		Not Sure	2	2.3
			24	27.9
		Total	86	100

	Respo	onse	Frequency	Valid Percent
	Respe	0	1	1.2
		1	1	1.2
		2	4	4.7
		3	1	1.2
		5	9	10.5
		6	2	2.3
		8	1	1.2
		10	16	18.4
		<u>11</u> 12	1	1.2 1.2
For each of the following		15	8	9.3
options, please indicate		16	1	1.2
what percentage of your		20	7	8.1
instruction time you generally spend on each		25	4	4.7
topic: Driving Experience		28	1	1.2
		30	3	3.5
		35	1	1.2
	40		2	2.3
	50 to 100		1	1.2
	80		1	1.2
	100 done in behind the wheel		2	2.4
	done in benind the wheel Not Sure		1	1.2 1.2
	Not Suit		16	18.6
		Total	86	10.0
	Respo		Frequency	Valid Percent
		Very Important	19	25
		Somewhat Important	39	51.3
		Neither Important Nor Unimportant	13	17.1
	Course Overview/Parent Orientation -	Somewhat Unimportant	4	5.3
	- Source everynewit arent enemation	Not at All Important	1	1.3
	-	Total	76	100
		Missing System	10 86	
Please indicate how	+	Total Very Important	32	42.1
important you think each	 	Somewhat Important	39	51.3
topic is to cover in your	Identification of Gauges, Alerts,	Neither Important Nor Unimportant	5	6.6
class.	Warning System	Total	76	100
		Missing System	10	
	Ī	Total	86	
		Very Important	61	80.3
		Somewhat Important	14	18.4
	Operation of Vehicle Controls	Neither Important Nor Unimportant	1	1.3
	Sportation of Vollidic Controls	Total	76	100
	<u> </u>	Missing System	10	
		Total	86	

		Varulmortant	40	E2.2
	ļ.	Very Important	40	53.3
		Somewhat Important	33	44
	Preparing to Drive/Vehicle Check	Neither Important Nor Unimportant	2	2.7
	r repairing to 21110, remote entern	Total	75	100
		Missing System	11	
		Total	86	
		Very Important	63	82.9
		Somewhat Important	13	17.1
	Protecting Occupants	Total	76	100.0
		Missing System	10	
	ŀ	Total	86	
		Very Important	27	35.5
	-			
		Somewhat Important	46	60.5
	Crash Dynamics	Neither Important Nor Unimportant	3	3.9
	, , , , ,	Total	76	100.0
		Missing System	10	
		Total	86	
		Very Important	73	96.1
	Laws/Rules of the Road	Somewhat Important	3	3.9
		Total	76	100.0
		Missing System	10	
		Total	86	
Please indicate how		Very Important	29	39.2
important you think each	Vehicle Reference Points	Somewhat Important		
topic is to cover in your class.			41	55.4
CIASS.		Neither Important Nor Unimportant	3	4.1
		Somewhat Unimportant	1	1.4
		Total	74	100.0
		Missing System	12	
		Total	86	
		Very Important	66	86.8
	Basic Maneuvers	Somewhat Important	7	9.2
		Neither Important Nor Unimportant	2	2.6
		Somewhat Unimportant	1	1.3
		Total	76	100.0
	<b> </b>	Missing System	10	100.0
	 	Total	86	
				74.2
		Very Important	58	76.3
		Somewhat Important	17	22.4
	Vision for Vehicle Control	Neither Important Nor Unimportant	1	1.3
	Tieses termore defined	Total	76	100.0
		Missing System	10	
		Total	86	
		Very Important	70	92.1
		Somewhat Important	6	7.9
	Good Habits for Driving Safely	Total	76	100.0
	Cook Habits for Driving Safety	Missing System	10	100.0
		· · ·		<del>                                     </del>
		Total	86	

	Ţ Ţ		F /	70.7
		Very Important	56	73.7
	l /2	Somewhat Important	19	25.0
	Time/Space Management System	Neither Important Nor Unimportant	1	1.3
	Components	Total	76	100.0
		Missing System	10	
		Total	86	
		Very Important	59	78.7
		Somewhat Important	15	20.0
	Time/Space Management Strategies -	Neither Important Nor Unimportant	1	1.3
	I mo, o pago managomoni o a atogres	Total	75	100.0
	<u> </u>	Missing System	11	
		Total	86	
		Very Important	69	89.6
	L	Somewhat Important	7	9.1
	Right-of-Way Rules	Somewhat Unimportant	1	1.3
	Rigiti-oi-way Rules	Total	77	100.0
		Missing System	9	
		Total	86	
		Very Important	71	94.7
	1	Somewhat Important	3	4.0
	l	Somewhat Unimportant	1	1.3
	Negotiating Intersections	Total	75	100.0
		Missing System	11	
		Total	86	
Please indicate how	Lane Changes/Passing	Very Important	70	90.9
important you think each		Somewhat Important	6	7.8
topic is to cover in your		Somewhat Unimportant	1	1.3
class.		Total	<u>-</u> 77	100.0
		Missing System	9	100.0
		Total	86	
		Very Important	31	40.3
	Turnabouts	Somewhat Important	35	45.5
		Neither Important Nor Unimportant	8	10.4
		Somewhat Unimportant	2	2.6
			1	1.3
		Not at All Important Total	77	100.0
		Missing System	9	100.0
		Total		
			86	50.6
		Very Important	39	
		Somewhat Important	36	46.8
		Neither Important Nor Unimportant	1 1	1.3
	Parking Maneuvers	Somewhat Unimportant	1	1.3
		Total	77	100.0
		Missing System	9	
		Total	86	
		Very Important	26	33.8
		Somewhat Important	44	57.1
	Effects of Gravity and Energy of	Neither Important Nor Unimportant	6	7.8
	Motion –	Somewhat Unimportant	1	1.3
		Total	77	100.0
		Missing System	9	
	1	Total	86	

95

	Resp	oonse	Frequency	Valid Percent
	•	Very Important	34	44.2
		Somewhat Important	37	48.1
		Neither Important Nor Unimportant	5	6.5
	Maintaining Vehicle Balance	Somewhat Unimportant	1	1.3
	Ğ	Total	77	100.0
		Missing System	9	
		Total	86	
		Very Important	56	72.7
		Somewhat Important	19	24.7
		Neither Important Nor Unimportant	1	1.3
	Maintaining Traction Control	Somewhat Unimportant	1	1.3
	-	Total	77	100.0
		Missing System	9	
		Total	86	
		Very Important	56	73.7
		Somewhat Important	19	25.0
	Negatiating Hills/Curves	Somewhat Unimportant	1	1.3
	Negotiating Hills/Curves	Total	76	100.0
		Missing System	10	
		Total	86	
		Very Important	54	71.1
	Rural Environments	Somewhat Important	20	26.3
		Neither Important Nor Unimportant	1	1.3
		Somewhat Unimportant	1	1.3
Please indicate how		Total	76	100.0
important you think each		Missing System	10	
topic is to cover in your class.		Total	86	
ciass.		Very Important	63	81.8
		Somewhat Important	13	16.9
	Urban Environments	Somewhat Unimportant	1	1.3
	Orban Environments	Total	77	100.0
		Missing System	9	
		Total	86	
		Very Important	54	70.1
		Somewhat Important	21	27.3
		Neither Important Nor Unimportant	1	1.3
	Controlled Access Highways	Somewhat Unimportant	1	1.3
		Total	77	100.0
		Missing System	9	
		Total	86	
		Very Important	60	77.9
		Somewhat Important	16	20.8
	Doduced Visibility Conditions	Neither Important Nor Unimportant	1	1.3
	Reduced Visibility Conditions	Total	77	100.0
		Missing System	9	
		Total	86	
		Very Important	65	85.5
		Somewhat Important	10	13.2
	Futromo Manthan C. 199	Neither Important Nor Unimportant	1	1.3
	Extreme Weather Conditions	Total	76	100.0
		Missing System	10	
		Total	86	

	Respo	onse	Frequency	Valid Percent
		Very Important	60	77.9
		Somewhat Important	16	20.8
		Neither Important Nor Unimportant	1	1.3
	Night Driving	Total	77	100.0
		Missing System	9	
		Total	86	
		Very Important	57	75.0
		Somewhat Important	19	25.0
	Driving Etiquette	Total	76	100.0
	j .	Missing System	10	
		Total	86	
		Very Important	56	73.7
		Somewhat Important	18	23.7
		Neither Important Nor Unimportant	2	2.6
	Emergency Response	Total	76	100.0
	Ī	Missing System	10	
		Total	86	
		Very Important	54	70.1
		Somewhat Important	23	29.9
	Responsibilities/Reporting After a	Total	77	100.0
	Collision	Missing System	9	100.0
		Total	86	
		Very Important	54	71.1
	Effects of Emotions and Disabilities	Somewhat Important	22	28.9
		Total	76	100.0
Please indicate how		Missing System	10	100.0
important you think each		Total	86	
topic is to cover in your		Very Important	69	89.6
class.		Somewhat Important	8	10.4
	Alcohol and Drugs' Effect on Body	Total	77	100.0
	Alcohol and brugs Effect on Body	Missing System	9	100.0
		Total	86	
		Very Important	75	97.4
		Somewhat Important	2	2.6
	Alcohol and Drugs' Effect on Driving	Total	77	100.0
	Alcohol and Drugs' Effect on Driving	Missing System	9	100.0
		Total	86	
		Very Important	58	75.3
		Somewhat Important	18	23.4
		Neither Important Nor Unimportant	10	1.3
	Saying "No" to Alcohol and Drugs	Total	77	100.0
		Missing System	9	100.0
		Wissing System Total	86	
		Very Important	70	02.2
				93.3
	Involvement of Aleehel in Creekes	Somewhat Important Total	5 75	
	Involvement of Alcohol in Crashes			100.0
		Missing System	11	
		Total Vary Important	86	0.4.4
		Very Important	65	84.4
	A11	Somewhat Important	12	15.6
	Alcohol Laws	Total	77	100.0
		Missing System	9	
		Total	86	

	Resp	onse	Frequency	Valid Percent
		Very Important	59	77.6
		Somewhat Important	17	22.4
	Hazards of Driving Drowsy	Total	76	100.0
	, ,	Missing System	10	
		Total	86	
		Very Important	55	71.4
		Somewhat Important	22	28.6
	Preventing Aggressive Driving	Total	77	100.0
	0 00	Missing System	9	
		Total	86	
		Very Important	68	90.7
		Somewhat Important	7	9.3
	Reducing Driver Distractions	Total	75	100.0
	3	Missing System	11	
		Total	86	
		Very Important	37	48.1
	Driver Licensing	Somewhat Important	39	50.6
		Neither Important Nor Unimportant	1	1.3
		Total	77	100.0
		Missing System	9	
		Total	86	
Please indicate how	Insurance Requirements	Very Important	39	52.0
important you think each		Somewhat Important	33	44.0
topic is to cover in your		Neither Important Nor Unimportant	3	4.0
class.		Total	75	100.0
		Missing System	11	
		Total	86	
		Very Important	11	14.3
		Somewhat Important	44	57.1
	Purchasing a Vehicle	Neither Important Nor Unimportant	16	20.8
		Somewhat Unimportant	6	7.8
		Total	77	100.0
		Missing System	9	
		Total	86	
		Very Important	29	37.7
		Somewhat Important	43	55.8
	Mointaining a Vahiala	Neither Important Nor Unimportant	5	6.5
	Maintaining a Vehicle	Total	77	100.0
-		Missing System	9	
		Total	86	
		Very Important	19	25.0
		Somewhat Important	39	51.3
		Neither Important Nor Unimportant	12	15.8
	Planning a Trip/Navigating the	Somewhat Unimportant	6	7.9
	Highway Missing System	Total	76	100.0
		Missing System	10	
		Total	86	

	Resp	onse	Frequency	Valid Percent
Please indicate how important you think each topic is to cover in your class.		Very Important	19	24.7
		Somewhat Important	41	53.2
		Neither Important Nor Unimportant	11	14.3
	Conserving Resources	Somewhat Unimportant	6	7.8
	J.	Total	77	100.0
		Missing System	9	
		Total	86	
	Managing Risk with Vehicle and Highway Designs	Very Important	31	40.3
		Somewhat Important	37	48.1
		Neither Important Nor Unimportant	7	9.1
		Somewhat Unimportant	2	2.6
		Total	77	100.0
		Missing System	9	
		Total	86	
	Resp	onse	Frequency	Valid Percent
		0	1	1.2
		10	1	1.2
		20	6	7
		25	4	4.7
		30	7	8.1
		33	1	1.2
		35	1	1.2
		40	9	10.5
		45	3	3.5
	Written Exams	46	1	1.2
		50	19	22.1
		60	1	1.2
When assessing student performance, what percentage of a student's grade is determined by the following:		66.66	1	1.2
		70	1	1.2
		75	3	3.5
		80	4	4.7
		80 to 100	1	1.2
		90	1	1.2
		100	6	7
			15	17.4
		Total	86	100
	In-Class Activities	0	7	8.1
		0 to 5	1	1.2
		2	2	2.3
		5	7	8.1
		7	1	1.2
		10	18	20.9
		12.5	1	1.2
		15	1	1.2
		16	1	1.2
		20	4	4.7
		25	1	1.2
		33.33	1	1.2
		40	1	1.2
		50	2	2.3
		80	3	3.5
		100	1	1.2
			34	39.5
		Total	86	100

	Res	sponse	Frequency	Valid Percent
	Res	0		15.1
		0 to 5	1	1.2
		2	1	1.2
		3	1	1.2
	Homework Assignments	5	8	9.3
		10	13	15.2
		12.5	1	1.2
		17.5	1	1.2
		20	4	4.7
		25	2	2.4
		30	2	2.3
		50	2	2.4
		80	2	2.3
		- 00	35	40.7
		Total	86	100
		0	3	3.5
		20	4	4.7
		25	1	1.2
		30	2	2.3
		33	1	1.2
		35	2	2.3
\\/\langle	Driving Performance	40	4	4.7
When assessing student performance, what percentage of a student's grade is determined by the following:		45	3	3.5
		50	33	37.3
		60	1	1.2
		65	1	1.2
		70	1	1.2
		75	1	1.2
		80	5	5.9
		80 to 100	1	1.2
		100	7	8.2
		Graded Separately	2	2.4
			14	16.3
		Total	86	100
	Participation	0	15	17.4
		0 to 5		1.2
		1	1	1.2
		2	1	1.2
		5	9	10.5
		10	10	11.6
		20	4	4.7
		25	1	1.2
		50	2	2.3
		80	2	2.3
		100	1	1.2
		100	39	45.3
		Total	86	100

	Res	ponse	Frequency	Valid Percent
	Nos	Unchecked	46	57.5
Do you regularly collaborate to coordinate		Checked	34	42.5
	From Other Organizations	Total	80	100.0
	Trom other organizations	Missing System	6	100.0
materials and standards		Total	86	
with driver's education		Unchecked	29	36.3
instructors or		Checked	51	63.8
administrators?	Within Your Organization	Total	80	100.0
	· ·	Missing System	6	
		Total	86	
	Res	ponse	Frequency	Valid Percent
		1	31	36.2
		1 to 2	1	1.2
		1 to 6	1	1.2
		2	12	14
		3	9	10.5
		4	7	8.2
		5	5	5.8
How many instructors teach		7	2	2.3
driver's education at your		8 to 10	1	1.2
organization?		10	1	1.2
		12	2	2.3
		12 to 14	1	1.2
		15	2	2.3
		20	1	1.2
		Not Sure	1	1.2
			9	10.5
		Total	86	100
	Res	ponse	Frequency	Valid Percent
		Unchecked	67	83.8
		Checked	13	16.3
	Is Feasible	Total	80	100.0
16 1 1 1 1 1 1 1 1 1 1 1 1 1 1 1 1 1 1		Missing System	6	
If you teach at a public school, collaborating with		Total	86	00.0
other teachers to		Unchecked	71 9	88.8
incorporate driver's	lo Doine Dans	Checked		11.3
education material into other subject materials	Is Being Done	Total Missing System	80	100.0
		Missing System Total	6 86	
(such as physics, math,		Unchecked	37	46.3
etc.) in your view:		Checked	43	53.8
	Is Not Being Done at This Time	Total	80	100.0
	is not being bottle at titlis tillile	Missing System	6	100.0
		Total	86	
		10181	00	

	Poer	onse	Fraguancy	Valid Percent
	Resp	JULISC -	46	53.5
		1	10	11.6
		2	5	5.8
	Failure to pay attention - "zoning out"	3	5	5.8
	Failure to pay attention - Zonnig out	4	7	8.1
		5	13	15.1
		Total	86	100.0
		lotai	75	87.2
From the following list of		1	4	4.7
common driving mistakes,		2	2	2.3
please rank the top five that you consider the most	Driving while drowsy	3	2	2.3
dangerous (1=most	Driving while drowsy	4	2	2.3
dangerous, 5=least		5	1	1.2
dangerous):		Total	86	100.0
		Total	52	60.5
		1	7	8.1
		2	5	5.8
	Driving aggressively - tail-gating,	3	6	7.0
	running red lights	4	10	11.6
		5	6	7.0
		Total	86	100.0
	Resp	onse	Frequency	Valid Percent
	Rosp		30	34.9
		1	19	22.1
		2	12	14.0
	Speeding	3	6	7.0
	3	4	11	12.8
		5	8	9.3
		Total	86	100.0
			49	57.0
		1	13	15.1
		2	4	4.7
	Becoming distracted inside the car -	3	10	11.6
From the following list of	radio, etc.	4	6	7.0
common driving mistakes,		5	4	4.7
please rank the top five that		Total	86	100.0
you consider the most dangerous (1=most			21	24.4
dangerous, 5=least		1	27	31.4
dangerous):	Deceming districted by using a self	2	14	16.3
	Becoming distracted by using a cell phone, texting, etc.	3	10	11.6
	priorie, texting, etc.	4	8	9.3
		5	6	7.0
		Total	86	100.0
			46	53.5
		1	9	10.5
		2	9	10.5
	Being distracted by passengers	3	9	10.5
		4	9	10.5
		5	4	4.7
		Total	86	100.0

			56	65.1
		1	8	9.3
		2	2	2.3
	Failure to adjust to weather or road	3	6	7.0
	conditions	4	6	7.0
		5	8	
		Total	86	
		rotar	74	
		1	3	
		2	4	
	Making assumptions about other	3	3	
	drivers' intentions	4	1	
		5	1	
		Total	86	
		rotur	76	
		1	3	
		2	3	
	Driving while upset	3	2	
	Driving wille upset	4	1	
		5	1	
		Total	86	
		Total	61	
		1	9	
From the following list of		2	2	
common driving mistakes,	Changing lanes without checking blind	3	2	
please rank the top five that you consider the most	spots and mirrors	4	7	
dangerous (1=most		5		
dangerous, 5=least			86	
dangerous):		Total	78	
	Ignoring essential auto maintenance, such as brake lights or bald tires	1	5	
		2	2	
		3	1	
		Total	86	
		Total	36	
		1	15	
		2	8	
	Not wearing a seat belt	3		
	Hot Hoaning a Sout Boil	4	7	
		5	11	
		Total	86	
		Total	42	
		1	19	
		2	9	
	Impaired driving due to	3	7	7.0 9.3 100.0 86.0 3.5 4.7 3.5 1.2 1.2 100.0 88.4 3.5 3.5 2.3 1.2 1.2 100.0 70.9 10.5 2.3 2.3 8.1 5.8 100.0 90.7 5.8 2.3 1.2 100.0 41.9 17.4 9.3 10.5 8.1 12.8 100.0 48.8 22.1 10.5 8.1 12.8 100.0 96.5 1.2 2.3 100.0
	impaired driving due to	4	2	
		5	7	
		Total	86	
		rotar	83	
		2	1	
	None/Not Sure	5	2	
		Total	86	
		i otal	00	100.0

Stonay Agree   11		Response	Frequency	Valid Percent
Somewhat Agree   42   54.5				
Neither Agree Nor Disagree   12   15.6	<u> </u>		42	54.5
South Dakota should require inclination of instructors   Somewhat Disagree   A   5.2	South Dakota currently	Ü	12	15.6
Strongly Disagree   4   5.2		0 0	8	10.4
Missing System   Frequency   Valid Percent	regulating driver's	Strongly Disagree	4	5.2
Response	education	Total	77	100.0
Response		Missing System	9	
Strongly Agree   10		Total	86	
South Dakota should require some sort of continuing education in continuing education of instructors		Response	Frequency	Valid Percent
Neither Agree Nor Disagree   23   29.9				
Response   Strongly Disagree   20		ÿ		
15.00		Neither Agree Nor Disagree	23	29.9
Strongly Disagree   0		Somewhat Disagree	10	13.0
Total   77   100.0		Strongly Disagree	6	7.8
Missing System   9   Total   86     Response   Frequency   Valid Percent   Strongly Agree   22   28.2   28.2   Somewhat Agree   34   43.6   43.6   10.0		Total	77	100.0
Response		Missing System	9	
Strongly Agree   22   28.2		Total	86	
South Dakota should require uniform standards for all driver's education programs		•		
Neither Agree Nor Disagree   13   16.7	_			
require uniform standards for all driver's education programs    Somewhat Disagree   6   7.7	_	U		
Strongly Disagree   3   3.8	South Dakota should	9		
Total   78   100.0		Ü		
Missing System   8   Total   86		0,7 0		
Response	programs			100.0
Response	_			
Strongly Agree   27   34.6				
South Dakota should require a standardized classroom curriculum and testing for all driver's education programs (Or a curriculum that meets the standard)		·	. ,	
Neither Agree Nor Disagree   13   16.7	South Dakata should			
Somewhat Disagree   7   9.0			21	34.6
testing for all driver's education programs (Or a curriculum that meets the standard)    Response   Frequency   Valid Percent	require a standardized	Neither Adree Nor Disagreet	10	1/7
Total   78   100.0				
Missing System   8   Total   86	classroom curriculum and testing for all driver's	Somewhat Disagree	7	9.0
Total   86     Response   Frequency   Valid Percent	classroom curriculum and testing for all driver's education programs (Or a	Somewhat Disagree Strongly Disagree	7	9.0 5.1
Response   Frequency   Valid Percent	classroom curriculum and testing for all driver's education programs (Or a curriculum that meets the	Somewhat Disagree Strongly Disagree Total	7 4 78	9.0 5.1
Strongly Agree   24   30.8	classroom curriculum and testing for all driver's education programs (Or a	Somewhat Disagree Strongly Disagree Total Missing System	7 4 78 8	9.0 5.1
South Dakota should require a standardized incar curriculum for all driver's education programs (Or a curriculum that meets the standard)   Somewhat Disagree   14   17.9	classroom curriculum and testing for all driver's education programs (Or a curriculum that meets the	Somewhat Disagree Strongly Disagree Total Missing System Total	7 4 78 8 8	9.0 5.1 100.0
Neither Agree Nor Disagree   14   17.9	classroom curriculum and testing for all driver's education programs (Or a curriculum that meets the	Somewhat Disagree Strongly Disagree Total Missing System Total Response	7 4 78 8 86 Frequency	9.0 5.1 100.0 Valid Percent
Somewhat Disagree   6   7.7	classroom curriculum and testing for all driver's education programs (Or a curriculum that meets the standard)	Somewhat Disagree Strongly Disagree Total Missing System Total Response Strongly Agree	7 4 78 8 8 86 Frequency 24	9.0 5.1 100.0 Valid Percent 30.8
driver's education programs (Or a curriculum that meets the standard)         Strongly Disagree         4         5.1           Total 78         100.0           Missing System 8         Total 86           Response         Frequency Valid Percent           Strongly Agree 40         51.3           Somewhat Agree 15         19.2           Neither Agree Nor Disagree 8         10.3           South Dakota should increase the minimum driving age         Strongly Disagree 11         14.1           Strongly Disagree 4         5.1           Total 78         100.0           Missing System 8	classroom curriculum and testing for all driver's education programs (Or a curriculum that meets the standard)  South Dakota should	Somewhat Disagree Strongly Disagree Total Missing System Total Response Strongly Agree Somewhat Agree	7 4 78 8 86 Frequency 24 30	9.0 5.1 100.0 Valid Percent 30.8 38.5
(Or a curriculum that meets the standard)         Total         78         100.0           Response         Frequency         Valid Percent           Strongly Agree         40         51.3           Somewhat Agree         15         19.2           Neither Agree Nor Disagree         8         10.3           South Dakota should increase the minimum driving age         Strongly Disagree         11         14.1           Strongly Disagree         4         5.1           Total         78         100.0           Missing System         8	classroom curriculum and testing for all driver's education programs (Or a curriculum that meets the standard)  South Dakota should require a standardized in-	Somewhat Disagree Strongly Disagree Total Missing System Total Response Strongly Agree Somewhat Agree Neither Agree Nor Disagree	7 4 78 8 86 Frequency 24 30 14	9.0 5.1 100.0 Valid Percent 30.8 38.5 17.9
Nissing System   8     Total   86     Response   Frequency   Valid Percent	classroom curriculum and testing for all driver's education programs (Or a curriculum that meets the standard)  South Dakota should require a standardized incar curriculum for all	Somewhat Disagree Strongly Disagree Total Missing System Total Response Strongly Agree Somewhat Agree Neither Agree Nor Disagree Somewhat Disagree	7 4 78 8 86 Frequency 24 30 14	9.0 5.1 100.0 Valid Percent 30.8 38.5 17.9
Total   86     Response   Frequency   Valid Percent   Strongly Agree   40   51.3	classroom curriculum and testing for all driver's education programs (Or a curriculum that meets the standard)  South Dakota should require a standardized incar curriculum for all driver's education programs	Somewhat Disagree Strongly Disagree Total Missing System Total Response Strongly Agree Somewhat Agree Neither Agree Nor Disagree Somewhat Disagree Strongly Disagree	7 4 78 8 86 Frequency 24 30 14 6	9.0 5.1 100.0 Valid Percent 30.8 38.5 17.9 7.7 5.1
Response         Frequency         Valid Percent           Strongly Agree         40         51.3           Somewhat Agree         15         19.2           Neither Agree Nor Disagree         8         10.3           Somewhat Disagree         11         14.1           strongly Disagree         4         5.1           Total         78         100.0           Missing System         8	classroom curriculum and testing for all driver's education programs (Or a curriculum that meets the standard)  South Dakota should require a standardized incar curriculum for all	Somewhat Disagree Strongly Disagree Total Missing System Total Response Strongly Agree Somewhat Agree Neither Agree Nor Disagree Somewhat Disagree Strongly Disagree Strongly Disagree Total	7 4 78 8 86 Frequency 24 30 14 6 4	9.0 5.1 100.0 Valid Percent 30.8 38.5 17.9 7.7 5.1
Strongly Agree   40   51.3     Somewhat Agree   15   19.2     South Dakota should increase the minimum driving age   Strongly Disagree   11   14.1     Strongly Disagree   4   5.1     Total   78   100.0     Missing System   8	classroom curriculum and testing for all driver's education programs (Or a curriculum that meets the standard)  South Dakota should require a standardized incar curriculum for all driver's education programs (Or a curriculum that meets	Somewhat Disagree Strongly Disagree Total Missing System Total Response Strongly Agree Somewhat Agree Neither Agree Nor Disagree Somewhat Disagree Strongly Disagree Total Missing System	7 4 78 8 86 Frequency 24 30 14 6 4 78	9.0 5.1 100.0 Valid Percent 30.8 38.5 17.9 7.7 5.1
Somewhat Agree   15   19.2	classroom curriculum and testing for all driver's education programs (Or a curriculum that meets the standard)  South Dakota should require a standardized incar curriculum for all driver's education programs (Or a curriculum that meets	Somewhat Disagree Strongly Disagree Total Missing System Total Response Strongly Agree Somewhat Agree Neither Agree Nor Disagree Somewhat Disagree Strongly Disagree Strongly Disagree Total Missing System Total	7 4 78 8 86 Frequency 24 30 14 6 4 78 8	9.0 5.1 100.0 Valid Percent 30.8 38.5 17.9 7.7 5.1 100.0
Neither Agree Nor Disagree   8   10.3	classroom curriculum and testing for all driver's education programs (Or a curriculum that meets the standard)  South Dakota should require a standardized incar curriculum for all driver's education programs (Or a curriculum that meets	Somewhat Disagree Strongly Disagree Total Missing System Total Response Strongly Agree Somewhat Agree Neither Agree Nor Disagree Somewhat Disagree Somewhat Disagree Strongly Disagree Total Missing System Total Response	7 4 78 8 86 Frequency 24 30 14 6 4 78 8 8 Frequency	9.0 5.1 100.0 Valid Percent 30.8 38.5 17.9 7.7 5.1 100.0
South Dakota should increase the minimum driving age         Somewhat Disagree         11         14.1           Strongly Disagree         4         5.1           Total         78         100.0           Missing System         8	classroom curriculum and testing for all driver's education programs (Or a curriculum that meets the standard)  South Dakota should require a standardized incar curriculum for all driver's education programs (Or a curriculum that meets	Somewhat Disagree Strongly Disagree Total Missing System Total Response Strongly Agree Somewhat Agree Neither Agree Nor Disagree Somewhat Disagree Strongly Disagree Strongly Disagree Total Missing System Total Response Strongly Agree	7 4 78 8 86 Frequency 24 30 14 6 4 78 8 8 Frequency 40	9.0 5.1 100.0 Valid Percent 30.8 38.5 17.9 7.7 5.1 100.0 Valid Percent 51.3
Strongly Disagree   4   5.1	classroom curriculum and testing for all driver's education programs (Or a curriculum that meets the standard)  South Dakota should require a standardized incar curriculum for all driver's education programs (Or a curriculum that meets the standard)	Somewhat Disagree Strongly Disagree Total Missing System Total Response Strongly Agree Somewhat Agree Neither Agree Nor Disagree Somewhat Disagree Strongly Disagree Strongly Disagree Total Missing System Total Response Strongly Agree Somewhat Agree	7 4 78 8 86 Frequency 24 30 14 6 4 78 8 86 Frequency 40 15	9.0 5.1 100.0 Valid Percent 30.8 38.5 17.9 7.7 5.1 100.0 Valid Percent 51.3 19.2
Total 78 100.0 Missing System 8	classroom curriculum and testing for all driver's education programs (Or a curriculum that meets the standard)  South Dakota should require a standardized incar curriculum for all driver's education programs (Or a curriculum that meets the standard)  South Dakota should	Somewhat Disagree Strongly Disagree Total Missing System Total Response Strongly Agree Somewhat Agree Neither Agree Nor Disagree Somewhat Disagree Strongly Disagree Total Missing System Total Missing System Total Response Strongly Agree Somewhat Agree Neither Agree Nor Disagree	7 4 78 8 86 Frequency 24 30 14 6 4 78 8 86 Frequency 40 15 8	9.0 5.1 100.0 Valid Percent 30.8 38.5 17.9 7.7 5.1 100.0 Valid Percent 51.3 19.2 10.3
Missing System 8	classroom curriculum and testing for all driver's education programs (Or a curriculum that meets the standard)  South Dakota should require a standardized incar curriculum for all driver's education programs (Or a curriculum that meets the standard)  South Dakota should increase the minimum	Somewhat Disagree Strongly Disagree Total Missing System Total Response Strongly Agree Somewhat Agree Neither Agree Nor Disagree Somewhat Disagree Strongly Disagree Strongly Disagree Total Missing System Total Response Strongly Agree Somewhat Agree Neither Agree Nor Disagree	7 4 78 8 86 Frequency 24 30 14 6 4 78 8 86 Frequency 40 15 8 11	9.0 5.1 100.0 Valid Percent 30.8 38.5 17.9 7.7 5.1 100.0 Valid Percent 51.3 19.2 10.3 14.1
	classroom curriculum and testing for all driver's education programs (Or a curriculum that meets the standard)  South Dakota should require a standardized incar curriculum for all driver's education programs (Or a curriculum that meets the standard)  South Dakota should	Somewhat Disagree Strongly Disagree Total Missing System Total Response Strongly Agree Somewhat Agree Neither Agree Nor Disagree Somewhat Disagree Strongly Disagree Strongly Disagree Total Missing System Total Response Strongly Agree Strongly Agree Strongly Agree Somewhat Agree Neither Agree Nor Disagree Strongly Agree Somewhat Agree Neither Agree Nor Disagree Somewhat Disagree Somewhat Disagree	7 4 78 8 86 Frequency 24 30 14 6 4 78 8 8 6 Frequency 40 15 8 11 4	9.0 5.1 100.0 Valid Percent 30.8 38.5 17.9 7.7 5.1 100.0 Valid Percent 51.3 19.2 10.3 14.1 5.1
	classroom curriculum and testing for all driver's education programs (Or a curriculum that meets the standard)  South Dakota should require a standardized incar curriculum for all driver's education programs (Or a curriculum that meets the standard)  South Dakota should increase the minimum	Somewhat Disagree Strongly Disagree Total Missing System Total Response Strongly Agree Somewhat Agree Neither Agree Nor Disagree Somewhat Disagree Strongly Disagree Total Missing System Total Missing System Total Response Strongly Agree Somewhat Agree Neither Agree Nor Disagree Strongly Agree Strongly Agree Somewhat Agree Somewhat Agree Neither Agree Nor Disagree Somewhat Disagree Somewhat Disagree Strongly Disagree	7 4 78 8 86 Frequency 24 30 14 6 4 78 8 8 Frequency 40 15 8 11 4 78	9.0 5.1 100.0 Valid Percent 30.8 38.5 17.9 7.7 5.1 100.0 Valid Percent 51.3 19.2 10.3 14.1 5.1

		Response	Frequency	Valid Percent
		Strongly Agree	38	48.7
South Dakota should		Somewhat Agree	17	21.8
consider expanding		Neither Agree Nor Disagree	12	15.4
restrictions on the current		Somewhat Disagree	9	11.5
Graduated Driver Licensing		Strongly Disagree	2	2.6
(restricted license) Missing		Total	78	100.0
System		Missing System	8	
		Total	86	
		Response	Frequency	Valid Percent
		Unchecked		
		Checked		
	Support/supplemental videos	Total	79	
	Support Suppromontal videos	Missing System	7	100.0
		Total	86	
		Unchecked	39	ЛО Л
		Checked	40	
	Up-to-date	Total	79	
	textbook/curriculum	Missing System	<b>.</b>	100.0
		Total	86	
		Unchecked	57	72.2
		Checked	22	
	Parent involvement materials	Total	79	
	Falent involvement materials	Missing System	7	19.0 81.0 100.0 100.0 49.4 50.6 100.0 72.2 27.8 100.0 43.0 57.0 100.0 77.2 22.8 100.0
		Total	86	
		Unchecked	34	42.0
			45	
	Interactive classroom	Checked Total	79	57.0
	exercises -			100.0
What type of instructor		Missing System	7	
resources would benefit		Total	86	77.0
you the most:		Unchecked	61	
	I ⊢	Checked	18	
	Instructor e-newsletter	Total	79	100.0
		Missing System	7	
		Total	86	F0 F
		Unchecked	47	
	Instructor continuing	Checked		
	education courses -	Total	79	100.0
		Missing System	7	
		Total	86	FO /
		Unchecked	40	50.6
	Instructor online resources	Checked	39	49.4
	library	Total	79	100.0
		Missing System	7	
		Total	86	95.
		Unchecked	73	92.4
		Checked	6	7.6
	Other (Please specify)	Total	79	100.0
		Missing System	7	
		Total	86	

			80	93.0
		Access to drive simulator	2	2.4
		Funding driver education so schools can make it part of the regular day and not charge to take it	1	1.2
What type of instructor resources would benefit you the most:	Other	Involvement of law enforcement - a practice driving range.	1	1.2
you the most.		Opportunity to network with other instructors	1	1.2
		State Police visits to classrooms; students do listen	1	1.2
		Total	86	100.0
		Response	Frequency	Valid Percent
			20	23.3
		quirement for when driver education can be taken.	1	1.2
		ne State Dep't of Education about driver education hard time finding out where classes are for people interested in getting into driver education.	1	1.2
		Creating a state wide curriculum	1	1.2
	Don't continue to run 80	kids at a time through a program in a school gym. Break it into smaller groups.	1	1.2
	young driver-related crashes some insurance con participate in drivers ed. many more to participate in the DMV needs to be look being more consistent, drivers test that takes less	tary and do the statistics show of those involved in so did they participate in a drivers ed program. Also mpanies do not provide breaks to the consumer to. An incentive in the pocket book would encourage a drivers ed program. I think maybe the testing at ked at more being more than a drivers ed program kids have shared with me that it is easy to pass a than 10 minutes to take. Then these teens are out ith the drivers ed program we know that they have been with a licensed adult for at least 6 hours.	1	1.2
	Extend driving time	e with parents on restrictive permit through age 14	1	1.2
		n with the state law enforcement (HP or local law).	1	1.2
Valid In your opinion, what	be more involved in the	Once young drivers are licensed, parents need to eir actions. Sixteen wouldn't be a bad age to issue licenses.	1	1.2
can be done to make the driver's education program effective in South Dakota?	driving involves many individ	st students about driving safe. I am not really sure, dual decisions. Sometimes the decisions we make get students to understand this is not always easy.	1	1.2
	I feel that it should be a before a license, restricted of age. I also think it is a letting them drive to 8 PI parents wanted to responsibility of getting to	requirement to PASS a driver education program or other wise, is issued to anyone under 18 years a failure on our part to protect our young drivers by M (after dark). We allowed this to happen because quit being parents and have the child assume the b work, games, after-school activities, etc. Kids are dying because parents are lazy.	1	1.2
	I have not taught in SD, only	y MN and for 1 year many years ago. I do not plan to teach it again.	1	1.2
	this 10 years ago, but with s There are to many electro don't watch their parents dri how to start a car when th busy in the car with other th are as mentally and phy recommendation would b think that would prevent a this is just my opinion but I education for the last	e in SD needs to change. I would have never said society today 14 year old kids aren't ready to drive. Inics in cars like ipods, dvds, cell phones, that kids ive anymore. I have students that don't even know ney come to drivers education because they are to hings to watch parents. Also, I don't feel kids today is cally mature as they were 10 - 20 years ago. My elearners at age 15 and operators license at 16. I lot of extra curricular events from kids also. I know feel very strongly about this after teaching drivers 17 years and my co-worker has taught for 30 and I think our society has changed so our driving age needs to change.	1	1.2

	I think Drivers Ed should be offered in all public schools for free. To many young people are out there driving around not knowing the rules of the road.  The driving age should be raised to at least 16. There should be stiffer penalties for people who text or dial their cell phones while driving. I think that if we continue to let 14 year old kids drive they should have to maintain at least a C in the classroom. There are a lot of 14 year olds out there driving that are just not mature enough drive. There should be rules that do not allow a new driver to have passengers in the vehicle the first 60 days. Inexperienced drivers don't need distractions when they are first learning to drive. If we are serious about saving lives we need to improve the process and be willing to make some changes.	1	1.2
	I think driver's education programs for the most part are pretty good. As a state we need to increase the driving age to 15. We also need to have young drivers who have violations loose their license for a longer period of time,180 days or a year, depending on the violation.		1.2
	I think it is effective. Young drivers are more prone to mistakes just because of their age and attitude about life. Older drivers also make many mistakes if you doubt that go drive in Sioux Falls some day. As an instructor I had a number of kids who I would not pass in my class yet they would go to the driver examiner and be back with a license the very same day. What we are dealing with is attitude and that begins at home and there is no amount of class time that will cure that	1	1.2
	I think right now schools in South Dakota do a good job of preparing young drivers to drive in South Dakota. I think sometimes there not prepared for heavy traffic.	1	1.2
Valid In your opinion, what	I think uniform curriculum and test standards could help to make DE programs more effective, as long as they were not mandated but rather suggested. Additionally, raising the driving age to 15 with restrictions until age 17 would be helpful too. Mandated "driver safety courses" for young drivers who experience chronic or serious problems early should also be considered.		1.2
can be done to make the driver's education program effective in South Dakota?	I would like to see all 8th grade students required to take drivers education in school, or at least have the option to take the class without having to pay for it. Lots of students are unable to take the course due to financial issues. Also it is almost impossible to find videos to show in the classroom. I have looked and have hit numerous dead-ends while looking on line for them. I am not sure who I would contact to find a resource for videos?	1	1.2
	I've only taught it for one year. Things went smoothly for the most part I felt. I would like to see consistency across the board with the materials that drivers education instructors use to teach the course. I don't think it should change depending on where you teach it. Uniformity makes a lot of sense to me, and would allow districts in close proximity to each other to share in purchasing materials, which could be used by multiple districts throughout the year, whether it be in the summer or during the school year if it is part of a district's curriculum.	1	1.2
	If we want to make the roads in SD safer we need to have education beyond the high school years. Required to get license back take classes type of thing	l	1.2
	In Eastern South Dakota, we are short on DE teachers. Classes need to be offered at more colleges rather than just at BHSU.	1	1.2
	Include the program in the school day, at least make it an elective.	1	1.2
	Incorporate the Alive at 25 Defensive Driving Course as a requirement to get your driver license.	1	1.2
	increase the age of the beginning driver. we have the youngest drivers in the nation. 14 is too young.	1	1.2
	Increase the driving age. Find some way to keep parents from just giving a student a car and turning them loose. Too many parents never work with their own kids or supervise their driving. Find a way to keep alcohol out of the hands of kids. Make using cell phones illegal. I believe the main reason that there is an increase in accidents are the increase of cell phones and other distractions.  Distracted driving is a big problem.	1	1.2
	INCREASE THE DRIVING AGE. PERIOD! It is ridiculous that 14 year olds can drive in this state. When will our legislators wake up and realize that we are sending young drivers out on the road that are simply not ready.		1.2

	It has been come way to easy to be endorsed as a teacher. (Early I gave a cost figure for our schoolnot sure if that is exact but close.	1	1.2
	It is difficult to teach the classroom portion effectively due to time constraints of 30 hours	1	1.2
	It needs to be part of the regular curriculum. either required or at least as an elective so that students do no have to pay to take it.	1	1.2
	Keep it updated.	1	1.2
	Kids need more hours behind the wheel with a qualified instructor.	1	1.2
	Make sure all instructors are giving all their students their allotted time in classroom and driving experienceespecially driving experience	1	1.2
	make the program more available for students and certification available for prospective teachers	1	1.2
	Making it a required course would help. A lot of students are not taking Drivers Ed. they are learning from their parents and getting their drivers lessens. I do not teach Drivers Ed. do to the fact our school dropped the program.	1	1.2
	Making sure students are getting the time behind the wheel that they need.  Making schools offer the program and new curriculum for de classes. Driving with students is not a pleasant job, it can be very distressing. Teachers need to be compensated adequately.	1	1.2
	More driving time behind the wheel and raising the driver's age	1	1.2
	More funding	1	1.2
	More guidance as to where students are having accidents after they leave our programs. We work with students and really have no feedback after they leave our class. We could also use materials that are no cost to the school districts (video, pamphlets, etc).	1	1.2
Valid In your opinion, what can be done to make the	More required time in the classroom. More required time behind the wheel. Required time for night driving. More required parental involvement in the training of juvenile drivers. (under 18 years of age) Require a learners / instructional permit before enrollment in a driver education program. Raise the age to obtain a learner's permit to 15. Then more restrictions on 16-17 year olds.	1	1.2
driver's education program effective in South Dakota?	More time in the car, especially in urban settings Perhaps require DRED instruction for Restricted Minor Permit	1	1.2
	My program is effective.	1	1.2
	Needs to be required.	1	1.2
	Networking Using experience of DrEd instructors when reviewing GDL	1	1.2
	No one can take before they are 16. Every student must take a driver education program before applying for a license.	1	1.2
	Offer it as part of high school curriculum	1	1.2
	Offer it year round in the public schools (require it!) Raise the driving age to 16. Exception (Modifications) can be made for farm & ranch young people. Or those where bus service is not provided.	1	1.2
	pass law so you can not use a cell phone when driving	1	1.2
	Provide State Standards similar to other classroom curriculum. Provide standardized expectations for teachers, along with State issued Textbooks, and tests.	1	1.2
	Raise the driving age, have continuing ed at a common site for all instructors.  State standards with updates.	1	1.2
	require more driving time for students, raise the driving age, make instructional materials easily available at an affordable cost. Make the laws more strict for violations for students up to the age of 18, right now most of them have no fear of losing their license for any type of violation.	1	1.2
	Require that all people take a driver education course before receiving a driving permit or license. I think that if the minimum age was raised to 16 it would help to be sure that students are prepared to comprehend the curriculum more than a 14 year-old student. The cost of driver education is definitely a factor in our rural community. A lot of parents feel that they can give their children the knowledge of the road themselves so that they can save themselves money. If all insurance companies would give young drivers that pass a driver education course a break in the rate, parents would see more benefit and be more willing to spend the money for the course.	1	1.2

	D		4.0
	Required course in high school curriculum	1	1.2
	Requiring all drivers to take driver's education before they can obtain their Driver's License and to increase the age level that they can get their license by at least one year.		1.2
	Set goals and standards for "behind the wheel". When a student completes these set goals and standards they pass this portion of Driver Education. I don't believe a set time is accurate. Some students need more time to complete goals and others pick them up very quickly. I believe we do a very good job teaching our students to drive effectively. I wouldn't change a whole lot of what we do. We far as total standards and tests. I can see ityes but I wouldn't want to take away the creativeness of a teacher. Maybe very general standards?	1	1.2
	Somehow get is back into the classroom and make it more reasonable for students to take. The cost is to expensive and personally I wouldn't pay for my own child to go through a DE program because of the cost. I think DE is good, but not cost effective. Somehow make every student at least take the written portion in school and the driving option would be something they would have to pay for.	1	1.2
Valid In your opinion, what	South Dakota currently has one of the least restrictive programs in the U.S. If we want our teens to stop killing themselves in vehicle crashes, we must implement stricter standards. Raise the age of licensure to 15, increase time driving with an adult minimum 6 months to 1 year so more hours of practice can be logged, continue night driving restriction until 17, implement restriction on the number of passengers allowed. In other words, the current graduated license requirements recommended by ADTSEA. Kids who live in the urban areas of the state are not safe with the current lax nature of driver licensing. Perhaps it works in the rural areas, but ALL young drivers would benefit from more practice driving time to get the much needed hours of experience. The restriction are in place for their safety. I also wish each young driver had to test with a DMV person instead of driving only with an instructor to pass. I feel there is pressure to pass all students who have paid.	1	1.2
can be done to make the	Standardize the curriculum.	1	1.2
driver's education program effective in South Dakota?	Students should not be driving until they are 15-16 years because of their maturity.	1	1.2
	That all students be required to take the course at their school. A uniformed statewide curriculum be implemented. Higher pay standards for qualified instructors, especially if teaching DE during the summer.	1	1.2
	The classroom part is way to theoretical for students. They need a more hands on based strategy. Most students zone out the theoretical part, even though it is important. They sleep trough the lectures currently being used, and can't follow the textbook scenarios that are supposed to help them. A simulator or video game approach plus expanded required hours behind the wheel would make it more real life for them. Lack of parent involvement is a big issue as well.	1	1.2
	The Dr. Ed program that I am familiar with is effective. I do feel that methods and materials need to be designed that deal with driving attitude. We do a good, responsible job of teaching rules and mechanics of driving, but I don't feel we get in the kid's head on doing responsible, controlled, defensive driving behavior.	1	1.2
	The items that I checked were to develop a curriculum that meets the standards both in-car and classroom. Who knows what some teachers are teaching. There is no regulation at this time.	1	1.2
	The number one answer I think is to make it mandatory for all students. Also, the schools should pay for the course; the cost per student is making the course prohibitive for many students in several schools. The way I see it is that we get in a vehicle almost every day of our livesdo we use geometry or science every day? Aren't we supposed to prepare our students for the rest of their liveswhat more important way to do this then by teaching them how to drive defensively and safely? I just don't understand why our state doesn't put more of an emphasis on driver education. Granted, the course will not automatically make you a safe driver, but it sure will not hurt, either. Driver education should be one of the most important courses in any school's curriculum!	1	1.2

	The program should work with the DOT and law enforcement to improve rules and regulations concerning student driversrestricting driving privilegesincreasing the driving ageetc. South Dakota does not do a very good job of protecting it's youth.	1	1.2
	There should be the opportunity to drive (and be paid) for students requiring more than the 6 hours of behind the wheel time. Our district only pays instructors for 6 hours. Some kids need 12, maybe 15, but all hours beyond 6 are on my time. That's why I quit teaching DE. I couldn't NOT teach the kids until they had mastered the basic skills but I couldn't afford to be a volunteer either.	1	1.2
Valid In your opinion, what can be done to make the driver's education program effective in South Dakota?	instructors could share and discuss ideas based on the same standards that are available. Also, the state would benefit instructors with renewal credit/inservice events so that they can be made aware not only of changes in driving laws, but also share ideas at these events. One huge benefit that I have in my area is a sheriff's department that has been very helpful in providing deputies and highway patrol officers to give presentations to the classes. This has been a highlight of the class, and strengthens the positive view that teen drivers have regarding law enforcement. This would be worthwhile to coordinate with the SD Highway Patrol to set up more of these presentations in the schools. And to be honest, I do wonder if not allowing drivers to begin until the age of 15 would be better, since I have come across some 14 year olds who may not be quite ready for the rigors and distractions of driving.	1	1.2
	Total <b>R</b> esponse	86 Frequency	100 Valid Percent
	1.00	4	5.2
	2.00	8	10.4
South Dakota currently	3.00	12	15.6
does a good job of	4.00	42	54.5
regulating driver's	5.00	11	14.3
education	Total	77	100.0
	Missing System	9	
	Total	86	
	Response	Frequency	Valid Percent
	1.00	6	7.8
South Dakota should	2.00	10	13.0
require some sort of	3.00 4.00	23 28	29.9 36.4
continuing education in	5.00	10	13.0
conjunction with re-	Total	77	100.0
certification of instructors	Missing System	9	100.0
	Total	86	
	Response	Frequency	Valid Percent
	1.00	3	3.8
	2.00	6	7.7
South Dakota should	3.00	13	16.7
require uniform standards	4.00	34	43.6
for all driver's education	5.00	22	28.2
programs	Total	78	100.0
	Missing System	8	
	Total	86	

	Response	Frequency	Valid Percent
South Dakota should	1.00	4	5.1
require a standardized	2.00	7	9.0
classroom curriculum and	3.00	13	16.7
testing for all driver's	4.00	27	34.6
education programs (Or a	5.00	27	34.6
curriculum that meets the	Tota	T 78	100.0
standard)	Missing System	n 8	
	Tota	l 86	
	Response	Frequency	Valid Percent
	1.00		5.1
South Dakota should	2.00	6	7.7
require a standardized in-	3.00	14	17.9
car curriculum for all	4.00	30	38.5
driver's education programs	5.00	24	30.8
(Or a curriculum that meets	Tota	T 78	100.0
the standard)	Missing System		
	Tota	l 86	
	Response	Frequency	Valid Percent
	1.00		5.1
	2.00		14.1
South Dakota should	3.00		10.3
increase the minimum	4.00		19.2
driving age	5.00		51.3
	Tota		100.0
	Missing System		
	Tota		
	Response	Frequency	Valid Percent
	1.00		2.6
South Dakota should	2.00		11.5
consider expanding	3.00		15.4
restrictions on the current	4.00		21.8
Graduated Driver Licensing	5.00		48.7
(restricted license) Missing	Tota		100.0
System	Missing System	<del>-</del>	
	Tota	l 86	

## **Appendix H: Driver Education Administrator Survey Results**

	Response	Frequency	Valid %
	I review implementation plans and make recommendations	23	47.9
What role do you play	I approve recommendations from others	11	22.9
in supporting	I am not involved	7	14.6
implementation of	Other (Please specify)	7	14.6
driver's education in	Total	48	100.0
your organization?	Missing System	1	
	Total	49	
	Response	Frequency	Valid %
	,,,,,,,,,,,,,,,,,,,,,,,,,,,,,,,,,,,,,,	43	87.8
What role do you play	I am the HS Principal who evaluates the program as well as the DE instructor.	1	2.0
in supporting	I supervise our current Driver's Ed instructors	1	2.0
implementation of	I teach driver's ed	1	2.0
driver's education in	Provide materials and support	1	2.0
your organization: - Other	School Administrator - oversight for the program	1	2.0
Ottlei	Work with youth who are taking Drivers education	1	2.0
	Total	49	100.0
			Valid
	Response	Frequency	%
	I review candidate material and make recommendations	18	37.5
What role do you play	I approve recommendations from others	14	29.2
in selecting the	I am not involved	12	25.0
driver's education	Other (Please specify)	4	8.3
curriculum for your	Total	48	100.0
organization?	Missing System	1	
	Total	49	
	Response	Frequency	Valid %
		46	93.9
What role do you play in selecting the	I pick it	1	2.0
driver's education curriculum for your	Review with the instructor and update based on instructor recommendations	1	2.0
organization: Other	we review material, purchase material for prevention library	1	2.0
ŭ	Total	49	100.0
	Response	Frequency	Valid %
L.,,	I review and make recommendations	21	43.8
What role do you play in creating and	I am responsible for standards and provide authorization	15	31.3
ensuring curriculum	I am not involved	10	20.8
standards in your	Other (Please specify)	2	4.2
district or	Total	48	100.0
organization?	Missing System	1	
	Total	49	Meli-L
	Response	Frequency	Valid %
What role do you play		47	95.9
in creating and ensuring curriculum	I trust the advice of the instructor who has done this program for 20 years.	1	2.0
standards in your district or	provide input as a consultant	1	2.0
organization: Other	Total	49	100.0

		_		Valid	Cumulative
	Response	Frequency	%	%	%
	At the black and a standard and the deliceration at the Deliteration	3	6.1	6.1	6.1
	At this time our students attend the drivers training at the Britton-Hecla school.	1	2.0	2.0	8.2
	Basically walk through, observe, and monitor what is doing on in the classroom.	1	2.0	2.0	10.2
	Building administrator that coordinates with the instructor that organizes and delivers the Dr Ed instruction.	1	2.0	2.0	12.2
	Driver's Education is delivered through a summer program. I am present in the building should any issues arise in the classroom or while driving.	1	2.0	2.0	14.3
	From classroom work and through the driving experience.	1	2.0	2.0	16.3
	Help set up and monitor classes within the school as the classes are going on during the summer.	1	2.0	2.0	18.4
	I am also the instructor.	1	2.0	2.0	20.4
	I am the classroom instructor of the driver education class.	1	2.0	2.0	22.4
	I am the driver education instructor. Curriculum and class delivery are my responsibility.	1	2.0	2.0	24.5
	I am the instructor of the driver's education program. I provide the driving experience for the students.	1	2.0	2.0	26.5
	I am the supervisor in charge of the driver's education teacher. I monitor the daily activities that the teacher implements to teach the students.	1	2.0	2.0	28.6
	I assist with the signing up process and will observe the classroom instruction portion of it at times. I also post the information to their transcript.	1	2.0	2.0	30.6
In what ways do you monitor or evaluate	I coordinate the scheduling in getting my students to the classes. We cooperate with another district, and the classes are offered in that other district. I just manage the signing up of our students, and then coordinate the transportation to and from the class.	1	2.0	2.0	32.7
delivery of driver's	I deliver the education	1	2.0	2.0	34.7
education?	I do not monitor or evaluate the delivery of the program.	1	2.0	2.0	36.7
	I do not monitor.	1	2.0	2.0	38.8
	I educate students in the driver education car and oversee the classroom instruction.	1	2.0	2.0	40.8
	I ensure that it is in the school's schedule and that students get enrolled.	1	2.0	2.0	42.9
	I evaluate the class during the instructional phase of instruction.	1	2.0	2.0	44.9
	I evaluate the teacher.	1	2.0	2.0	46.9
	I observe and evaluate our instructor to monitor what curriculum is being covered.	1	2.0	2.0	49.0
	I recommend the curriculum and the instructor and I discuss the material covered and how it will be covered in the class.	1	2.0	2.0	51.0
	I set up observation times, have students complete questionnaires and have an extremely competent instructor.	1	2.0	2.0	53.1
	I supervise the instructor. I do not do a formal evaluation as she has been teaching the course for many years and stays current with new laws, etc.	1	2.0	2.0	55.1
	I supervise the teacher.	1	2.0	2.0	57.1
	I teach the class and driving	1	2.0	2.0	59.2
	I teach the class.	2	4.1	4.1	63.3
	I walk through the classrooms. I meet with the teachers and state my expectations. I occasionally sit in on presentations by teacher or guest. I occasionally ride in the vehicle while student is driving and teacher guiding.	1	2.0	2.0	65.3
	I work with the instructor and ensure that the 30 hours of classroom instruction and 6 hours of driving is completed for all students. I observe and ensure that course goals are met.	1	2.0	2.0	67.3

	Insure the qualifications of teacher. Review syllabus and class		2.0	2.0	(0.4
	schedules. Develop lists of students taking the course. Periodically make contact with the instructor about questions or concerns.	1	2.0	2.0	69.4
	Interview teacher candidates and review the curriculum they will use.	1	2.0	2.0	71.4
	It is taught by our Superintendent so I review some things but basically				
	he does the review.	1	2.0	2.0	73.5
	n/a	1	2.0	2.0	75.5
	Summary review with instructor upon completion of each program	1	2.0	2.0	77.6
	Supervise students during instruction.	1	2.0	2.0	79.6
	Teacher evaluations, student feedback.	1	2.0	2.0	81.6
	The driver's ed instructor comes to me and we talk about when we are going to have classes. He will inform me if we are doing something				
	different from the past. I do show up to the class room a number of				
In what ways do you	times to see how the he and the students are doing. During the summer	1	2.0	2.0	83.7
monitor or evaluate	when the students are driving, I do visit with the students periodically				
delivery of driver's	and with the instructor almost daily.				
education?	The instructor handles curriculum and shares about what is happening in class and on the road with students. I am indirectly involved.	1	2.0	2.0	85.7
	This is a summer program only. Teachers are driver's education				
	certified and follow the assigned curriculum.	1	2.0	2.0	87.8
	Through discussion's with our instructor's and their data.	1	2.0	2.0	89.8
	Through district approved evaluation system.	1	2.0	2.0	91.8
	Through observation of the classroom activity, checking lesson plans,				
	and making sure that each student does an adequate job of driving	1	2.0	2.0	93.9
	while supervised by the instructor	1	2.0	2.0	OF O
	We do not do a driver's education program.  We provide materials and use instructor comments to modify our	1	2.0	2.0	95.9
	resources	1	2.0	2.0	98.0
	Working with the youth who are taking the course	1	2.0	2.0	100.0
	Total	49	100.0	100.0	100.0
		49	100.0	100.0 <b>Valid</b>	Cumulative
		49 Frequency	100.0	100.0 Valid %	Cumulative %
	Total Response	49 Frequency 9	100.0 % 18.4	100.0 Valid % 18.4	Cumulative % 18.4
	Total  Response 6 driving 12 hours riding 30 hrs classroom	49 Frequency 9	100.0 % 18.4 2.0	100.0 Valid % 18.4 2.0	Cumulative % 18.4 20.4
	Total  Response 6 driving 12 hours riding 30 hrs classroom Classroom visits	Frequency 9 1	100.0 % 18.4 2.0 2.0	100.0 Valid % 18.4 2.0 2.0	Cumulative % 18.4 20.4 22.4
	Total  Response  6 driving 12 hours riding 30 hrs classroom Classroom visits Completion only.	49  Frequency 9 1 1 1	100.0 % 18.4 2.0 2.0 2.0	100.0 Valid % 18.4 2.0 2.0 2.0	Cumulative % 18.4 20.4 22.4 24.5
	Total  Response  6 driving 12 hours riding 30 hrs classroom Classroom visits Completion only. Constantly watch our student drivers and get feedback from the public.	49 Frequency 9 1 1 1 1	100.0 % 18.4 2.0 2.0 2.0 2.0	100.0 Valid % 18.4 2.0 2.0 2.0 2.0	Cumulative % 18.4 20.4 22.4 24.5 26.5
	Response  6 driving 12 hours riding 30 hrs classroom Classroom visits Completion only. Constantly watch our student drivers and get feedback from the public. Driver training and tests completed at the end of the course.	49 Frequency 9 1 1 1 1 1	100.0 % 18.4 2.0 2.0 2.0 2.0 2.0	100.0 Valid % 18.4 2.0 2.0 2.0 2.0 2.0	Cumulative % 18.4 20.4 22.4 24.5 26.5 28.6
	Response  6 driving 12 hours riding 30 hrs classroom Classroom visits Completion only. Constantly watch our student drivers and get feedback from the public. Driver training and tests completed at the end of the course. I am available to answer questions and discuss various scenarios with	49 Frequency 9 1 1 1 1 1	100.0 % 18.4 2.0 2.0 2.0 2.0	100.0 Valid % 18.4 2.0 2.0 2.0 2.0	Cumulative % 18.4 20.4 22.4 24.5 26.5
	Response  6 driving 12 hours riding 30 hrs classroom Classroom visits Completion only. Constantly watch our student drivers and get feedback from the public. Driver training and tests completed at the end of the course.	49 Frequency 9 1 1 1 1 1	100.0 % 18.4 2.0 2.0 2.0 2.0 2.0	100.0 Valid % 18.4 2.0 2.0 2.0 2.0 2.0	Cumulative % 18.4 20.4 22.4 24.5 26.5 28.6
	Response  6 driving 12 hours riding 30 hrs classroom Classroom visits Completion only. Constantly watch our student drivers and get feedback from the public. Driver training and tests completed at the end of the course. I am available to answer questions and discuss various scenarios with the instructor on a daily basis.	49 Frequency 9 1 1 1 1 1 1	100.0 % 18.4 2.0 2.0 2.0 2.0 2.0 2.0	100.0 Valid % 18.4 2.0 2.0 2.0 2.0 2.0	Cumulative % 18.4 20.4 22.4 24.5 26.5 28.6 30.6
	Response  6 driving 12 hours riding 30 hrs classroom Classroom visits Completion only. Constantly watch our student drivers and get feedback from the public. Driver training and tests completed at the end of the course. I am available to answer questions and discuss various scenarios with the instructor on a daily basis. I check on the effectiveness of the teacher. I deliver the program. I do not monitor the effectiveness of the program. I evaluate the	49 Frequency 9 1 1 1 1 1 1 1	100.0 % 18.4 2.0 2.0 2.0 2.0 2.0 2.0 2.0	100.0 Valid % 18.4 2.0 2.0 2.0 2.0 2.0 2.0	Cumulative % 18.4 20.4 22.4 24.5 26.5 28.6 30.6
In what ways do you	Response  6 driving 12 hours riding 30 hrs classroom Classroom visits Completion only. Constantly watch our student drivers and get feedback from the public. Driver training and tests completed at the end of the course. I am available to answer questions and discuss various scenarios with the instructor on a daily basis. I check on the effectiveness of the teacher. I deliver the program. I do not monitor the effectiveness of the program. I evaluate the students progress during the program but I do not do any follow up	49  Frequency 9 1 1 1 1 1 1 1 1 1	100.0 % 18.4 2.0 2.0 2.0 2.0 2.0 2.0 2.0 2.0 2.0 2.0	100.0 Valid % 18.4 2.0 2.0 2.0 2.0 2.0 2.0 2.0 2.0	Cumulative %  18.4  20.4  22.4  24.5  26.5  28.6  30.6  32.7  34.7
monitor or evaluate	Response  6 driving 12 hours riding 30 hrs classroom Classroom visits Completion only. Constantly watch our student drivers and get feedback from the public. Driver training and tests completed at the end of the course. I am available to answer questions and discuss various scenarios with the instructor on a daily basis. I check on the effectiveness of the teacher. I deliver the program. I do not monitor the effectiveness of the program. I evaluate the students progress during the program but I do not do any follow up once the have completed the program.	49 Frequency 9 1 1 1 1 1 1 1 1 1	100.0 % 18.4 2.0 2.0 2.0 2.0 2.0 2.0 2.0 2.0	100.0 Valid % 18.4 2.0 2.0 2.0 2.0 2.0 2.0 2.0 2.0	Cumulative % 18.4 20.4 22.4 24.5 26.5 28.6 30.6 32.7 34.7 36.7
monitor or evaluate effectiveness of	Response  6 driving 12 hours riding 30 hrs classroom Classroom visits Completion only. Constantly watch our student drivers and get feedback from the public. Driver training and tests completed at the end of the course. I am available to answer questions and discuss various scenarios with the instructor on a daily basis. I check on the effectiveness of the teacher. I deliver the program. I do not monitor the effectiveness of the program. I evaluate the students progress during the program but I do not do any follow up once the have completed the program. I do not monitor.	49 Frequency 9 1 1 1 1 1 1 1 1 1 1	100.0  % 18.4 2.0 2.0 2.0 2.0 2.0 2.0 2.0 2.0 2.0 2.0	100.0 Valid % 18.4 2.0 2.0 2.0 2.0 2.0 2.0 2.0 2.0	Cumulative % 18.4 20.4 22.4 24.5 26.5 28.6 30.6 32.7 34.7 36.7
monitor or evaluate	Response  6 driving 12 hours riding 30 hrs classroom Classroom visits Completion only. Constantly watch our student drivers and get feedback from the public. Driver training and tests completed at the end of the course. I am available to answer questions and discuss various scenarios with the instructor on a daily basis. I check on the effectiveness of the teacher. I deliver the program. I do not monitor the effectiveness of the program. I evaluate the students progress during the program but I do not do any follow up once the have completed the program. I do not monitor. I don't monitor or evaluate the effectiveness of driver's education. It is	49 Frequency 9 1 1 1 1 1 1 1 1 1	100.0 % 18.4 2.0 2.0 2.0 2.0 2.0 2.0 2.0 2.0	100.0 Valid % 18.4 2.0 2.0 2.0 2.0 2.0 2.0 2.0 2.0	Cumulative %  18.4  20.4  22.4  24.5  26.5  28.6  30.6  32.7  34.7  36.7
monitor or evaluate effectiveness of	Response  6 driving 12 hours riding 30 hrs classroom Classroom visits Completion only. Constantly watch our student drivers and get feedback from the public. Driver training and tests completed at the end of the course. I am available to answer questions and discuss various scenarios with the instructor on a daily basis. I check on the effectiveness of the teacher. I deliver the program. I do not monitor the effectiveness of the program. I evaluate the students progress during the program but I do not do any follow up once the have completed the program. I do not monitor.	49 Frequency 9 1 1 1 1 1 1 1 1 1 1	100.0  % 18.4 2.0 2.0 2.0 2.0 2.0 2.0 2.0 2.0 2.0 2.0	100.0 Valid % 18.4 2.0 2.0 2.0 2.0 2.0 2.0 2.0 2.0	Cumulative % 18.4 20.4 22.4 24.5 26.5 28.6 30.6 32.7 34.7 36.7
monitor or evaluate effectiveness of	Response  6 driving 12 hours riding 30 hrs classroom Classroom visits Completion only. Constantly watch our student drivers and get feedback from the public. Driver training and tests completed at the end of the course. I am available to answer questions and discuss various scenarios with the instructor on a daily basis. I check on the effectiveness of the teacher. I deliver the program. I do not monitor the effectiveness of the program. I evaluate the students progress during the program but I do not do any follow up once the have completed the program. I do not monitor. I don't monitor or evaluate the effectiveness of driver's education. It is offered in another district, and we share the cost. The school pays half of the cost, and the parents pay the other half. I evaluate by checking their final 9 week grade to see if they get 80%.	49 Frequency 9 1 1 1 1 1 1 1 1 1 1	100.0  % 18.4 2.0 2.0 2.0 2.0 2.0 2.0 2.0 2.0 2.0 2.0	100.0 Valid % 18.4 2.0 2.0 2.0 2.0 2.0 2.0 2.0 2.0	Cumulative % 18.4 20.4 22.4 24.5 26.5 28.6 30.6 32.7 34.7 36.7
monitor or evaluate effectiveness of	Response  6 driving 12 hours riding 30 hrs classroom Classroom visits Completion only.  Constantly watch our student drivers and get feedback from the public. Driver training and tests completed at the end of the course.  I am available to answer questions and discuss various scenarios with the instructor on a daily basis.  I check on the effectiveness of the teacher.  I deliver the program. I do not monitor the effectiveness of the program. I evaluate the students progress during the program but I do not do any follow up once the have completed the program. I do not monitor.  I don't monitor or evaluate the effectiveness of driver's education. It is offered in another district, and we share the cost. The school pays half of the cost, and the parents pay the other half.  I evaluate by checking their final 9 week grade to see if they get 80%. This would be a double check, because the teacher does a first check.	49  Frequency 9 1 1 1 1 1 1 1 1 1 1 1 1 1 1 1 1 1 1	100.0  % 18.4 2.0 2.0 2.0 2.0 2.0 2.0 2.0 2.0 2.0 2.0	100.0 Valid % 18.4 2.0 2.0 2.0 2.0 2.0 2.0 2.0 2.0	Cumulative % 18.4 20.4 22.4 24.5 26.5 28.6 30.6 32.7 34.7 36.7 38.8 40.8
monitor or evaluate effectiveness of	Response  6 driving 12 hours riding 30 hrs classroom Classroom visits Completion only. Constantly watch our student drivers and get feedback from the public. Driver training and tests completed at the end of the course. I am available to answer questions and discuss various scenarios with the instructor on a daily basis. I check on the effectiveness of the teacher. I deliver the program. I do not monitor the effectiveness of the program. I evaluate the students progress during the program but I do not do any follow up once the have completed the program. I do not monitor. I don't monitor or evaluate the effectiveness of driver's education. It is offered in another district, and we share the cost. The school pays half of the cost, and the parents pay the other half. I evaluate by checking their final 9 week grade to see if they get 80%. This would be a double check, because the teacher does a first check. I get feedback from the instructor and welcome any feedback from	49  Frequency 9 1 1 1 1 1 1 1 1 1 1 1 1 1 1 1 1 1 1	100.0  % 18.4 2.0 2.0 2.0 2.0 2.0 2.0 2.0 2.0 2.0 2.0	100.0 Valid % 18.4 2.0 2.0 2.0 2.0 2.0 2.0 2.0 2.0	Cumulative % 18.4 20.4 22.4 24.5 26.5 28.6 30.6 32.7 34.7 36.7 38.8 40.8
monitor or evaluate effectiveness of	Response  6 driving 12 hours riding 30 hrs classroom Classroom visits Completion only. Constantly watch our student drivers and get feedback from the public. Driver training and tests completed at the end of the course. I am available to answer questions and discuss various scenarios with the instructor on a daily basis. I check on the effectiveness of the teacher. I deliver the program. I do not monitor the effectiveness of the program. I evaluate the students progress during the program but I do not do any follow up once the have completed the program. I don't monitor or evaluate the effectiveness of driver's education. It is offered in another district, and we share the cost. The school pays half of the cost, and the parents pay the other half. I evaluate by checking their final 9 week grade to see if they get 80%. This would be a double check, because the teacher does a first check. I get feedback from the instructor and welcome any feedback from parents.	49 Frequency 9 1 1 1 1 1 1 1 1 1 1 1 1 1 1 1 1 1 1	100.0  % 18.4 2.0 2.0 2.0 2.0 2.0 2.0 2.0 2.0 2.0 2.0	100.0 Valid % 18.4 2.0 2.0 2.0 2.0 2.0 2.0 2.0 2.0 2.0 2.0	Cumulative %  18.4  20.4  22.4  24.5  26.5  28.6  30.6  32.7  34.7  36.7  38.8  40.8
monitor or evaluate effectiveness of	Response  6 driving 12 hours riding 30 hrs classroom Classroom visits Completion only. Constantly watch our student drivers and get feedback from the public. Driver training and tests completed at the end of the course. I am available to answer questions and discuss various scenarios with the instructor on a daily basis. I check on the effectiveness of the teacher. I deliver the program. I do not monitor the effectiveness of the program. I evaluate the students progress during the program but I do not do any follow up once the have completed the program. I do not monitor. I don't monitor or evaluate the effectiveness of driver's education. It is offered in another district, and we share the cost. The school pays half of the cost, and the parents pay the other half. I evaluate by checking their final 9 week grade to see if they get 80%. This would be a double check, because the teacher does a first check. I get feedback from the instructor and welcome any feedback from parents. I monitor the daily activities of the driver's education program.	49 Frequency 9 1 1 1 1 1 1 1 1 1 1 1 1 1 1 1 1 1 1	100.0  % 18.4 2.0 2.0 2.0 2.0 2.0 2.0 2.0 2.0 2.0 2.0	100.0 Valid % 18.4 2.0 2.0 2.0 2.0 2.0 2.0 2.0 2.0 2.0 2.0	Cumulative %  18.4  20.4  22.4  24.5  26.5  28.6  30.6  32.7  34.7  36.7  38.8  40.8  42.9  44.9
monitor or evaluate effectiveness of	Response  6 driving 12 hours riding 30 hrs classroom Classroom visits Completion only. Constantly watch our student drivers and get feedback from the public. Driver training and tests completed at the end of the course. I am available to answer questions and discuss various scenarios with the instructor on a daily basis. I check on the effectiveness of the teacher. I deliver the program. I do not monitor the effectiveness of the program. I evaluate the students progress during the program but I do not do any follow up once the have completed the program. I do not monitor. I don't monitor or evaluate the effectiveness of driver's education. It is offered in another district, and we share the cost. The school pays half of the cost, and the parents pay the other half. I evaluate by checking their final 9 week grade to see if they get 80%. This would be a double check, because the teacher does a first check. I get feedback from the instructor and welcome any feedback from parents. I monitor the daily activities of the driver's education program. I monitor the grading of the students and record this on their transcripts.	49 Frequency 9 1 1 1 1 1 1 1 1 1 1 1 1 1 1 1 1 1 1	100.0  % 18.4 2.0 2.0 2.0 2.0 2.0 2.0 2.0 2.0 2.0 2.0	100.0 Valid % 18.4 2.0 2.0 2.0 2.0 2.0 2.0 2.0 2.0 2.0 2.0	Cumulative %  18.4 20.4 22.4 24.5 26.5 28.6 30.6 32.7 34.7 36.7  38.8 40.8  42.9  44.9  46.9 49.0
monitor or evaluate effectiveness of	Response  6 driving 12 hours riding 30 hrs classroom Classroom visits Completion only. Constantly watch our student drivers and get feedback from the public. Driver training and tests completed at the end of the course. I am available to answer questions and discuss various scenarios with the instructor on a daily basis. I check on the effectiveness of the teacher. I deliver the program. I do not monitor the effectiveness of the program. I evaluate the students progress during the program but I do not do any follow up once the have completed the program. I do not monitor. I don't monitor or evaluate the effectiveness of driver's education. It is offered in another district, and we share the cost. The school pays half of the cost, and the parents pay the other half. I evaluate by checking their final 9 week grade to see if they get 80%. This would be a double check, because the teacher does a first check. I get feedback from the instructor and welcome any feedback from parents. I monitor the daily activities of the driver's education program.	49  Frequency 9 1 1 1 1 1 1 1 1 1 1 1 1 1 1 1 1 1 1	100.0  % 18.4 2.0 2.0 2.0 2.0 2.0 2.0 2.0 2.0 2.0 2.0	100.0 Valid % 18.4 2.0 2.0 2.0 2.0 2.0 2.0 2.0 2.0 2.0 2.0	Cumulative %  18.4  20.4  22.4  24.5  26.5  28.6  30.6  32.7  34.7  36.7  38.8  40.8  42.9  44.9
monitor or evaluate effectiveness of	Response  6 driving 12 hours riding 30 hrs classroom Classroom visits Completion only. Constantly watch our student drivers and get feedback from the public. Driver training and tests completed at the end of the course. I am available to answer questions and discuss various scenarios with the instructor on a daily basis. I check on the effectiveness of the teacher. I deliver the program. I do not monitor the effectiveness of the program. I evaluate the students progress during the program but I do not do any follow up once the have completed the program. I do not monitor. I don't monitor or evaluate the effectiveness of driver's education. It is offered in another district, and we share the cost. The school pays half of the cost, and the parents pay the other half. I evaluate by checking their final 9 week grade to see if they get 80%. This would be a double check, because the teacher does a first check. I get feedback from the instructor and welcome any feedback from parents. I monitor the daily activities of the driver's education program. I monitor the grading of the students and record this on their transcripts. I only monitor, I do not evaluate.	49  Frequency 9 1 1 1 1 1 1 1 1 1 1 1 1 1 1 1 1 1 1	100.0  % 18.4 2.0 2.0 2.0 2.0 2.0 2.0 2.0 2.0 2.0 2.0	100.0 Valid % 18.4 2.0 2.0 2.0 2.0 2.0 2.0 2.0 2.0 2.0 2.0	Cumulative %  18.4 20.4 22.4 24.5 26.5 28.6 30.6  32.7 34.7 36.7  38.8 40.8  42.9  44.9  46.9 49.0 51.0

]		I teach the class.	1	2.0	2.0	57.1
	I touch base with the teacher. He is a v accountable instructor. I need to do very little. It may	ery experienced and ay be very different if	1	2.0	2.0	59.2
	I try to evaluate the readiness of the studen responsibilities after the completion of the course.		1	2.0	2.0	61.2
	Informal, including Student success in passir		1	2.0	2.0	63.3
		f completed classes.	1	2.0	2.0	65.3
	Monitor the number of students pas		1	2.0	2.0	67.3
		n/a	1	2.0	2.0	69.4
		NA	2	4.1	4.1	73.5
	No formal classroom visits, but check with progre ta	ess of instruction and alk with the students.	1	2.0	2.0	75.5
In what ways do you		Observation	1	2.0	2.0	77.6
monitor or evaluate	Observation and stud		1	2.0	2.0	79.6
effectiveness of driver's education?	Observation of classroom and student driving perio	plans.	1	2.0	2.0	81.6
	Our format for monitoring effectiveness is to loo overall, and then successful completion of ol		1	2.0	2.0	83.7
	review of material, dissemination of	prevention materials	1	2.0	2.0	85.7
		student results.	1	2.0	2.0	87.8
		/instructor feedback.	1	2.0	2.0	89.8
	Summary review with instructor upon comple Review the number of students that successfully co		1	2.0	2.0	91.8
	That is a tough question. A qualitative evaluat convinced that driver education is helpful to stu	ion is not done. I am	1	2.0	2.0	93.9
	Through conversation		1	2.0	2.0	95.9
	Through driving and through classroom inte		1	2.0	2.0	98.0
	We do not do a driver's		1	2.0	2.0	100.0
		Total	49	100.0	100.0	
	Response				Valid	
	Response		Frequency	%		Cumulative %
		Unchecked	Frequency 41	<b>%</b> 83.7	% 91.1	Cumulative % 91.1
	AAA D.'	Unchecked Checked			%	%
	AAA Driver Improvement Program		41 4	83.7	% 91.1	% 91.1
	AAA Driver Improvement Program	Checked	41 4 45 4	83.7 8.2	% 91.1 8.9	% 91.1
	AAA Driver Improvement Program	Checked Total Missing System Total	41 4 45 4 49	83.7 8.2 91.8 8.2 100.0	% 91.1 8.9 100.0	% 91.1 100.0
	AAA Driver Improvement Program	Checked Total Missing System Total Unchecked	41 4 45 4 49 36	83.7 8.2 91.8 8.2 100.0 73.5	% 91.1 8.9 100.0 80.0	% 91.1 100.0
What published		Checked Total Missing System Total Unchecked Checked	41 4 45 4 49 36 9	83.7 8.2 91.8 8.2 100.0 73.5 18.4	% 91.1 8.9 100.0 80.0 20.0	% 91.1 100.0
classroom	AAA Driver Safety Brochures	Checked Total Missing System Total Unchecked Checked Total	41 4 45 4 49 36 9 45	83.7 8.2 91.8 8.2 100.0 73.5 18.4 91.8	% 91.1 8.9 100.0 80.0	% 91.1 100.0
classroom textbook/curriculum/m	AAA Driver Safety Brochures	Checked Total Missing System Total Unchecked Checked Total Missing System	41 4 45 4 49 36 9 45 4	83.7 8.2 91.8 8.2 100.0 73.5 18.4 91.8 8.2	% 91.1 8.9 100.0 80.0 20.0	% 91.1 100.0
classroom textbook/curriculum/m aterials do teachers within your district,	AAA Driver Safety Brochures	Checked Total Missing System Total Unchecked Checked Total Missing System Total	41 4 45 4 49 36 9 45 4	83.7 8.2 91.8 8.2 100.0 73.5 18.4 91.8 8.2 100.0	% 91.1 8.9 100.0 80.0 20.0 100.0	% 91.1 100.0 80.0 100.0
classroom textbook/curriculum/m aterials do teachers within your district, institution, or agency	AAA Driver Safety Brochures	Checked Total Missing System Total Unchecked Checked Total Missing System Total Unchecked	41 4 45 4 49 36 9 45 4 49 41	83.7 8.2 91.8 8.2 100.0 73.5 18.4 91.8 8.2 100.0 83.7	% 91.1 8.9 100.0 80.0 20.0 100.0	% 91.1 100.0 80.0 100.0
classroom textbook/curriculum/m aterials do teachers within your district,	AAA Driver Safety Brochures	Checked Total Missing System Total Unchecked Checked Total Missing System Total Unchecked Checked Checked	41 4 45 4 49 36 9 45 4 49 41	83.7 8.2 91.8 8.2 100.0 73.5 18.4 91.8 8.2 100.0 83.7 8.2	% 91.1 8.9 100.0 80.0 20.0 100.0 91.1 8.9	% 91.1 100.0 80.0 100.0
classroom textbook/curriculum/m aterials do teachers within your district, institution, or agency	AAA Driver Safety Brochures	Checked Total Missing System Total Unchecked Checked Total Missing System Total Unchecked Checked Total Total Total Unchecked Total	41 4 45 4 49 36 9 45 4 49 41 4 45	83.7 8.2 91.8 8.2 100.0 73.5 18.4 91.8 8.2 100.0 83.7 8.2 91.8	% 91.1 8.9 100.0 80.0 20.0 100.0	% 91.1 100.0 80.0 100.0
classroom textbook/curriculum/m aterials do teachers within your district, institution, or agency	AAA Driver Safety Brochures	Checked Total Missing System Total Unchecked Checked Total Missing System Total Unchecked Checked Total Missing System Total Unchecked Checked Total Missing System	41 4 45 4 49 36 9 45 4 49 41 4 45 4	83.7 8.2 91.8 8.2 100.0 73.5 18.4 91.8 8.2 100.0 83.7 8.2 91.8 8.2	% 91.1 8.9 100.0 80.0 20.0 100.0 91.1 8.9	% 91.1 100.0 80.0 100.0
classroom textbook/curriculum/m aterials do teachers within your district, institution, or agency	AAA Driver Safety Brochures	Checked Total Missing System Total Unchecked Checked Total Missing System Total Unchecked Checked Total Unchecked Checked Total Missing System Total Total Missing System	41 4 45 4 49 36 9 45 4 49 41 4 45 4	83.7 8.2 91.8 8.2 100.0 73.5 18.4 91.8 8.2 100.0 83.7 8.2 91.8 8.2	% 91.1 8.9 100.0 80.0 20.0 100.0 91.1 8.9	91.1 100.0 80.0 100.0 91.1 100.0
classroom textbook/curriculum/m aterials do teachers within your district, institution, or agency	AAA Driver Safety Brochures	Checked Total Missing System Total Unchecked Checked Total Missing System Total Unchecked Checked Total Unchecked Checked Total Unchecked Total Missing System Total Unchecked	41 4 45 4 49 36 9 45 4 49 41 4 45 4	83.7 8.2 91.8 8.2 100.0 73.5 18.4 91.8 8.2 100.0 83.7 8.2 91.8 8.2	% 91.1 8.9 100.0 80.0 20.0 100.0 91.1 8.9	91.1 100.0 80.0 100.0 91.1 100.0
classroom textbook/curriculum/m aterials do teachers within your district, institution, or agency	AAA Driver Safety Brochures	Checked Total Missing System Total Unchecked Checked Total Missing System Total Unchecked Checked Total Unchecked Checked Total Missing System Total Total Missing System	41 4 45 4 49 36 9 45 4 49 41 4 45 4 49 41	83.7 8.2 91.8 8.2 100.0 73.5 18.4 91.8 8.2 100.0 83.7 8.2 91.8 8.2 100.0 83.7	% 91.1 8.9 100.0 20.0 100.0 91.1 8.9 100.0	91.1 100.0 80.0 100.0 91.1 100.0
classroom textbook/curriculum/m aterials do teachers within your district, institution, or agency	AAA Driver Safety Brochures  AAA How to Drive	Checked Total Missing System Total Unchecked Checked Total Missing System Total Unchecked Checked Total Unchecked Checked Total Unchecked Checked Total Missing System Total Unchecked Checked Checked	41 4 45 4 49 36 9 45 4 49 41 4 49 41 4	83.7 8.2 91.8 8.2 100.0 73.5 18.4 91.8 8.2 100.0 83.7 8.2 100.0 83.7 8.2	% 91.1 8.9 100.0 20.0 100.0 91.1 8.9 100.0	91.1 100.0 80.0 100.0 91.1 100.0

		Unchecked	30	61.2	66.7	66.7
		Checked	15	30.6	33.3	100.0
	AAA Responsible Driving	Total	45	91.8	100.0	100.0
	7 V V C Cesponsible Briving	Missing System	4	8.2	100.0	
		Total	49	100.0		
		Unchecked	39	79.6	86.7	86.7
		Checked	6	12.2	13.3	100.0
	AAA Teaching Your Teens to Drive	Total	45	91.8	100.0	
	and the second s	Missing System	4	8.2		
		Total	49	100.0		
		Unchecked	45	91.8	100.0	100.0
		Checked				
	ADTSEA Curriculum	Total				
		Missing System	4	8.2		
		Total	49	100.0		
		Unchecked	32	65.3	71.1	71.1
		Checked	13	26.5	28.9	100.0
	Drive Right (Prentice Hall)	Total	45	91.8	100.0	
	, J , ( , , , , , , , , , , , , , , , ,	Missing System	4	8.2		
		Total	49	100.0		
		Unchecked	44	89.8	97.8	97.8
		Checked	1	2.0	2.2	100.0
	Handbook Plus/Today's Handbook Plus	Total	45	91.8	100.0	
	(Propulsion/NTSA International)	Missing System	4	8.2		
What published		Total	49	100.0		
classroom textbook/curriculum/m		Unchecked	43	87.8	95.6	95.6
aterials do teachers		Checked	2	4.1	4.4	100.0
within your district,	License to Drive (Alliance for Safe Driving)	Total	45	91.8	100.0	10010
institution, or agency		Missing System	4	8.2		
currently use?		Total	49	100.0		
		Unchecked	44	89.8	97.8	97.8
		Checked	1	2.0	2.2	100.0
	National Safety Council Defensive Driving Program	Total	45	91.8	100.0	10010
	(DDC-4/6/8, etc.)	Missing System	4	8.2		
		Total	49	100.0		
		Unchecked	44	89.8	97.8	97.8
		Checked	1	2.0	2.2	100.0
	TeenSMART (Prentice Hall/ADEPTDriver)	Total	45	91.8	100.0	
	, , , , , , , , , , , , , , , , , , , ,	Missing System	4	8.2		
		Total	49	100.0		
		Unchecked	28	57.1	62.2	62.2
		Checked	17	34.7	37.8	100.0
	SDDOT Driver License Manual	Total	45	91.8	100.0	
		Missing System	4	8.2		
		Total	49	100.0		
		Unchecked	35	71.4	77.8	77.8
		Checked	10	20.4	22.2	100.0
	Don't Know	Total	45	91.8	100.0	
		Missing System	4	8.2		
		Total	49	100.0		
		Unchecked	35	71.4	77.8	77.8
		Checked	10	20.4	22.2	100.0
	Other (Please specify)	Total	45	91.8	100.0	
	, , , , , , , , , , , , , , , , , , , ,	Missing System	4	8.2		
í	• • • • • • • • • • • • • • • • • • •	Total	49	100.0	<del></del>	

116

			39	79.6	79.6	79.6
	AAA Responsible Driving Glencoe		1	2.0	2.0	81.6
	Driver's Edge		1	2.0	2.0	83.7
	Handouts by instructor		1	2.0	2.0	85.7
What published	Instructor is out of the building, I am unable to get the material	ne exact title of the	1	2.0	2.0	87.8
classroom textbook/curriculum/m	Materials from course work taken by the instructor v certified.	vhen becoming	1	2.0	2.0	89.8
aterials do teachers	National Safety Council Driver's Test film		1	2.0	2.0	91.8
within your district,	Newspapers, guest speakers		1	2.0	2.0	93.9
institution, or agency currently use: Other	State Driving Manuals		1	2.0	2.0	95.9
currently use. Other	We have an instructor from a different district. I can	not answer this	1	2.0	2.0	98.0
	question exactly.  We use DDN to bring in instruction. I was unable to		1	2.0	2.0	100.0
	that we have.	locate the books	ı	2.0	2.0	100.0
	Total		49	100.0	100.0	
	Total		17	100.0		Cumulative
	Response		Frequency	%	%	%
		Unchecked	13	26.5	29.5	29.5
		Checked	31	63.3	70.5	100.0
	Support/supplement videos	Total	44	89.8	100.0	
		Missing System	5	10.2		
		Total	49	100.0		
		Unchecked	24	49.0	54.5	54.5
	Up-to-date textbook/curriculum	Checked	20	40.8	45.5	100.0
		Total	44	89.8	100.0	
		Missing System	5	10.2		
		Total	49	100.0		
		Unchecked	35	71.4	79.5	79.5
		Checked	9	18.4	20.5	100.0
	Parent involvement materials	Total	44	89.8	100.0	
		Missing System	5	10.2		
		Total	49	100.0		
<b>1</b> 4/1		Unchecked	14	28.6	31.8	31.8
What type of instructor resources		Checked	30	61.2	68.2	100.0
would benefit you	Interactive classroom exercises	Total	44	89.8	100.0	
most:		Missing System	5	10.2		
		Total	49	100.0		
		Unchecked	37	75.5	84.1	84.1
		Checked	7	14.3	15.9	100.0
	Instructor e-newsletter	Total	44	89.8	100.0	
		Missing System	5	10.2		
		Total	49	100.0	75.0	75.0
		Unchecked	33	67.3	75.0	75.0
	to to the collection of the co	Checked	11	22.4	25.0	100.0
	Instructor online continuing education course	Total	44	89.8	100.0	
		Missing System	5	10.2		
		Total	49	100.0	(0.0	/0.0
		Unchecked	30	61.2	68.2	68.2
		Checked	14	28.6	31.8	100.0
	Instructor online resources library	Total	44	89.8	100.0	
		Missing System	5	10.2		
		Total	49	100.0		

			1			
		Unchecked	41	83.7	93.2	93.2
		Checked	3	6.1	6.8	100.0
	Other (Please specify)	Total	44	89.8	100.0	
What type of		Missing System	5	10.2		
instructor resources		Total	49	100.0		
would benefit you most:		Unchecked	46	93.9	93.9	93.9
IIIOSt.	All of the above would assist.	Checked	1	2.0	2.0	95.9
	Don't know	Total	1	2.0	2.0	98.0
	Highway patrol visit classroom.	Missing System	1	2.0	2.0	100.0
	Total	Total	49	100.0	100.0	
	Response		Frequency	%	Valid %	Cumulative %
	Response	21-25 hours	1	2.0	2.4	2.4
ŀ		26-30 hours	18	36.7	42.9	45.2
In your district or		31-35 hours	8	16.3	19.0	64.3
agency,		36-40 hours	6	12.2	14.3	78.6
approximately how many hours of		More than 40 hours	2	4.1	4.8	83.3
classroom instruction		Don't Know/Unsure	7	14.3	16.7	100.0
are students required		Total	42	85.7	100.0	100.0
to complete?		Missing System	7	14.3	100.0	
		Total	49	100.0		
		rotai	77	100.0	Valid	Cumulative
	Response		Frequency	%	%	%
		6-10 hours	28	57.1	65.1	65.1
l		11-15 hours	5	10.2	11.6	76.7
In your district or agency,		16-20 hours	2	4.1	4.7	81.4
approximately how		26-30 hours	1	2.0	2.3	83.7
many hours of behind-		More than 40 hours	1	2.0	2.3	86.0
the-wheel instruction		Don't Know/Unsure	6	12.2	14.0	100.0
are students required		Total	43	87.8	100.0	
to complete?		Missing System	6	12.2		
		Total	49	100.0		
					Valid	Cumulative
	Response		Frequency	%	%	%
In your district or		0-5 hours	33	67.3	76.7	76.7
agency, approximately how		11-15 hours	1	2.0	2.3	79.1
many hours of		Don't Know/Unsure	9	18.4	20.9	100.0
simulator instruction		Total	43	87.8	100.0	
are students required		Missing System	6	12.2		
to complete?		Total	49	100.0		
			_	0/	Valid	Cumulative
	Response	O. F. bayura	Frequency	%	%	% 2F./
In your district or		0-5 hours	11	22.4	25.6	25.6
agency,		6-10 hours	16	32.7	37.2	62.8
approximately how		11-15 hours	5	10.2	11.6	74.4
many hours of observation are		Don't Know/Unsure	11	22.4	25.6	100.0
students required to		Total	43	87.8	100.0	
complete?		Missing System	6	12.2		
'		Total	49	100.0	]	

	Doctores	Frequency	%	Valid %	Cumulative %
Do you regularly	Response Yes	10	20.4	23.8	23.8
collaborate with driver's education instructors or administrators from other locations to	No	32	65.3	76.2	100.0
	Total	42	85.7	100.0	
	Missing System	7	14.3		
coordinate materials and standards?	Total	49	100.0		
		_	0/	Valid	Cumulative
	Response 1.00	Frequency 30	% 61.2	% 71.4	% 71.4
How many instructors	2.00	6	12.2	14.3	85.7
How many instructors teach driver's	3-5 Don't Know/Unsure	2	8.2 4.1	9.5 4.8	95.2 100.0
education at your institution?	Total	42	85.7	100.0	100.0
iiistitutioii:	Missing System	7	14.3		
	Total	49	100.0	Valid	Cumulative
	Response	Frequency	%	%	%
If you are an administrator at a public school, would it	Yes	17	34.7	44.7	44.7
be feasible for driver's education instructors	No	21	42.9	55.3	100.0
to collaborate with other teachers at your school to incorporate	Total	38	77.6	100.0	
driver's education material into other	Missing System	11	22.4		
subject material (Such as physics, math, etc.)	Total	49	100.0	V 1: 1	0 1"
	Response	Frequency	%	Valid %	Cumulative %
	Raise the driving age.	23 1	46.9 2.0	46.9 2.0	46.9 49.0
	More communication between driver education programs and state officials (DOT). I would think more communication would help districts be more consistent with curriculum and tests they administer.				
	Access to simulators, grants to get simulators into the schools.  Curriculum standards/expectations for district programs.				
In your opinion what can be done to make the driver's education	State online programs/software to assist driver education programs.  Example - DOE has set up a program called achievement series for educators to help with reading and mathat the website there are assessments available for teachers to use and even create.				
program more effective in South Dakota?	Easier access to video materials. The ones at the state library are old, we need updated ones.				
	Put a committee together to investigate what other states are doing and what can possibly be done to improve DE in the state of SD.  Brainstorming committee.				
	Put on some type of optional trainings throughout the yeara conference or workshop for DE instructors to attend to pick up on new ideas in DE, state law, refreshers, good practices, etc.				
	a standard curriculum with specific standards being taught, with clear benchmark established to make sure that students have passed an expected minimum in order to even attempt to get a driver's license.	1	2.0	2.0	51.0

	Be consistent across the state and keep the program information updated for everyone	1	2.0	2.0	53.1
	Create a driver educators professional group. Have someone at the state level in charge of driver education. Hasn't been anyone that I am aware since Dennis Johnson left the state. Have a professional conference to allow teachers to collaborate and get professional development.	1	2.0	2.0	55.1
	I think more support in the area would be a start. If someone had to come out and observe different programs and provide suggestions on how to update and improve the program that would be helpful.	1	2.0	2.0	57.1
In your opinion what can be done to make	I think there should be standards that everyone must have. Time requirements for classroom instruction, behind the wheel driving practice, and observation should be increased. Students should not be able to get licenses until they are at least 16. I see many students in my district drive without a license. I have seen students as young as 6th grade driving in town. I have older students who make it known that they have not taken driver's education, and they do not have a license, but that they drive regularly. I worry about not only their safety, but that of other innocent people on the roads who could be hurt by their inexperience. Parents should be held accountable. I have even had parents admit to letting their children drive, unrestricted, when they don't have licenses. There needs to be a punishment for parents who allow this, and a very stiff penalty for kids who drive when they do not have a license. It is like we have an "old west" mentality, where chaos reigns, and people do whatever they want! No one seems to fear letting their children drive illegally! And not all parents feel that spending money on driver's education is a good investment, so many students never take driver's education.	1	2.0	2.0	59.2
the driver's education program more effective in South Dakota?	I think we do a good job of training the students we get for Drivers' Ed. As an administrator, I see very few insurance forms any more that give students a break on their premiums for successfully completing a drivers' ed course. Most that I see are for getting good grades which has little or nothing to do with their ability to drive. I realize that it is out of our hands to do anything about that, but completion of a certified drivers' program should count for reduced premiums. There is a shortage of Drivers' Ed. teachers. If we did not have the instructor we have (certified to teach DE but a non-certified teacher) we would not be able to offer the program to our students. While it could make instructors more effective to have periodic re-certification, time and expense could drive some of our existing teachers out of the business, thus creating a teacher shortage. It is difficult to become endorsed to teach the class because of the sites available to pick up the credits to do so. Having more sites located in a closer proximity may encourage more people to get the endorsement.	1	2.0	2.0	61.2
	I would like more information from the state on regulations and driving concerns. It took me many days to find the right person to ask several questions that I had last year. Once I was directed to the right person they were very helpful. Some helpful internet sites would be helpful.	1	2.0	2.0	63.3
	If the state provided a uniform curriculum programs might be more uniform. Law enforcement, high way patrol, etc., might be an excellent addition to the program. Raising the driving age or creating a more comprehensive program where an adult needs to be with the student for a certain number of hours.	1	2.0	2.0	65.3
	Increase the age of when a person should start to drive.	1	2.0	2.0	67.3
	Involve law enforcement as much as possible. It seems the issue isn't so much with how to drive but rather safety issues when driving. Texting, music, friends riding, cell phones and other distractions. Also proper winter driving techniques and driving in the country on gravel roads. Law enforcement and parent involvement would help younger people understand that they are not playing with a toy but with a 1 ton+machine that can kill people.	1	2.0	2.0	69.4

	Just keep working at improving the current system and keep it up to	1	2.0	2.0	71.4
	Make it a graduation requirement and pay for it so all students can have the opportunity as currently students have to pay and not all do it	1	2.0	2.0	73.5
	because it is in the summer.				
	Make it a requirement for graduation.	1	2.0	2.0	75.5
	More opportunities for simulated activities so students are not at risk when they make a mistake while learning to drive in various weather conditions.	1	2.0	2.0	77.6
	One thing as certified instructors reach retirement perhaps it should be easier to be certified. As of now you have to spend a fairly significant time in Aberdeen to get your certificationI would believe you could do more on-line.	1	2.0	2.0	79.6
	parents practice with their kids more	1	2.0	2.0	81.6
	Programs need to be unified throughout the state. More driving	1	2.0	2.0	83.7
	experience is needed by the student.		2.0	2.0	00.7
	Seems to be fine as it is	1	2.0	2.0	85.7
	standardization of programs	1	2.0	2.0	87.8
	State funding to support drivers education statewide.	1	2.0	2.0	89.8
	State sponsored exam to ensure uniformity throughout the state. There should be continued emphasis placed on driving on gravel roads. This is often times abused by people in general due to the lack of law enforcement on these roads and the greater dangers associated with their use, i.e. wildlife, poor road conditions, and heavy equipment use.	1	2.0	2.0	91.8
In your opinion what can be done to make the driver's education program more effective in South	Students cannot take driver's ed until they have reached the age of 15 and cannot get their driver's license until they reach the age of 16, have passed a driver's ed course, and pass the driving and written test by the state.	1	2.0	2.0	93.9
Dakota?	The driver's education program offered by schools in SD is adequate.  The simplest and most effective strategy to reduce car accidents involving young drivers is to raise the minimum age to at least 16.  Fourteen year olds do not have the intellectual maturity needed to react to many situations that they face on the road. Maturity (age 16) is the best defense against poor judgment. The Ag community will cry that they need kids to drive, but their argument carries no weight as they have 12 year olds hauling hay racks right now. Raise the age lower the accident rate.	1	2.0	2.0	95.9
	To address drinking and driving: I think it would be helpful if more law enforcement personnel would be available to share personal experiences of what they have seen as they work to keep our roads and highways safe. Parents who have had a child killed in a car accident and would be willing to talk with students may also have an impact. This may be difficult but a few years ago there were some very powerful public service messages on TV. Driver Simulation Stations High standards for passing exams. Require students to drive with a licensed driver for at least a year.	1	2.0	2.0	98.0
	With no state funding following the student into a driver education program, the programs have become "Pay as you go", and in many cases the parents cannot afford the training. As a result, driver education is only provided for those who can afford it. Until I see research that shows that students who take driver education are involved in equal numbers of accidents, I believe that we can assume that the issue is like everything else in SD, an unfunded problem.	1	2.0	2.0	100.0
	Total	49	100.0	100.0	

	Response	Frequency	%	Valid %	Cumulative %
	Strongly Agree	6	12.2	14.6	14.6
	Somewhat Agree	16	32.7	39.0	53.7
South Dakota	Neither Agree Nor Disagree	8	16.3	19.5	73.2
currently does a good	Somewhat Disagree	8	16.3	19.5	92.7
job of regulating	Strongly Disagree	3	6.1	7.3	100.0
driver's education	Total	41	83.7	100.0	
	Missing System	8	16.3		
	Total	49	100.0		
				Valid	Cumulative
	Response	Frequency	%	%	%
	Strongly Agree	6	12.2	14.6	14.6
South Dakota should	Somewhat Agree	15	30.6	36.6	51.2
require continuing	Neither Agree Nor Disagree	5	10.2	12.2	63.4
education and	Somewhat Disagree	9	18.4	22.0	85.4
periodic re-	Strongly Disagree	5	10.2	12.2	97.6
certification of instructors	Don't Know/Unsure	1	2.0	2.4	100.0
III3ti detoi 3	Total	41	83.7	100.0	
	Missing System	8	16.3		
	Total	49	100.0		0 1 11
	Response	Frequency	%	Valid %	Cumulative %
	Strongly Agree	7	14.3	17.1	76 17.1
	Somewhat Agree	16	32.7	39.0	56.1
Driver's education	Neither Agree Nor Disagree	4	8.2	9.8	65.9
could be effectively	Somewhat Disagree	5	10.2	12.2	78.0
taught by qualified	Strongly Disagree	7	14.3	17.1	95.1
instructors who do not	Don't Know/Unsure	2	4.1	4.9	100.0
possess a teacher's certificate	Total	41	83.7	100.0	100.0
Certificate	Missing System	8	16.3	100.0	
	Total	49	100.0		
	Total	17	100.0	Valid	Cumulative
	Response	Frequency	%	%	%
	Strongly Agree	16	32.7	39.0	39.0
South Dakota should	Somewhat Agree	22	44.9	53.7	92.7
require uniform	Neither Agree Nor Disagree	2	4.1	4.9	97.6
standards for all	Strongly Disagree	1	2.0	2.4	100.0
driver's education	Total	41	83.7	100.0	
programs	Missing System	8	16.3		
	Total	49	100.0		
				Valid	Cumulative
	Response	Frequency	%	%	%
South Dakota should	Strongly Agree	11	22.4	26.8	26.8
require standardized	Somewhat Agree	25	51.0	61.0	87.8
classroom curriculum	Neither Agree Nor Disagree	3	6.1	7.3	95.1
and testing for all	Somewhat Disagree	1	2.0	2.4	97.6
driver's education programs (or a	Strongly Disagree	1	2.0	2.4	100.0
curriculum and testing	Total	41	83.7	100.0	
that meets standards)	Missing System	8	16.3		
	Total	49	100.0		

	Response	Frequency	%	Valid %	Cumulative %
	Strongly Agree	9	18.4	22.0	22.0
South Dakota should	Somewhat Agree	24	49.0	58.5	80.5
require a standardized	Neither Agree Nor Disagree	6	12.2	14.6	95.1
in-car curriculum for	Somewhat Disagree	1	2.0	2.4	97.6
all driver's education programs (or a	Strongly Disagree	1	2.0	2.4	100.0
curriculum that meets	Total	41	83.7	100.0	
the standard)	Missing System	8	16.3		
·	Total	49	100.0		
	Response	Frequency	%	Valid %	Cumulative %
	Strongly Agree	15	30.6	36.6	36.6
All driver's education	Somewhat Agree	22	44.9	53.7	90.2
programs should be	Neither Agree Nor Disagree	3	6.1	7.3	97.6
required to administer	Strongly Disagree	1	2.0	2.4	100.0
the same state driver written exam	Total	41	83.7	100.0	
willen exam	Missing System	8	16.3		
	Total	49	100.0		
	Response	Frequency	%	Valid %	Cumulative %
	Strongly Agree	10	20.4	24.4	24.4
	Somewhat Agree	7	14.3	17.1	41.5
<u> </u>	Neither Agree Nor Disagree	18	36.7	43.9	85.4
South Dakota should increase the minimum	Somewhat Disagree	2	4.1	4.9	90.2
driving age	Strongly Disagree	4	8.2	9.8	100.0
driving age	Strongly Disagree Total	4 41	83.7		100.0
driving age   -	63 6		V.I	9.8	100.0
driving age -	Total	41	83.7	9.8	
driving age -	Total Missing System	41 8	83.7 16.3 100.0	9.8	100.0  Cumulative %
driving age	Total Missing System Total	41 8 49	83.7 16.3 100.0	9.8 100.0 <b>Valid</b>	Cumulative
driving age	Total Missing System Total Response	41 8 49 Frequency	83.7 16.3 100.0	9.8 100.0 Valid %	Cumulative %
driving age	Total Missing System Total Response Strongly Agree Somewhat Agree Neither Agree Nor Disagree	41 8 49 Frequency 4	83.7 16.3 100.0 % 8.2 18.4 36.7	9.8 100.0 Valid % 9.8 22.0 43.9	Cumulative % 9.8 31.7 75.6
	Total Missing System Total  Response Strongly Agree Somewhat Agree Neither Agree Nor Disagree Somewhat Disagree	41 8 49 Frequency 4 9	83.7 16.3 100.0 % 8.2 18.4	9.8 100.0 Valid % 9.8 22.0	Cumulative % 9.8 31.7 75.6 85.4
South Dakota should consider expanding the current Graduated	Total Missing System Total  Response  Strongly Agree Somewhat Agree Neither Agree Nor Disagree Somewhat Disagree Strongly Disagree Strongly Disagree	41 8 49 Frequency 4 9 18 4	83.7 16.3 100.0 % 8.2 18.4 36.7 8.2 8.2	9.8 100.0 Valid % 9.8 22.0 43.9 9.8 9.8	Cumulative % 9.8 31.7 75.6 85.4 95.1
South Dakota should consider expanding the current Graduated Driver Licensing	Total Missing System Total  Response  Strongly Agree Somewhat Agree Neither Agree Nor Disagree Somewhat Disagree Strongly Disagree Strongly Disagree On't Know/Unsure	41 8 49 Frequency 4 9 18 4 4 2	83.7 16.3 100.0 % 8.2 18.4 36.7 8.2 8.2 4.1	9.8 100.0 Valid % 9.8 22.0 43.9 9.8 9.8 4.9	Cumulative % 9.8 31.7 75.6 85.4
South Dakota should consider expanding the current Graduated	Total Missing System Total  Response  Strongly Agree Somewhat Agree Neither Agree Nor Disagree Somewhat Disagree Strongly Disagree Strongly Disagree Total	41 8 49 Frequency 4 9 18 4 4 2	83.7 16.3 100.0 % 8.2 18.4 36.7 8.2 8.2 4.1	9.8 100.0 Valid % 9.8 22.0 43.9 9.8 9.8	Cumulative % 9.8 31.7 75.6 85.4 95.1
South Dakota should consider expanding the current Graduated Driver Licensing	Total Missing System Total  Response  Strongly Agree Somewhat Agree Neither Agree Nor Disagree Somewhat Disagree Strongly Disagree Strongly Disagree On't Know/Unsure	41 8 49 Frequency 4 9 18 4 4 2	83.7 16.3 100.0 % 8.2 18.4 36.7 8.2 8.2 4.1	9.8 100.0 Valid % 9.8 22.0 43.9 9.8 9.8 4.9	Cumulative % 9.8 31.7 75.6 85.4 95.1

## **Appendix I: Young Driver Survey Results**

	Response	Frequency	Valid %
	Female	562	67.5
	Male		32.5
What is your: Sex			100.0
	Total	838	
	Response	Frequency	Valid %
	18	276	33.2
			45.6
			15.3
What is your: Age		30	3.6
What is your. Age			2.4
			100.0
		Female         562           Male         270           Total         832           Missing System         6           Total         838           Frequency           18         276           19         379           20         127	
	Total	562 270 832 6 838  Frequency 276 379 127 30 20 832 6 838  Frequency 276 379 127 30 20 832 6 838  Frequency 16 11 27 811 838  Frequency 546 281 827 11 838  Frequency	
	Response		Valid %
			33.2
Do you Currently Hold a Driver's License			45.6
			15.3
			3.6
			2.4
			100.0
	Total	838	
	Response	Frequency	Valid %
	Yes	16	59.3
Have you aver held a	No	11	40.7
Have you ever held a Driver's License	Total	27	100.0
DIIVCI 3 LICCII3C	Missing System	562 270 832 6 838  Frequency 276 379 127 30 20 832 6 838  Frequency 276 379 127 30 20 832 6 838  Frequency 16 11 27 811 838  Frequency 546 281 827 11 838	
	Total	838	
	Response	Frequency	Valid %
	Yes	546	66.0
Do you now or have	No	281	34
you ever held a: South Dakota Drivers	Total	827	100.0
License	Missing System	11	
	Total	838	
	Response	Frequency	Valid %
	Yes		10.5
Do you now or have	No	740	89.5
you ever held a: lowa	Total	827	100.0
Drivers License	Missing System	11	
	Total	838	

			Valid
	Response	Frequency	
Do you now or have	Yes	124	15.0
you ever held a:	No	703	85
Minnesota Drivers	Total	827	100.0
License	Missing System	11	
	Total	838	N 11 1
	Response	Frequency	Valid %
	Yes	39	4.7
Do you now or have	No	788	95.3
you ever held a:	Total	827	100.0
Nebraska Drivers	Missing System	11	100.0
License	Total	838	
	Total	030	Valid
	Response	Frequency	
	Yes	53	6.4
Do you now or have	No	774	93.6
you ever held a: Other	Total	827	100.0
(Please Specify)	Missing System	11	
	Total	838	
			Valid
	Response	Frequency	%
		785	93.7
	Alaska	2	.2
	California	1	.1
	Colorado	2	.2
	Connecticut	1	.1
	Florida	1	.1
	Germany	2	.2
	Hawaii	1	.1
	Illinois	2	.2
	Illinois	1	.1
	Kansas	1	.1
	Kansas	1	.1
	Maryland	1	.1
Do you now or have	Massachusetts	1	.1
you ever held a: Other	Michigan	4	.5
(Please specify which	New York	1	.1
state)	North Dakota	9	1.1
	Ohio	1	.1
	Origin Country	1	.1
	Pennsylvania	1	.1
	Puerto Rico	1	.1
	Texas	5	.6
	Utah	1	.1
	WI	1	.1
	Wisconsin	6	.7
	Wisconsin Wyoming	1	.1
	Wisconsin, Illinois	1	.1
	Wyoming	1	.1
	Wyoming	2	.2
	Total	838	100.0

	Res	ponse	Frequency	Valid %
		0	1	.1
		2	.2	
		12	1.5	
		2 years	80	9.7
		3 years	193	23.4
		4 years	250	30.3
		5 years	187	22.7
How long have you held a driver's		6 years	73	8.8
license?		7 years	18	2.2
11001130		8 years	6	.7
		13 years	1	.1
		15 years	1	.1
		16 years	1	.1
		Total	825	100.0
		Missing System	13	
		Total	838	
	Res	ponse	Frequency	
		Yes	93	11.3
Have you ever had your license		732	88.7	
suspended or		825	100.0	
revoked?	Missing System			
		Total	838	
	Res	ponse	Frequency	Valid %
What type of		Rural and Small Town on < 2,000 and > 2,000 but < 50,000)	492	59.5
environment did you primarily drive in,	(μομαιατία	335	40.5	
when learning to drive (please select one option unless		827	100.0	
there was perfect time sharing between	Missing System			
the two environments)?		Total	838	
	Res	ponse	Frequency	Valid %
What type of		Yes	388	46.9
What type of environment did you		No	439	53.1
primarily drive in,	Small Town	Total	827	100.0
when learning to		System	11	
drive (please select		Total	838	
one option unless		Yes	614	74.2
there was perfect		No	213	25.8
time sharing between the two	Urban	Total	827	100.0
environments):		System	11	
· · · · · · · · · · · · · · · · · · ·		Total	838	

	Doo	nanca	Fraguaray	Valid %
	Res	ponse Yes	Frequency 388	46.9
What type of		No	439	53.1
environment did you	Small Town	Total	827	100.0
primarily drive in, when learning to	Siliali Town	System	11	100.0
drive (please select		Total	838	
one option unless		Yes	614	74.2
there was perfect		No	213	25.8
time sharing between	Urban	Total	827	100.0
the two		Missing System	11	
environments):		Total	838	
				Valid
	Res	ponse	Frequency	%
<u> </u>		Yes	675	81.6
Did you complete a		No	152	18.4
driver's education		Total	827	100.0
course?		Missing System	11	
		Total	838	
	Doc	ponse	Frequency	Valid %
	Res	School program	428	73.2
-		Community Program	118	20.2
In what setting did you		Private Organization	33	5.6
complete driver's		Other	6	1.0
education?		Total	585	100.0
•		Missing System	253	100.0
-		wissing System	200	
		Total	838	
		Total	838	Valid
	Res	Total ponse	838 Frequency	
	Res	ponse 12	Frequency 1	.2
	Res	ponse 12 13	Frequency 1 46	.2 7.8
	Res	ponse 12 13 14	1 46 265	.2 7.8 45.2
	Res	ponse 12 13 14 15	Frequency 1 46 265 195	.2 7.8 45.2 33.3
At what age did you	Res	ponse 12 13 14 15 16	Frequency 1 46 265 195 69	.2 7.8 45.2 33.3 11.8
complete a driver's	Res	ponse 12 13 14 15 16 17	Frequency 1 46 265 195 69 7	7.8 45.2 33.3 11.8 1.2
	Res	ponse 12 13 14 15 16	Frequency 1 46 265 195 69 7 2	.2 7.8 45.2 33.3 11.8
complete a driver's	Res	ponse  12  13  14  15  16  17  18	Frequency  1 46 265 195 69 7 2 1	.2 7.8 45.2 33.3 11.8 1.2 .3
complete a driver's	Res	ponse  12 13 14 15 16 17 18 19 Total	Frequency  1 46 265 195 69 7 2 1 586	% .2 7.8 45.2 33.3 11.8 1.2
complete a driver's	Res	12 13 14 15 16 17 18 19 Total Missing System	Frequency  1 46 265 195 69 7 2 1 586	.2 7.8 45.2 33.3 11.8 1.2 .3
complete a driver's	Res	ponse  12 13 14 15 16 17 18 19 Total	Frequency  1 46 265 195 69 7 2 1 586	7.8 45.2 33.3 11.8 1.2 .3 .2
complete a driver's		ponse  12 13 14 15 16 17 18 19 Total Missing System Total	Frequency  1 46 265 195 69 7 2 1 586 252 838	% 2 7.8 45.2 33.3 11.8 1.2 .3 .2 100.0
complete a driver's		ponse  12 13 14 15 16 17 18 19 Total Missing System Total	Frequency  1  46  265  195  69  7  2  1  586  252  838  Frequency	7.8 45.2 33.3 11.8 1.2 .3 .2 100.0
complete a driver's education program?		ponse  12 13 14 15 16 17 18 19 Total Missing System Total	Frequency  1 46 265 195 69 7 2 1 586 252 838  Frequency 451	% .2 .7.8 .45.2 .33.3 .11.8 .2 .3 .2 .100.0  Valid % .76.8
complete a driver's education program?  Did you know how to		ponse  12 13 14 15 16 17 18 19 Total Missing System Total  ponse  Yes No	Frequency  1 46 265 195 69 7 2 1 586 252 838  Frequency 451 136	% .2 .7.8 .45.2 .33.3 .11.8 .2 .100.0  Valid % .76.8 .23.2
complete a driver's education program?		ponse	Frequency  1 46 265 195 69 7 2 1 586 252 838  Frequency 451 136 587	% .2 .7.8 .45.2 .33.3 .11.8 .2 .3 .2 .100.0  Valid % .76.8
complete a driver's education program?  Did you know how to drive before taking		12	Frequency  1 46 265 195 69 7 2 1 586 252 838  Frequency 451 136 587 251	% .2 .7.8 .45.2 .33.3 .11.8 .2 .100.0  Valid % .76.8 .23.2
complete a driver's education program?  Did you know how to drive before taking	Res	12	Frequency  1 46 265 195 69 7 2 1 586 252 838  Frequency 451 136 587 251 838	% .2 7.8 45.2 33.3 11.8 1.2 .3 .2 100.0  Valid % 76.8 23.2 100.0
complete a driver's education program?  Did you know how to drive before taking	Res	12	Frequency  1 46 265 195 69 7 2 1 586 252 838  Frequency 451 136 587 251 838  Frequency	% 2 7.8 45.2 33.3 11.8 1.2 .3 .2 100.0  Valid % 76.8 23.2 100.0
complete a driver's education program?  Did you know how to drive before taking driver education?	Res	ponse	Frequency  1 46 265 195 69 7 2 1 586 252 838  Frequency 451 136 587 251 838  Frequency 82	7.8 45.2 33.3 11.8 1.2 .3 .2 100.0 Valid % 76.8 23.2 100.0
complete a driver's education program?  Did you know how to drive before taking driver education?  Did you hold a driver	Res	12	Frequency  1 46 265 195 69 7 2 1 586 252 838  Frequency 451 136 587 251 838  Frequency 82 502	% .2 7.8 45.2 33.3 11.8 1.2 .3 .2 100.0  Valid % 76.8 23.2 100.0  Valid % 14.0 86.0
complete a driver's education program?  Did you know how to drive before taking driver education?  Did you hold a driver license before taking	Res	12	Frequency  1 46 265 195 69 7 2 1 586 252 838  Frequency 451 136 587 251 838  Frequency 82 502 584	7.8 45.2 33.3 11.8 1.2 .3 .2 100.0 Valid % 76.8 23.2 100.0
complete a driver's education program?  Did you know how to drive before taking driver education?  Did you hold a driver	Res	12	Frequency  1 46 265 195 69 7 2 1 586 252 838  Frequency 451 136 587 251 838  Frequency 82 502	7.8 45.2 33.3 11.8 1.2 .3 .2 100.0 Valid % 76.8 23.2 100.0 Valid % 14.0 86.0

	Rosi	ponse		Frequency	Valid %
	Res	DOTISC	Not Seriously At All	10	1.7
			Not Seriously	41	7.0
			Not Sure	60	10.2
Did you take driver			Seriously	333	56.8
education seriously?			Very Seriously	142	24.2
,			Total	586	100.0
			Missing System	252	
			Total	838	
	1				Valid
	Res	oonse	N 10 1 1 A1 A1	Frequency	
			Not Seriously At All	2	.3
			Not Seriously	15	2.6
Did your instructor			Not Sure	43	7.4
take driver education			Seriously	241	41.3
seriously?			Very Seriously	282	48.4
<b>.</b> .			Total	583	100.0
			Missing System	255	
			Total	838	
					Valid
	Res	oonse		Frequency	
			0	533	93.0
			5	6	1.0
			6	1	.2
			10	6	1.0
			15	3	.5
During driver's			20	5	.9
education, what			22	1	.2
percentage of the	In the classroom		25	8	1.4
time was spent on	(Online)		30	3	.5
each of the following:			40	2	.3
In the classroom			44	1	.2
			50	3	.5
			90	1	.2
			Total	573	100.0
			Missing System	265	
			Total	838	
	Resi	ponse		Frequency	Valid %
			0	533	93.0
			5	6	1.0
			6	1	.2
			10	6	1.0
			15	3	.5
			20	5	.9
During driver's			22	1	.2
education, what percentage of the	In the classroom	<b></b>	25	8	1.4
time was spent on	(Online)	<b></b>	30	3	.5
each of the following:	(Online)	<del> </del>	40	2	.3
In the classroom			44	1	.2
			50	3	.5
			90	1	.2
		-		573	
		<u> </u>	Total Missing System		100.0
			Missing System	265	
			Total	838	

		0	8	1.4
		5	1	.2
		10	1	.2
		12	1	.2
		15	1	.2
		20	3	.5
		25	13	2.3
		30	7	1.2
		33	1	.2
		35	1	.2
		36	1	.2
		40	19	3.3
		44	1	.2
		45	4	.7
	Learning in the classroom (Instructor)	50	197	34.2
During driver's		55	3	.5
education, what		58	11	.2
percentage of the		60	65	11.3
time was spent on each of the following:		65	12	2.1
cach of the following.		66	2	.3
		67	5	.9
		70	52	9.0
		75	84	14.6
		80	47	8.2
		82 85	9	.2 1.6
		88	1	.2
		90	27	4.7
		90	1	.2
		95	3	.5
		100	4	.7
		Total	576	100.0
		Total	573	100.0
		Missing System	265	100.0
		Total	838	+
		TUlai	030	

		1		1.0
		0	7	1.2
		2	1	.2
		5	3	.5
		6	1	.2
		8	2	.3
		10	31	5.4
		15	3 16	.5 2.8
		18	10	.2
		20	52	9.0
		25	92	16.0
		30	61	10.6
		33	6	1.0
During driver's		34	2	.3
education, what percentage of the	Learning by driving on the road	35	11	1.9
time was spent on	Learning by univing on the road	40	65	11.3
each of the following:		45	8	1.4
3		50	186	32.3
		55	2	.3
		60	13	2.3
		70	3	.5
		75	3	.5
		80	1	.2
		85	1	.2
		90	1	.2
		100	4	.7
		Total	576	100.0
		Missing System	262	
		Total	838	
		0	518	90.9
		5	6	1.1
		8	3	.5
		10	13	2.3
		15	1	.2
During driver's		20	8	1.4
education, what		25	13	2.3
percentage of the	Driving Simulator	30	4	.7
time was spent on	Ĭ	33	1	.2
each of the following:		35	1	.2
		40	1	.2
		50	1	.2
		Total	570	100.0
		Missing System	268	
		Total	838	

		Response	Frequency	Valid %
		I am sure this topic was NOT covered in my driver education course	5	.9
		I don't think this topic was covered in my driver education course	2	.3
		I'm not sure if this topic was or was not covered in my driver education course	19	3.3
	Alcohol	I think this topic was covered in my driver education course	97	16.7
		I am sure this topic was covered in my driver education course	459	78.9
		Total	582	100.0
		Missing System	256	
		Total	838	
The following topics and their affect on driving may or may not have been		I am sure this topic was NOT covered in my driver education course	9	1.6
		I don't think this topic was covered in my driver education course	23	4.0
		I'm not sure if this topic was or was not covered in my driver education course	74	12.8
	Drugs	I think this topic was covered in my driver education course	160	27.6
		I am sure this topic was covered in my driver education course	313	54.1
		Total	579	100.0
covered in your driver education		Missing System	259	
course. Select your		Total	838	
response based upon the degree to		I am sure this topic was NOT covered in my driver education course	5	.9
which you remember the topic being		I don't think this topic was covered in my driver education course	17	3.0
covered in your specific course:		I'm not sure if this topic was or was not covered in my driver education course	60	10.5
	Sleep Deprivation	I think this topic was covered in my driver education course	159	27.7
		I am sure this topic was covered in my driver education course	332	57.9
		Total	573	100.0
		Missing System	265	
		Total	838	
		I am sure this topic was NOT covered in my driver education course	16	2.8
		I don't think this topic was covered in my driver education course	49	8.5
	Hazards of Cell Phone	I'm not sure if this topic was or was not covered in my driver education course	90	15.6
	Use	I think this topic was covered in my driver education course	151	26.1
		I am sure this topic was covered in my driver education course	272	47.1
		Total	578	100.0
		Missing System	260	
		Total	838	

				T 1
		I am sure this topic was NOT covered in my driver education course	4	.7
		I don't think this topic was covered in my driver education course	8	1.4
	Passenger Influence	I'm not sure if this topic was or was not covered in my driver education course	22	3.8
	(peer pressure, distractions, etc.)	I think this topic was covered in my driver education course	133	23.1
	u.o u.oo, o.o.,	I am sure this topic was covered in my driver education course	410	71.1
		Total	577	100.0
		Missing System	261	
		Total	838	
		I am sure this topic was NOT covered in my driver education course	7	1.2
		I don't think this topic was covered in my driver education course	16	2.8
		I'm not sure if this topic was or was not covered in my driver education course	79	13.7
The following topics	Protecting Vehicle Occupants	I think this topic was covered in my driver education course	175	30.3
and their affect on driving may or may not have been covered in your		I am sure this topic was covered in my driver education course	300	52.0
		Total	577	100.0
		Missing System	261	
driver education		Total	838	
course. Select your response based upon the degree to	Good Habits for Reduced Risk	I am sure this topic was NOT covered in my driver education course	1	.2
which you remember the topic being		I don't think this topic was covered in my driver education course	4	.7
covered in your specific course:		I'm not sure if this topic was or was not covered in my driver education course	40	7.0
ľ		I think this topic was covered in my driver education course	126	22.0
		I am sure this topic was covered in my driver education course	403	70.2
		Total	574	100.0
		Missing System	264	
		Total	838	
		I am sure this topic was NOT covered in my driver education course	3	.5
		I don't think this topic was covered in my driver education course	7	1.2
	Holon Violon for Value	I'm not sure if this topic was or was not covered in my driver education course	52	9.0
	Using Vision for Vehicle Control	I think this topic was covered in my driver education course	109	19.0
		I am sure this topic was covered in my driver education course	404	70.3
		Total	575	100.0
		Missing System	263	
		Total	838	

		I am sure this topic was NOT covered in my driver education course	1	.2
		I don't think this topic was covered in my driver education course	3	.5
		I'm not sure if this topic was or was not covered in my driver education course	16	2.8
	Cooperating with Other Roadway Users	I think this topic was covered in my driver education course	122	21.1
		I am sure this topic was covered in my driver education course	435	75.4
		Total	577	100.0
		Missing System	261	
		Total	838	
		I am sure this topic was NOT covered in my driver education course	3	.5
		I don't think this topic was covered in my driver education course	8	1.4
		I'm not sure if this topic was or was not covered in my driver education course	41	7.1
The following topics	Defensive Driving	I think this topic was covered in my driver education course	97	16.8
and their affect on driving may or may		I am sure this topic was covered in my driver education course	428	74.2
not have been		Total	577	100.0
covered in your		Missing System	261	
driver education		Total	838	
course. Select your response based upon the degree to	Driving Under Abnormal Road Conditions	I am sure this topic was NOT covered in my driver education course	2	.3
which you remember the topic being		I don't think this topic was covered in my driver education course	5	.9
covered in your specific course:		I'm not sure if this topic was or was not covered in my driver education course	20	3.4
		I think this topic was covered in my driver education course	106	18.2
		I am sure this topic was covered in my driver education course	448	77.1
		Total	581	100.0
		Missing System	257	
		Total	838	
		I am sure this topic was NOT covered in my driver education course	8	1.4
		I don't think this topic was covered in my driver education course	30	5.2
	Lifelana Lasarias a	I'm not sure if this topic was or was not covered in my driver education course	137	23.7
	Lifelong Learning of Driving Tasks	I think this topic was covered in my driver education course	166	28.7
		I am sure this topic was covered in my driver education course	238	41.1
		Total	579	100.0
		Missing System	259	
		Total	838	

		I am sure this topic was NOT covered in my driver education course	43	7.4
		I don't think this topic was covered in my driver education course	82	14.1
		I'm not sure if this topic was or was not covered in my driver education course	177	30.5
	Effects of Gravity and Energy of Motion	I think this topic was covered in my driver education course	129	22.2
		I am sure this topic was covered in my driver education course	149	25.7
		Total	580	100.0
		Missing System	258	
		Total	838	
		I am sure this topic was NOT covered in my driver education course	15	2.6
		I don't think this topic was covered in my driver education course	35	6.0
	Maintaining Vehicle	I'm not sure if this topic was or was not covered in my driver education course	80	13.8
The following topics and their affect on driving may or may	Balance and Traction Control	I think this topic was covered in my driver education course	169	29.1
		I am sure this topic was covered in my driver education course	281	48.4
not have been		Total	580	100.0
covered in your driver education		Missing System	258	
course. Select your		Total	838	
response based upon the degree to		I am sure this topic was NOT covered in my driver education course	8	1.4
which you remember the topic being		I don't think this topic was covered in my driver education course	36	6.2
covered in your specific course:		I'm not sure if this topic was or was not covered in my driver education course	63	10.9
	Negotiating Hills and Curves	I think this topic was covered in my driver education course	149	25.8
		I am sure this topic was covered in my driver education course	322	55.7
		Total	578	100.0
		Missing System	260	
		Total	838	
		I am sure this topic was NOT covered in my driver education course	13	2.2
		I don't think this topic was covered in my driver education course	33	5.7
	Driving in Urban	I'm not sure if this topic was or was not covered in my driver education course	78	13.5
	Driving in Urban Environments	I think this topic was covered in my driver education course	146	25.3
		I am sure this topic was covered in my driver education course	308	53.3
		Total	578	100.0
		Missing System	260	
		Total	838	

The fellowing tout	ha fallandan kanta		I am sure this topic was NOT				.9
The following topi and their affect on	ı		I don't think this topic was		n my 26	)	4.5
driving may or ma not have been	У			lucation co			
covered in your dr			I'm not sure if this topic of covered in my driver ed	was or was lucation co	not 51 urse		8.8
education course. Select your respor	Driving in R nse Environme		I think this topic was cover	ed in my d lucation co		9	22.3
based upon the			I am sure this topic was			7	63.5
degree to which y remember the top				lucation co		,,	00.0
being covered in y				-	Total 57	18	100.0
specific course:				Missing Sys			
					Total 83		
		Do	on a no o	Fraguana	., 0/		Cumulative
		Re	sponse No Impact	Frequence 90	y % 10.7	<b>d</b> % 13.1	% 13.1
			Minor Impact	56	6.7	8.1	21.2
			Somewhat of an Impact	94	11.2	13.6	34.8
			Moderate Impact	191	22.8	27.7	62.6
	In-vehicle driver		Major Impact	258	30.8	37.4	100.0
	education			230	30.0	100.	100.0
	-		Total	689	82.2	0	
			Missing System	149	17.8		
			Total	838	100.0		
			No Impact	139	16.6	20.2	20.2
			Minor Impact	149	17.8	21.6	41.8
			Somewhat of an Impact	170	20.3	24.7	66.5
			Moderate Impact	177	21.1	25.7	92.2
	Classroom driver education		Major Impact	54	6.4	7.8	100.0
	education		Total	689	82.2	100. 0	
			Missing System	149	17.8	U	
Improved Driving			Total	838	100.0		
Skills			No Impact	13	1.6	1.9	1.9
Okino			Minor Impact	38	4.5	5.4	7.3
			Somewhat of an Impact	101	12.1	14.4	21.7
			Moderate Impact	237	28.3	33.8	55.5
	Parental instruction		Major Impact		37.2	44.5	100.0
			·			100.	
			Total	701	83.7	0	
			Missing System	137	16.3		
			Total	838	100.0		
			No Impact	7	.8	1.0	1.0
			Minor Impact	10	1.2	1.4	2.4
			Somewhat of an Impact	38	4.5	5.4	7.9
	Personal		Moderate Impact	99	11.8	14.2	22.0
	experience		Major Impact	545	65.0	78.0	100.0
	опрологос		Total			100.	
				699	83.4	0	
			Missing System	139	16.6		
			Total	838	100.0		

					Valid	Cumulative
		Response	Frequency	%	%	%
		No Impact	93	11.1	13.6	13.6
		Minor Impact	84	10.0	12.3	25.8
		Somewhat of an Impact	154	18.4	22.5	48.3
	In-vehicle driver	Moderate Impact	210	25.1	30.7	79.0
	education	Major Impact	144	17.2	21.0	100.0
		Total	685	81.7	100.0	
		Missing System	153	18.3		
		Total	838	100.0		
		No Impact	105	12.5	15.4	15.4
		Minor Impact	60	7.2	8.8	24.1
		Somewhat of an Impact	96	11.5	14.0	38.2
	Classroom driver	Moderate Impact	182	21.7	26.6	64.8
	education	Major Impact	241	28.8	35.2	100.0
		Total	684	81.6	100.0	
Improved knowledge		Missing System	154	18.4		
of the rules,		Total	838	100.0		
regulations and laws		No Impact	20	2.4	2.9	2.9
pertaining to driving		Minor Impact	61	7.3	8.8	11.6
		Somewhat of an Impact	150	17.9	21.5	33.1
	Parental instruction	Moderate Impact	264	31.5	37.9	71.0
	Falental instruction	Major Impact	202	24.1	29.0	100.0
		Total	697	83.2	100.0	
		Missing System	141	16.8		
		Total	838	100.0		
		No Impact	17	2.0	2.4	2.4
		Minor Impact	66	7.9	9.5	12.0
		Somewhat of an Impact	129	15.4	18.6	30.5
	Personal experience	Moderate Impact	218	26.0	31.4	62.0
	r ersonar expenence	Major Impact	264	31.5	38.0	100.0
		Total	694	82.8	100.0	
		Missing System	144	17.2		
		Total	838	100.0		

					Valid	Cumulative
		Response	Frequency	%	%	%
		No Impact	116	13.8	17.1	17.1
		Minor Impact	95	11.3	14.0	31.1
		Somewhat of an Impact	168	20.0	24.7	55.8
	In-vehicle driver	Moderate Impact	171	20.4	25.2	81.0
	education	Wajor Impact 127	15.4	19.0	100.0	
		Total	679	81.0	100.0	
		Missing System	159	19.0		
		Total	838	100.0		
		No Impact	125	14.9	18.4	18.4
		Minor Impact	89	10.6	13.1	31.5
		Somewhat of an Impact	147	17.5	21.6	53.1
	Classroom driver	Moderate Impact	177	21.1	26.0	79.1
	education	Major Impact	142	16.9	20.9	100.0
		Total	680	81.1	100.0	
Improved awareness		Missing System	158	18.9		
of risk factors that		Total	3 3	100.0		
contribute to unsafe driving practices		No Impact	12	1.4	1.7	1.7
		Minor Impact	58	6.9	8.4	10.1
		Somewhat of an Impact	838 100.0 12 1.4	16.7	20.2	30.3
	Parental instruction	Moderate Impact	232	27.7	33.4	63.7
	Parentai instruction	Major Impact	252	30.1	36.3	100.0
		Total		82.8	100.0	
		Missing System	144	17.2		
		Total	838	100.0		
		No Impact	122	14.6	18.0	18.0
		Minor Impact	138	16.5	20.4	38.3
		Somewhat of an Impact	143	17.1	21.1	59.4
	Personal experience	Moderate Impact	145	17.3	21.4	80.8
	i ci soriai experience	Major Impact	130	15.5	19.2	100.0
		Total	678	80.9	100.0	
		Missing System	160	19.1		
		Total	838	100.0		

		Response	Frequency	%	Valid %	Cumulative %
		No Impact	122	14.6	18.0	18.0
		Minor Impact	138	16.5	20.4	38.3
		Somewhat of an Impact	143	17.1	21.1	59.4
	In-vehicle driver	Moderate Impact	145	17.3	21.4	80.8
	education	Major Impact	130	15.5	19.2	100.0
		Total	678	80.9	100.0	
		Missing System	160	19.1		
		Total	838	100.0		
		No Impact	188	22.4	27.7	27.7
		Minor Impact	152	18.1	22.4	50.1
		Somewhat of an Impact	157	18.7	23.1	73.2
	Classroom driver	Moderate Impact	128	15.3	18.9	92.0
	education	Major Impact	54	6.4	8.0	100.0
		Total	679	81.0	100.0	
Improved ability to		Missing System	159	19.0		
anticipate and react to		Total	838	100.0		
abnormal driving		No Impact	16	1.9	2.3	2.3
conditions		Minor Impact	65	7.8	9.4	11.7
		Somewhat of an Impact	146	17.4	21.1	32.8
	Parental instruction	Moderate Impact	146     17.4       233     27.8       232     27.7       692     82.6	27.8	33.7	66.5
	r arental instruction	Major Impact		27.7	33.5	100.0
		Total	692	82.6	100.0	
		Missing System	146 17.4	17.4		
		Total	838	100.0		
		No Impact	4	.5	.6	.6
		Minor Impact			2.3	2.9
		Somewhat of an Impact	n 146 17.4 al 838 100.0 tt 4 .5 tt 16 1.9 tt 44 5.3 tt 118 14.1		6.4	9.3
	Personal experience	Moderate Impact			17.1	26.3
	1 organial experience	Major Impact	509	60.7	73.7	100.0
		Total	691	82.5	100.0	
		Missing System	147	17.5		
		Total	838	100.0		
		Response	Frequency	Valid %		
		No effect on MY ability to drive safely	92	13.2		
		Minimal effect on MY ability to drive safely	298	42.6		
		Some effect on MY ability to drive safely	200	28.6		
	Placing a phone call	Moderate effect on MY ability to drive safely	82	11.7		
	with a cell phone while driving	Major effect on MY ability to drive safely	27	3.9		
	anving	Total	699	100.0		
Please indicate your		Missing System	139			
ability to engage in		Total	838			
the behavior noted AND maintain safe		No effect on MY ability to drive safely	142	20.3		
driving practices		Minimal effect on MY ability to drive safely	293	41.9		
	Dogobular "	Some effect on MY ability to drive safely	168	24.0		
	Receiving a phone call with a cell phone while	Moderate effect on MY ability to drive safely	77	11.0		
	driving	Major effect on MY ability to drive safely	20	2.9		
	g	Total	700	100.0		
		Missing System	138			
		Total	838			

		No effect on MY ability to drive safely	157	22.5
		Minimal effect on MY ability to drive safely	308	44.1
		Some effect on MY ability to drive safely	152	21.8
	Talking on a cell phone	Moderate effect on MY ability to drive safely	62	8.9
	while driving	Major effect on MY ability to drive safely	19	2.7
		Total	698	100.0
		Missing System	140	
		Total	838	1
		No effect on MY ability to drive safely	27	3.9
		Minimal effect on MY ability to drive safely	123	17.7
		Some effect on MY ability to drive safely	205	29.5
	Reading a Text	Moderate effect on MY ability to drive safely	205	29.5
	Message while driving	Major effect on MY ability to drive safely	135	19.4
		Total	695	100.0
		Missing System	143	
		Total	838	
		No effect on MY ability to drive safely	28	4.0
		Minimal effect on MY ability to drive safely	80	11.5
		Some effect on MY ability to drive safely	156	22.4
	Sending a Text	Moderate effect on MY ability to drive safely	211	30.3
	Message while driving	Major effect on MY ability to drive safely	221	31.8
		Total	696	100.0
Please indicate your		Missing System	142	
ability to engage in the behavior noted		Total	838	
AND maintain safe	Searching for a CD in your CD case while driving	No effect on MY ability to drive safely	68	9.7
driving practices		Minimal effect on MY ability to drive safely	122	17.4
31		Some effect on MY ability to drive safely	266	38.0
		Moderate effect on MY ability to drive safely	168	24.0
		Major effect on MY ability to drive safely	76	10.9
		Total	700	100.0
		Missing System	138	
		Total	838	
		No effect on MY ability to drive safely	109	15.6
		Minimal effect on MY ability to drive safely	252	36.0
		Some effect on MY ability to drive safely	207	29.6
	Eating while Driving	Moderate effect on MY ability to drive safely	110	15.7
	Lating Willo Diving	Major effect on MY ability to drive safely	22	3.1
		Total	700	100.0
		Missing System	138	
		Total	838	
		No effect on MY ability to drive safely	61	8.7
		Minimal effect on MY ability to drive safely	188	26.8
		Some effect on MY ability to drive safely	191	27.2
	Driving in Bad Weather	Moderate effect on MY ability to drive safely	155	22.1
		Major effect on MY ability to drive safely	106	15.1
		Total	701	100.0
	]	Missing System	137	
<u> </u>		Total	838	

Placing a phone call with a cell phone while driving			Response	Frequency	Valid %
Placing a phone call with a cell phone while driving			No effect on MY ability to drive safely	40	5.7
Placing a phone call with a cell phone while driving			, ,		19.8
With a cell phone while driving			3 3		
A comparison of the property					
Receiving a phone call with a cell phone while driving   No effect on MY ability to drive safely   100.0			3		
Receiving a phone call with a cell phone while driving					100.0
No effect on MY ability to drive safely   Minimal effect on MY ability to drive safely   170   24.4			9 ,		
Receiving a phone call with a cell phone while driving   Minimal effect on MY ability to drive safety   253   36.4					
Receiving a phone call with a cell phone while driving   Some effect on MY ability to drive safety   161   23.1			·		
Receiving a phone call with a cell phone while driving			, ,		
With a cell phone while driving		Receiving a phone call	, ,		
A major effect on MY ability to drive safety   08   9.8			, ,		
Please indicate the degree to which you feel the following behaviors have an adverse impact on OTHER DRIVERS ability to drive safely   Reading a Text Message while driving			, , , , , , , , , , , , , , , , , , , ,		
Total   838					100.0
No effect on MY ability to drive safety			9 3		
Talking on a cell phone while driving					7.0
Talking on a cell phone while driving			, , ,		
Talking on a cell phone while driving			1 1		
Major effect on MY ability to drive safety   76   10.9			2 2		
Please indicate the degree to which you feel the following behaviors have an adverse impact on OTHER DRIVERS ability to drive safely Beading a Text Message while driving   No effect on MY ability to drive safely   13   1.9			2 2		
Missing System   141   Total   838   Minimal effect on MY ability to drive safely   13   1.9	Diagoniadianto the		, , ,		
No effect on MY ability to drive safety   13   1.9					100.0
behaviors have an adverse impact on OTHER DRIVERS ability to drive safely  Reading a Text Message while driving  No effect on MY ability to drive safely do			9 3	n 141	
Minimal effect on MY ability to drive safely   Additional content of the safely   Ad					1.0
Some effect on MY ability to drive safely   151   21.7			3		
Reading a Text Message while driving  Moderate effect on MY ability to drive safely 263 37.8  Major effect on MY ability to drive safely 263 37.8  Total 696 100.0  Missing System 142  Total 838  No effect on MY ability to drive safely 12 1.7  Minimal effect on MY ability to drive safely 40 5.8  Some effect on MY ability to drive safely 115 16.5  Moderate effect on MY ability to drive safely 196 28.2  Major effect on MY ability to drive safely 332 47.8  Missing System 143  Total 695 100.0  Missing System 143  Total 838  No effect on MY ability to drive safely 20 2.9  Minimal effect on MY ability to drive safely 78 11.2  Some effect on MY ability to drive safely 217 31.1  Moderate effect on MY ability to drive safely 253 36.2  Major effect on MY ability to drive safely 130 18.6  Major effect on MY ability to drive safely 130 18.6  Major effect on MY ability to drive safely 130 18.6  Major effect on MY ability to drive safely 130 18.6  Major effect on MY ability to drive safely 130 18.6  Major effect on MY ability to drive safely 140			7		
Message while driving  Major effect on MY ability to drive safely  Total  Missing System  Total  No effect on MY ability to drive safely  Minimal effect on MY ability to drive safely  Moderate effect on MY ability to drive safely  Major effect on MY ability to drive safely  Moderate effect on MY ability to drive safely  Major effect on MY ability to drive safely  Major effect on MY ability to drive safely  Moderate effect on MY ability to drive safely  Missing System  Total  No effect on MY ability to drive safely  Missing System  No effect on MY ability to drive safely  Minimal effect on MY ability to drive safely  Some effect on MY ability to drive safely  Moderate effect on MY ability to drive safely  Total  Moderate effect on MY ability to drive safely  Total  Moderate effect on MY ability to drive safely  Total  Moderate effect on MY ability to drive safely  Total  Moderate effect on MY ability to drive safely  Moderate effect on MY ability to drive safely  Total  Moderate effect on MY ability to drive safely	ability to drive safely		, ,		
Total 696 100.0  Missing System 142  Total 838  No effect on MY ability to drive safely 12 1.7  Minimal effect on MY ability to drive safely 40 5.8  Seme effect on MY ability to drive safely 115 16.5  Moderate effect on MY ability to drive safely 196 28.2  Major effect on MY ability to drive safely 332 47.8  Total 695 100.0  Missing System 143  Total 838  No effect on MY ability to drive safely 20 2.9  Minimal effect on MY ability to drive safely 20 2.9  Minimal effect on MY ability to drive safely 217 31.1  Moderate effect on MY ability to drive safely 253 36.2  Major effect on MY ability to drive safely 130 18.6  Major effect on MY ability to drive safely 130 18.6  Major effect on MY ability to drive safely 130 18.6  Major effect on MY ability to drive safely 130 18.6					
Missing System 142 Total 838  No effect on MY ability to drive safely 12 1.7 Minimal effect on MY ability to drive safely 40 5.8 Some effect on MY ability to drive safely 115 16.5  Moderate effect on MY ability to drive safely 196 28.2  Major effect on MY ability to drive safely 196 28.2  Major effect on MY ability to drive safely 332 47.8  Total 695 100.0  Missing System 143  Total 838  No effect on MY ability to drive safely 20 2.9  Minimal effect on MY ability to drive safely 78 11.2  Some effect on MY ability to drive safely 217 31.1  Moderate effect on MY ability to drive safely 253 36.2  Major effect on MY ability to drive safely 130 18.6  Major effect on MY ability to drive safely 130 18.6  Major effect on MY ability to drive safely 130 18.6  Missing System 140		wessage while driving	, , , , , , , , , , , , , , , , , , , ,		
Sending a Text Message while driving  Searching for a CD in your CD case while driving  Minimal effect on MY ability to drive safely  Searching for a CD in your CD case while driving  Moderate effect on MY ability to drive safely  No effect on MY ability to drive safely  Major effect on MY ability to drive safely  Major effect on MY ability to drive safely  Missing System  Total  No effect on MY ability to drive safely  Minimal effect on MY ability to drive safely  Moderate effect on MY ability to drive safely  Total  Moderate effect on MY ability to drive safely  Total  Moderate effect on MY ability to drive safely  Moderate effect on MY ability to drive safely  Total  Moderate effect on MY ability to drive safely  Total  Moderate effect on MY ability to drive safely					100.0
Sending a Text Message while driving  No effect on MY ability to drive safely Minimal effect on MY ability to drive safely Some effect on MY ability to drive safely Moderate effect on MY ability to drive safely Major effect on MY ability to drive safely Major effect on MY ability to drive safely Major effect on MY ability to drive safely Missing System Total Missing System Total Missing System No effect on MY ability to drive safely Minimal effect on MY ability to drive safely Some effect on MY ability to drive safely Moderate effect on MY ability to drive safely Total Moderate effect on MY ability to drive safely Major effect on MY ability to drive safely Total Moderate effect on MY ability to drive safely Total Moderate effect on MY ability to drive safely Total Moderate effect on MY ability to drive safely Total Moderate effect on MY ability to drive safely Total Moderate effect on MY ability to drive safely Total Moderate effect on MY ability to drive safely					
Sending a Text Message while driving  Minimal effect on MY ability to drive safely Some effect on MY ability to drive safely Moderate effect on MY ability to drive safely Major effect on MY ability to drive safely Major effect on MY ability to drive safely Major effect on MY ability to drive safely Missing System Total Missing System Total No effect on MY ability to drive safely Minimal effect on MY ability to drive safely Some effect on MY ability to drive safely Moderate effect on MY ability to drive safely Total Moderate effect on MY ability to drive safely Major effect on MY ability to drive safely Total Moderate effect on MY ability to drive safely Total Moderate effect on MY ability to drive safely Total Moderate effect on MY ability to drive safely Total Moderate effect on MY ability to drive safely Total Moderate effect on MY ability to drive safely Total Moderate effect on MY ability to drive safely Total Moderate effect on MY ability to drive safely Total Moderate effect on MY ability to drive safely Total Moderate effect on MY ability to drive safely Total Moderate effect on MY ability to drive safely Total Moderate effect on MY ability to drive safely Total Moderate effect on MY ability to drive safely Total Moderate effect on MY ability to drive safely Total Moderate effect on MY ability to drive safely Total Moderate effect on MY ability to drive safely Total Moderate effect on MY ability to drive safely Moderate effect on MY ability to drive safely					1 7
Sending a Text Message while driving  Moderate effect on MY ability to drive safely Moderate effect on MY ability to drive safely Major effect on MY ability to drive safely Major effect on MY ability to drive safely Major effect on MY ability to drive safely  Total Missing System 143  Total 838  No effect on MY ability to drive safely Minimal effect on MY ability to drive safely Some effect on MY ability to drive safely Moderate effect on MY ability to drive safely Moderate effect on MY ability to drive safely Major effect on MY ability to drive safely Major effect on MY ability to drive safely Total Moderate effect on MY ability to drive safely Major effect on MY ability to drive safely Total Major effect on MY ability to drive safely Major effect on MY ability to drive safely Total Major effect on MY ability to drive safely Major effect on MY ability to drive safely Total Moderate effect on MY ability to drive safely Total Major effect on MY ability to drive safely Total Major effect on MY ability to drive safely Total Major effect on MY ability to drive safely Total Major effect on MY ability to drive safely Total Major effect on MY ability to drive safely Total Major effect on MY ability to drive safely Total Major effect on MY ability to drive safely Total Major effect on MY ability to drive safely Total			3		
Sending a Text Message while driving  Moderate effect on MY ability to drive safely Major effect on MY ability to drive safely Total Missing System Missing System Missing System Moderate effect on MY ability to drive safely Total Moderate effect on MY ability to drive safely Minimal effect on MY ability to drive safely Moderate effect on MY ability to drive safely			, ,		
Message while driving  Major effect on MY ability to drive safely Total 695 100.0  Missing System 143 Total 838  No effect on MY ability to drive safely 20 2.9  Minimal effect on MY ability to drive safely 78 11.2  Some effect on MY ability to drive safely 217 31.1  Moderate effect on MY ability to drive safely 253 36.2  Major effect on MY ability to drive safely Total 698 100.0  Missing System 140		Conding a Toyt			
Total 695 100.0  Missing System 143  Total 838  No effect on MY ability to drive safely 20 2.9  Minimal effect on MY ability to drive safely 78 11.2  Some effect on MY ability to drive safely 217 31.1  Moderate effect on MY ability to drive safely 253 36.2  Major effect on MY ability to drive safely 130 18.6  Total 698 100.0  Missing System 140					
Searching for a CD in your CD case while driving  Missing System Total 838  No effect on MY ability to drive safely 20 2.9  Minimal effect on MY ability to drive safely 78 11.2  Some effect on MY ability to drive safely 217 31.1  Moderate effect on MY ability to drive safely 253 36.2  Major effect on MY ability to drive safely 130 18.6  Total 698 100.0  Missing System 140		mossage wille driving	, , , , , ,		
Searching for a CD in your CD case while driving    No effect on MY ability to drive safely   20   2.9     Minimal effect on MY ability to drive safely   78   11.2     Some effect on MY ability to drive safely   217   31.1     Moderate effect on MY ability to drive safely   253   36.2     Major effect on MY ability to drive safely   130   18.6     Total   698   100.0     Missing System   140					100.0
Searching for a CD in your CD case while driving  No effect on MY ability to drive safely 20 2.9  Minimal effect on MY ability to drive safely 78 11.2  Some effect on MY ability to drive safely 217 31.1  Moderate effect on MY ability to drive safely 253 36.2  Major effect on MY ability to drive safely 130 18.6  Total 698 100.0  Missing System 140					
Searching for a CD in your CD case while driving  Minimal effect on MY ability to drive safely 78 11.2  Some effect on MY ability to drive safely 217 31.1  Moderate effect on MY ability to drive safely 253 36.2  Major effect on MY ability to drive safely 130 18.6  Total 698 100.0  Missing System 140					2 9
Searching for a CD in your CD case while driving  Some effect on MY ability to drive safely 217 31.1  Moderate effect on MY ability to drive safely 253 36.2  Major effect on MY ability to drive safely 130 18.6  Total 698 100.0  Missing System 140					
Searching for a CD in your CD case while driving  Moderate effect on MY ability to drive safely 253 36.2  Major effect on MY ability to drive safely 130 18.6  Total 698 100.0  Missing System 140					
Major effect on MY ability to drive safely 130 18.6  Total 698 100.0  Missing System 140			3 3		
Total 698 100.0  Missing System 140					
Missing System 140		driving	3		
					100.0
			Total	838	

	1			
		No effect on MY ability to drive safely	40	5.7
		Minimal effect on MY ability to drive safely	163	23.4
		Some effect on MY ability to drive safely	265	38.0
	Eating while Driving	Moderate effect on MY ability to drive safely	167	24.0
	Latting write Driving	Major effect on MY ability to drive safely	62	8.9
Please indicate the		Total	697	100.0
degree to which you		Missing System	141	
feel the following behaviors have an		Total	838	
adverse impact on		No effect on MY ability to drive safely	10	1.4
OTHER DRIVERS		Minimal effect on MY ability to drive safely	59	8.5
ability to drive safely		Some effect on MY ability to drive safely	174	25.1
	D''' ' D I W II	Moderate effect on MY ability to drive safely	235	33.9
	Driving in Bad Weather	Major effect on MY ability to drive safely	215	31.0
		Total	693	100.0
		Missing System	145	
		Total	838	
				Valid
		Response	Frequency	
		Strongly Disagree	3	.4
1		Disagree Disagree	15	2.1
I can safely maintain		Neither agree/disagree	62	8.8
control of the vehicle		Agree	386	55.0
under different road		Strongly Agree	236	33.6
conditions		Total	702	100.0
	Missing System		136	100.0
		Total	838	
		rotar	000	Valid
		Response	Frequency	%
		Strongly Disagree	4	.6
		Disagree	35	5.0
I am able to ignore		Neither agree/disagree	115	16.4
passenger		Agree	397	56.6
distractions while		Strongly Agree	150	21.4
driving		Total	701	100.0
		Missing System	137	
		Total	838	
				Valid
		Response	Frequency	%
		Strongly Disagree	2	.3
1		Disagree	11	1.6
		Neither agree/disagree	30	4.5
I can safely drive at		Agree	305	45.3
different times of the day		Strongly Agree	326	48.4
uay		Total	674	100.0
		Missing System	164	
1		Total	838	
				Valid
		Response	Frequency	%
I can drive without distraction or		Strongly Disagree	11	1.6
		Disagree	85	12.6
		Neither agree/disagree	150	22.2
		Agree	322	47.7
impairment from		Strongly Agree	107	15.9
stress or fatigue		Total	675	100.0
		Missing System	163	
1		Total	838	

	Response	Frequency	Valid %
	Strongly Disagree	2	.3
	Disagree	15	2.2
I alaba a sala assata	Neither agree/disagree	58	8.6
I drive with adequate safety margins in	Agree	395	58.9
traffic	Strongly Agree	201	30.0
	Total	671	100.0
	Missing System	167	
	Total	838	
	Response	Frequency	Valid %
	Strongly Disagree	2	.3
	Disagree	6	.9
	Neither agree/disagree	44	6.5
I can identify potential	Agree	395	58.8
hazards in traffic situations	Strongly Agree	225	33.5
Situations	Total	672	100.0
	Missing System	166	
	Total	838	
	_		Valid
	Response Strangly Discourse	Frequency	<b>%</b>
	Strongly Disagree	1 17	.1 2.5
	Disagree Neither agree/disagree	125	18.6
I am able to predict		345	51.3
immediate hazards	Agree Strongly Agree	184	27.4
while driving	Total	672	100.0
	Missing System	166	100.0
	Total	838	
	10101	000	Valid
	Response	Frequency	%
	Strongly Disagree	4	.6
	Disagree	10	1.5
I am comfortable	Neither agree/disagree	17	2.5
driving at highway	Agree	203	30.2
speeds (70 mph)	Strongly Agree	439	65.2
	Total	673	100.0
	Missing System	165	
	Total	838	
	Response	Frequency	Valid %
	Strongly Disagree	2	.3
	Disagree	6	.9
Loop avoid shatast-	Neither agree/disagree	37	5.5
I can avoid obstacles and potential road	Agree	354	52.6
hazards if necessary	Strongly Agree	274	40.7
	Total	673	100.0
	Missing System	165	
	Total	838	

	Response	Frequency	Valid %
	Strongly Disagree	4	.6
	Disagree	19	2.8
	Neither agree/disagree	147	21.8
I can maintain control of the vehicle in an	Agree	327	48.6
emergency situation	Strongly Agree	176	26.2
l and general endancer	Total	673	100.0
	Missing System	165	
	Total	838	
	Response	Frequency	Valid %
	Strongly Disagree	27	4.0
	Disagree	114	17.0
	Neither agree/disagree	144	21.4
I would like to explore strange places	Agree	213	31.7
	Strongly Agree	174	25.9
	Total	672	100.0
	Missing System	166	
	Total	838	
			Valid
	Response	Frequency	%
	Strongly Disagree	131	19.6
	Disagree	216	32.2
	Neither agree/disagree	171	25.5
I like to do frightening	Agree	98	14.6
things	Strongly Agree	54	8.1
	Total	670	100.0
	Missing System	168	
	Total	838	Valid
	Response	Frequency	%
	Strongly Disagree	180	26.8
	Disagree	193	28.8
	Neither agree/disagree	133	19.8
I like wild parties	Agree	97	14.5
riike wiid parties	Strongly Agree	68	10.1
	Total	671	100.0
	Missing System	167	
	Total	838	
	Response	Frequency	Valid %
	Strongly Disagree	47	7.0
	Disagree	131	19.4
I get restless when I	Neither agree/disagree	169	25.1
spend too much time	Agree	222	32.9
at home	Strongly Agree	105	15.6
	Total	674	100.0
	Missing System	164	
	Total	838	

		_	Valid
	Response Strongly Disagree		10.0
-	Disagree		19.6
<u> </u>	Neither agree/disagree		17.7
I would like to take off	Agree		28.7
on a trip with no pre-	Strongly Agree		24.0
planned routes	Total	672	100.0
	Missing System	166	
	Total	838	
	Response	Frequency	Valid %
	Strongly Disagree		17.0
	Disagree		18.0
	Neither agree/disagree		15.3
I would like to try	Agree	gree 132 gree 119 gree 193 gree 161 fotal 672 gree 166 fotal 838  Frequency gree 121 gree 103 gree 171 gree 163 fotal 672 gree 163 fotal 672 gree 164 gree 125 gree 165 fotal 838  Frequency gree 78 gree 187 gree 121 gree 154 gree 211 gree 124 gree 73 fotal 673 gree 154 gree 29 gree 275 gree 275 gree 160 gree 57 fotal 675 gree 163 fotal 838  Frequency gree 54 gree 29 gree 275 gree 57 fotal 675 gree 160 gree 57 fotal 675 gree 163 fotal 838  Frequency gree 57 fotal 675 gree 160 gree 57 fotal 675 gree 163 fotal 838  Frequency gree 57 fotal 675 gree 160 gree 57	25.4
parachute jumping	Strongly Agree	163	24.3
	Total	672	100.0
	Missing System	166	
	Total	838	
	Response	Frequency	Valid %
	Strongly Disagree		11.6
	Disagree		27.8
I like new and exciting	Neither agree/disagree		31.4
experiences, even if I	Agree	124	18.4
have to break the	Strongly Agree	73	10.8
rules	Total	673	100.0
	Missing System	165	
	Total	838	
	Response	Frequency	Valid %
	Strongly Disagree		8.0
	Disagree	29	19.1
	Neither agree/disagree	275	40.7
I prefer friends who are excitingly	Agree	160	23.7
unpredictable	Strongly Agree		8.4
	Total		100.0
<u> </u>	Missing System		
	Total	838	V 11.1
	Response	Frequency	Valid %
	Yes	281	41.1
Have you been involved in an			58.9
accident while driving	Total		100.0
(not as a passenger)?	Missing System	154	
. ,	Total	838	

	Response	Frequency	Valid %
	0	386	58.0
	1	182	27.4
	2	76	11.4
	3	17	2.6
How many accidents	4	1	.2
have you been involved in as the driver?	5	1	.2
	7	1	.2
	8	1	.2
	Total	665	100.0
	Missing System	173	
	Total	838	